## The Florida Legislature

## Fiscal Analysis in Brief



General Appropriations Act Chapter 2005-70, Laws of Florida Adjusted for Vetoes and Supplementals

#### **FISCAL ANALYSIS IN BRIEF**

For Fiscal Year 2005-2006

The Fiscal Analysis in Brief is an annual report prepared by the Florida Legislature to summarize fiscal and budgetary information affecting the 2005-2006 fiscal year.

The document contains graphical depictions and detailed listings of appropriations, fund sources, nonrecurring issues, vetoed items, financial outlooks, and legislation affecting revenues. It also includes the Truth in Bonding Statement used to support the General Appropriations Act.

Various sources were used to prepare this document. Among the most important were data from the Legislative Appropriations System / Planning and Budgeting Subsystem (LAS/PBS), multiple consensus estimating conferences, the General Appropriations Act and other fiscal-related legislation, the Governor's Veto Message and explanatory information used during the appropriations process.

Published August 2005

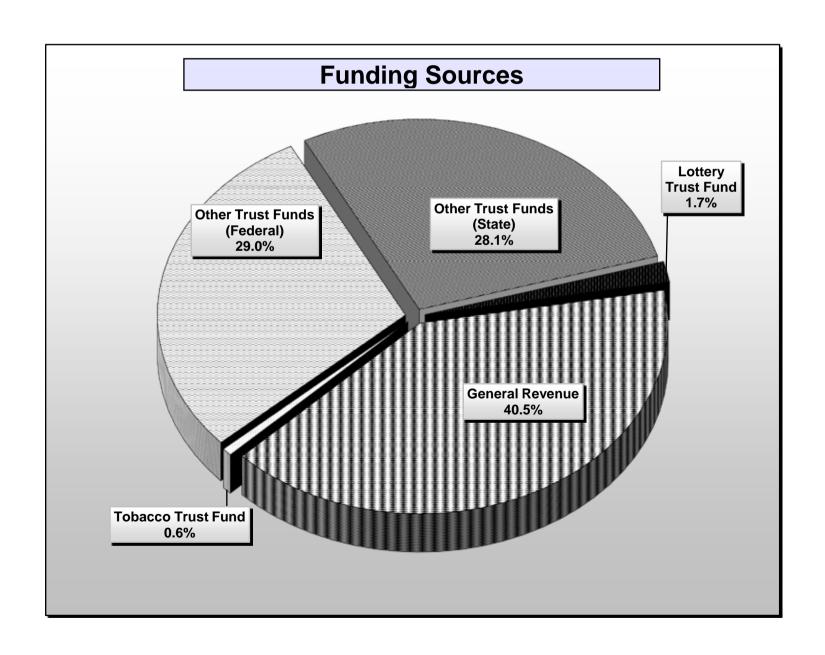
#### **TABLE OF CONTENTS**

Chapter 2005-70 Laws of Florida (SB 2600) and all Supplemental Appropriations For Fiscal Year 2005-2006

Overview and Summaries	
Chart 1 - Appropriations by Fund Source	1
Chart 2 - Appropriations by Program Area (Sections of the Appropriations Bill)	2
Chart 3 - Appropriations by Expenditure Type	3
Chart 4 and Chart 5 - Appropriations History: Combined Total, Percent and Appropriation Levels	4
Chart 6 - Total Appropriations Funding Source Mix by Program Area	5
Chart 7 - General Revenue Appropriations by Program Area	6
Chart 8 - Summary of Appropriations	7
FY 2005-2006 Appropriations by Detail Trust Fund	8
Nonrecurring Appropriations for FY 2005-2006	12
Vetoed Appropriations FY 2005-2006	24
Revenue Sources and Financial Outlooks Chart 9 - Projected Recurring General Revenue Sources, FY 2005-06	30
General Revenue & Working Capital Funds, Consensus Revenue Estimating Conference Retrospect, FY 2002-2003 and 2003-2004	31
General Revenue & Working Capital Funds Financial Outlook Statement FY 2004-2005 and 2005-2006	32
Florida Tobacco Settlement Trust Fund - Retrospect - FY 2002-2003 and 2003-2004	34
Florida Tobacco Settlement Trust Fund Financial Outlook Statement FY 2004-2005 and 2005-2006	35
Educational Enhancement (Lottery) Trust Fund Consensus Revenue Estimating  Conference Retrospect - FY 2002-2003 and 2003-2004	36
Educational Enhancement (Lottery) Trust Fund Financial Outlook Statement FY 2004-2005 and 2005-2006	37
Principal State School Trust Fund Consensus Revenue Estimating  Conference Retrospect - FY 2002-2003 and 2003-2004	38
Principal State School Trust Fund Financial Outlook Statement FY 2004-2005 and 2005-2006	39
Other Related Information Impact of Legislation Affecting Revenues For The 2005 Legislative Session	40
Measures Affecting Revenue and Tax Administration -  2005 Regular Session	
Truth in Bonding Statement FY 2005-2006	

Chart 1
Chapter 2005-70, Laws of Florida (SB 2600)
Appropriations For Fiscal Year 2005-06
Adjusted for Vetoes & Supplementals
Total - \$65,424.9

Funding Source	Dollars	Percent
General Revenue	26,472.6	40.5%
Tobacco Trust Fund	423.2	0.6%
Other Trust Funds (Federal)	18,986.9	29.0%
Other Trust Funds (State)	18,404.0	28.1%
Lottery Trust Fund	1,138.2	1.7%
Total	65,424.9	100%



# Chart 2 Chapter 2005-70, Laws of Florida (SB 2600) Appropriations For Fiscal Year 2005-06 Adjusted for Vetoes & Supplementals Total - \$65,424.9

Program Area (Section of General Appropriations Act)	Dollars	Percent
Education	20,093.7	30.7%
Health/Human Services	22,487.2	34.4%
Judicial/Courts	416.9	0.6%
Public Safety/Corrections	3,841.5	5.9%
Natural Resources/Transportation/		
Economic Development	13,601.2	20.8%
General Government	4,984.4	7.6%
Total All Funds	65,424.9	100.0%

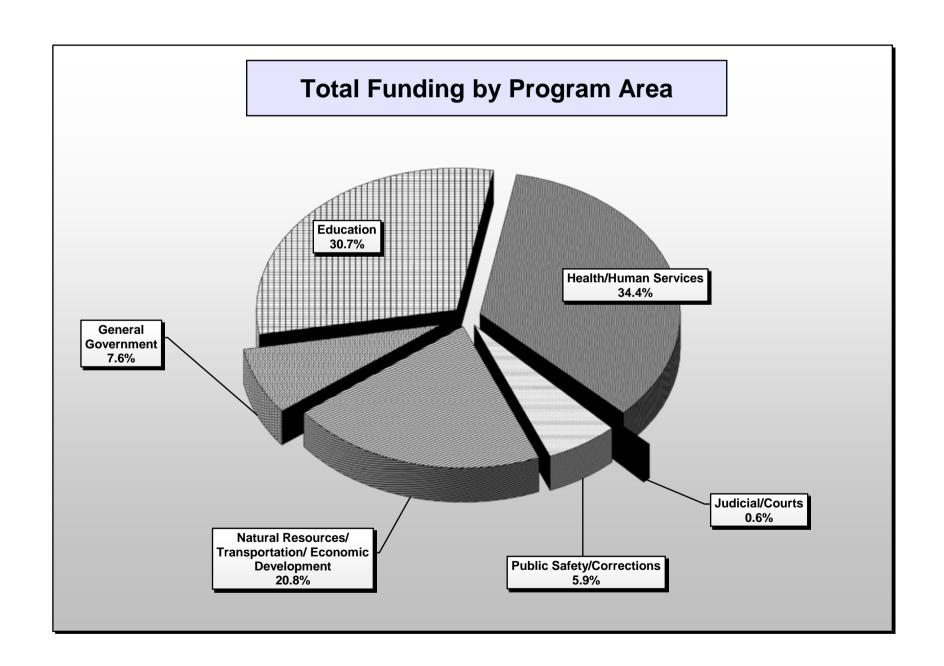
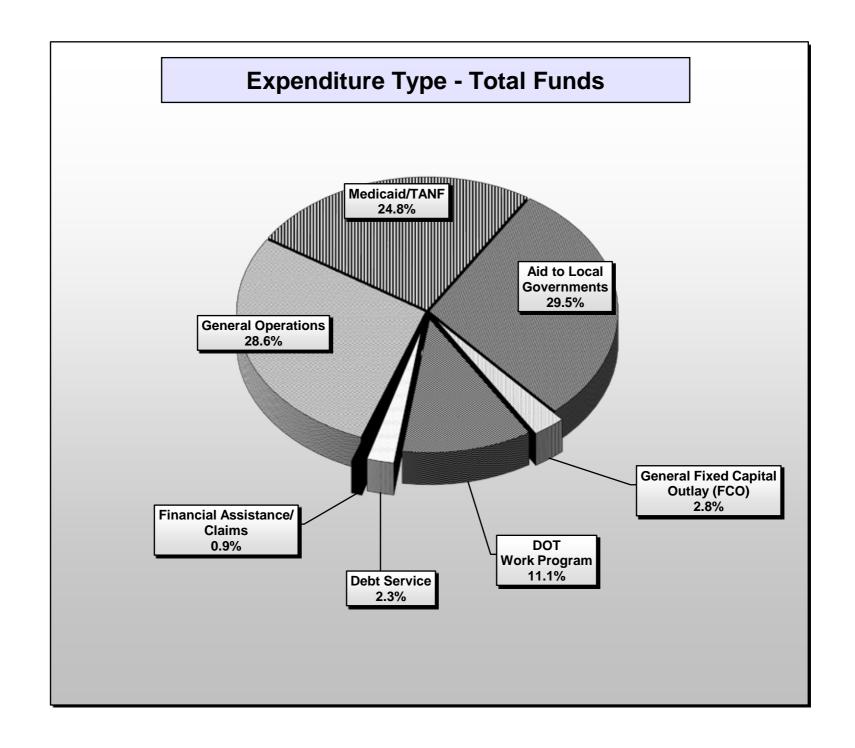
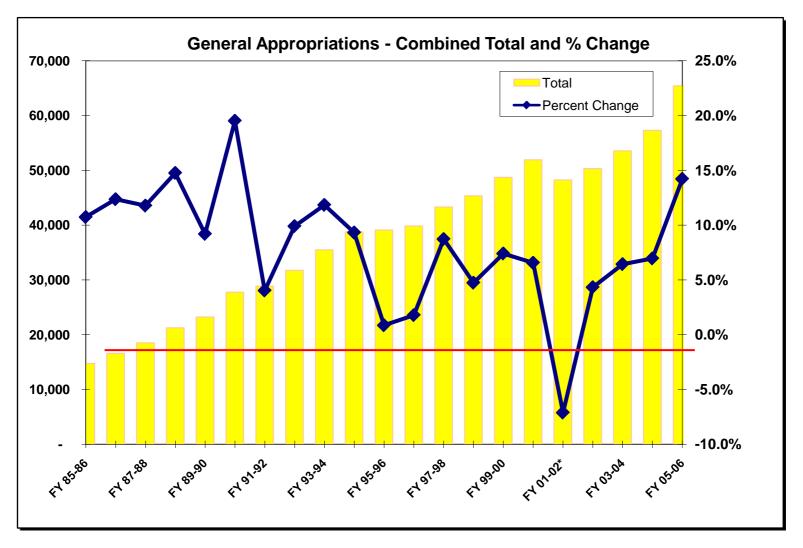


Chart 3
Chapter 2005-70, Laws of Florida (SB 2600)
Appropriations For Fiscal Year 2005-06
Adjusted for Vetoes & Supplementals
Total - \$65,424.9

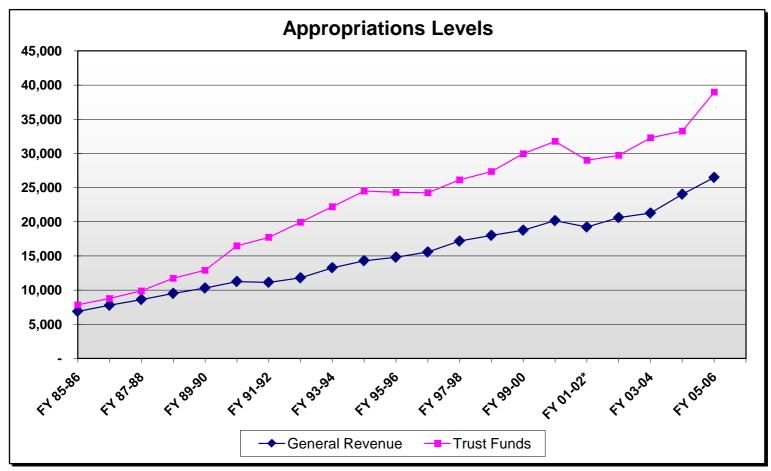
Expenditure Type	Dollars	Percent
General Operations	18,684.0	28.6%
Medicaid/TANF	16,233.9	24.8%
Aid to Local Governments	19,296.0	29.5%
General Fixed Capital Outlay (FCO)	1,807.5	2.8%
DOT Work Program	7,281.3	11.1%
Debt Service	1,511.0	2.3%
Financial Assistance/Claims	611.2	0.9%
Total	65,424.9	100.0%



#### Chapter 2005-70, Laws of Florida (SB 2600) Appropriations For Fiscal Year 2005-06 Adjusted for Vetoes & Supplementals



**Chart 5** 

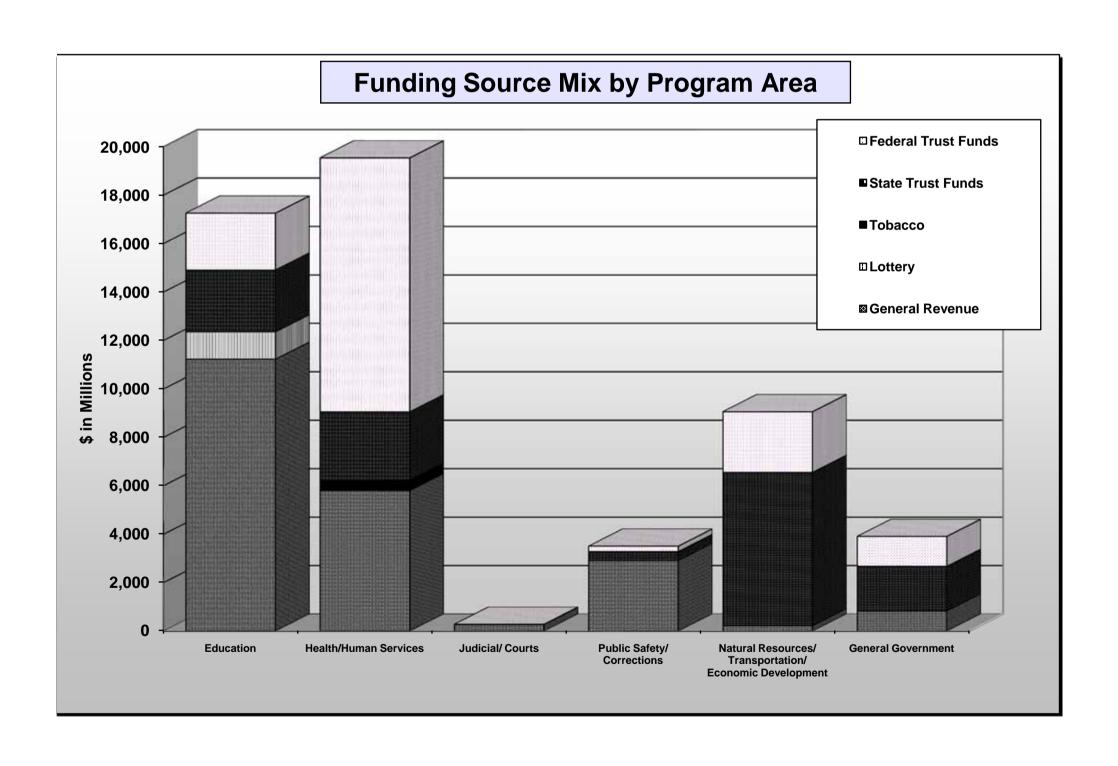


<sup>\*</sup>Adjusted for December Special Session

# Chart 6 Chapter 2005-70, Laws of Florida (SB 2600) Appropriations For Fiscal Year 2005-06 Adjusted for Vetoes & Supplementals Total - \$65,424.9

(Dollars in Millions)

Program Area (Bill Section)	General Revenue	Lottery	Tobacco	State Trust Funds	Federal Trust Funds	All Funds
Education	13,379.8	1,138.2		3,022.6	2,553.1	20,093.7
Health/ Human Services	6,989.8		423.2	3,430.1	11,644.1	22,487.2
Judicial/ Courts	398.3			17.8	0.9	416.9
Public Safety/ Corrections	3,220.9			401.5	219.1	3,841.5
Natural Resources/ Transportation/						
Economic Development	1,082.8			9,179.2	3,339.2	13,601.2
General Government	1,401.0			2,352.9	1,230.5	4,984.4
Total by Fund	26,472.6	1,138.2	423.2	18,404.0	18,986.9	65,424.9



Fiscal Analysis in Brief 1 FY 2005-2006

## Chart 7 Chapter 2005-70, Laws of Florida (SB 2600) Appropriations For Fiscal Year 2005-06 Adjusted for Vetoes & Supplementals

**General Revenue by Program Area: Total - \$26,472.6** 

Program Area (Section of General Appropriations Act)	Dollars	Percent
Education	13,379.8	50.5%
Health/Human Services	6,989.8	26.4%
Judicial/Courts	398.3	1.5%
Public Safety/Corrections	3,220.9	12.2%
Natural Resources/Transportation/		
Economic Development	1,082.8	4.1%
General Government	1,401.0	5.3%
Total	26,472.6	100.0%

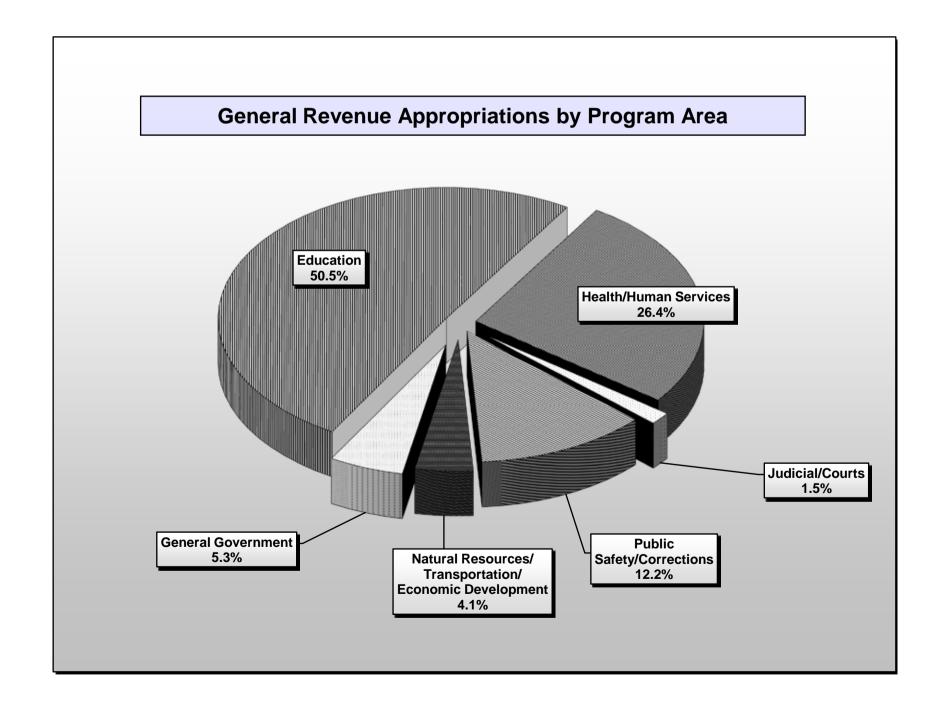


Chart 8
Summary of Appropriations
Chapter 2005-70, Laws of Florida (SB 2600)
and other Legislative Actions

LEGIOLATION BUILDING	FUNDING SOURCE					
LEGISLATION - Bill Number (Laws of Florida Number)	GENERAL REVENUE	LOTTERY	PECO	ТОВАССО	OTHER TRUST FUNDS	ALL FUNDS
I. Conference Report on SB 2600 -the 2005-06						
General Appropriations Act (Ch. 2005-70, L.O.F.)						
Sections 1-7	25,750.1	1,139.0	1,600.9	427.7	34,158.4	63,076.1
Less Vetoed Items*	(69.4)	(0.8)		(4.5)	(104.9)	(179.6)
Less Failed Contingencies*	(18.8)				(10.7)	(29.4)
Net 2005-06 Appropriations in the General						
Appropriations Act	25,662.0	1,138.2	1,600.9	423.2	34,042.9	62,867.1
II. 2005-2006 Special Appropriations Acts and						
Claims Bills	040.7		440.4		4 000 7	0.557.0
Special Appropriations Acts and Claims Bills (Net of Vetoes)*	810.7		113.4		1,633.7	2,557.8
SUBTOTAL	26,472.6	1,138	1,714.3	423.2	35,676.6	65,424.9
III. Other 2005-2006 Appropriations and Transfers	26,472.6					
Transfer to the Budget Stabilization Fund	92.0					92.0
Transfer to the Baaget Stabilization Fana	52.0					-
IV. Supplemental 2004-2005 Appropriations	132.4					132.4
Total Effective Appropriations	26,697.0	1,138.2	1,714.3	423.2	35,676.6	65,649.3

<sup>\*</sup> Amounts listed may include double budget authority not included in the General Revenue Financial Outlook Statement on Pages 32 and 33 of this Fiscal Analysis in Brief.

Fiscal Analysis in Brief FY 2005-2006

AMMINISTRATIVE TRUST FUND  2021 426,5679 277,278,5099 2024,25,076 AG EMERGENCY ERAD TF AG LAW ENFORCEMENT TF 2025 23,035 AIR POLLUTION CONTROL TF 2035 24,709,085 1,858,250 23,035 AIR POLLUTION CONTROL TF 2025 27,090,085 1,858,250 23,035 AIR COHOLURGABUMEN HULT F 2027 47,909,085 1,858,250 28,367,335 AIR COHOLURGABUMEN HULT F 2027 37,468,207 ANTI-FRAUD TRUST FUND 2038 338,280 338,2	Adjusted 101 Vetes		STATE	<b>FEDERAL</b>	TOTAL
ADMINISTRATIVE TRUST FUND  2021 425,146,567 277,278,509 702,425,076  AG EMERGENCY FEAD TF  2360 11,317,771  AG LAW ENFORCEMENT TF  2025 23,035 23,035  AIR POLILUTION CONTROL TF  2025 24,709,085 1,858,250 26,587,335  AIR COLLUTION CONTROL TF  2027 129,451,970 129,451,970  ALCOHOLOLOR GABUMEN HILH TF  2027 129,451,970 129,451,970  ALCOHOLOLOR GABUMEN HILH TF  2028 37,468,207 29,451,970 139,451,970  ALCOHOLOLOR DEV, TOBACCO TF  2029 37,468,207 29,451,970 139,451,970  ALCOHOLOLOR TRUST FUND  2038 338,280 338,280  338,280  ARCHITECTS INCIDENTAL TF  2039 1,856,658 1,856,858 1	FUND NAME	FUND#			
AG LAW ENFORCEMENT TF  2025  AIR POLLUTION CONTROL TF  2027  ALCOHOLDRUGABUMEN HLH TF  2023  ACHITECTS INCIDENTAL TF  2023  ARCHITECTS INCIDENTAL TF  2033  ARCHITECTS INCIDENTAL TF  2030  BIRANA S SPINAL CORD INJTF  2390  BIRANA S SPINAL CORD INJTF  2390  BIRANA S PINAL CORD INJTF  2390  BIRANA S PINAL CORD INJTF  2390  BIRANA S SPINAL CORD INJTF  2390  ARCHITECTS INCIDENTAL TF  2066  2.699.878  2.599.878  2.599.878  2.599.878  CAP IMPROVEMENTS FEE TF  2071  CAP IMPROVEMENTS FEE TF  2071  130,734.584  130,	ADMINISTRATIVE TRUST FUND	2021			702,425,076
AG LAW ENFORCEMENT IF  2025  22,035  23,035  24,090,085  1,658,250  24,090,085  1,658,250  23,087,335  ALCOHOLIDRUGABUMEN HILH TF  2027  ALCOHOLIDRUGABUMEN HILH TF  2027  ALCOHOLIDRUGABUMEN HILH TF  2027  ALCOHOLIDRUGABUMEN HILH TF  2023  37,468,207  37,468,	AG EMERGENCY ERAD TF	2360	11,317,771		11,317,771
ALCOHOLIGRUGABUMEN HLH TF  2027  ALCOHOLIG BEV.TOBACCO TF  2022  37,468,207  37,468,207  37,468,207  37,468,207  37,468,207  37,468,207  37,468,207  37,468,207  37,468,207  37,468,207  37,468,207  37,468,207  37,468,207  37,468,207  38,260  38,26	AG LAW ENFORCEMENT TF	2025	23,035		23,035
ALCOHOLORUGABUMEN HLH TF	AIR POLLUTION CONTROL TF	2035	24,709,085	1,658,250	26,367,335
ALCOHOLIC BEVTOBACCO TF  2022 37.488.207 37.	ALCOHOL/DRUGABU/MEN HLH TF	2027	,	129,451,970	
ANTI-FRAUD TRUST FUND 2038 338,280 34,000,000 10,00,000 22,664,668 32,672,200 24,687	ALCOHOLIC,BEV,TOBACCO TF	2022	37,468,207		
ARCHITECTS INCIDENTAL TF  2033  1,866,658  1,186,657  1,180,000  1,200,000  1		2038			
BIOMEDICAL RESEARCH TF  2245 10,100,000 10,754,066 22,564,466 BRRAIN & SPINAL CORD INJ/TF  2390 11,810,400 10,754,066 22,564,466 BRREAU OF AIRCRAFT TF  2066 2,857,200 2,257,200 CAMP BLANDING MANAGEMNT TF  2068 2,599,879 2,599,879 2,599,	ARCHITECTS INCIDENTAL TF	2033			
BRAINA SPINAL CORD INJ/TF         2390         11,810.400         10,754.066         22,654.268           BUREAU OF AIRCRAFT TF         2066         2,857.200         2,857.200         2,857.200           CAMP BLANDING MANAGEMNT TF         2069         2,599.878         2,599.878         2,599.878           CAP IMPROVEMENTS FEE TF         2071         130,734,584         130,734,584         130,734,584           CABUALTY RISK MGMT INS TF         2078         16,893.607         16,893.607         16,893.607           CERTIFICATION PROGRAM TF         2092         450,000         450,000           CHILD CARE/DEV BLK GRNT TF         2098         379,501,798         379,501,798         379,501,798         379,501,798         379,501,798         379,501,798         274,666,799         24,666,799         24,666,799         24,666,799         24,666,799         24,666,799         24,666,799         24,666,799         20,000         450,000         450,000         450,000         450,000         450,000         450,000         450,000         451,662,786         261,112,400         451,446,433         11,944,031         11,944,031         11,944,031         11,944,031         11,944,031         11,944,031         11,944,031         11,944,031         11,944,031         11,944,031         11,944,031 <td< td=""><td></td><td>2245</td><td></td><td></td><td>10,100,000</td></td<>		2245			10,100,000
BUREAU OF AIRCRAFT TF         2066         2,857,200         2,257,200           CAMP BLANDING MANAGEMNT FF         2069         2,599,878         2,599,879         2,599,878         2,599,878         2,599,879         2,599,879         2,599,879         2,599,879         3,79,501,798         379,501,798         379,501,798         379,501,798         379,501,798         379,501,798         379,501,798         379,501,799         <				10,754,066	
CAMP BLANDING MANAGEMNT TF  CAP IMPROVEMENTS FEE TF  CAP IMPROVEMENTS FEE TF  2078 16,893,607 13,693,694 2,599,878 2,599,879 2,599,500,000 2,500,0				, ,	
CAP IMPROVEMENTS FEE TF  CASUALTY RISK MGMT INSTF  2078  16,893,607  17,803,000  18,900,000  18,900,000  18,900,000  18,900,000  19,900,00					
CASUALTY RISK MGMT INS TF  CERTIFICATION PROGRAM TF  2092  450,000					
CERTIFICATION PROGRAM TF         2092         450,000         450,000           CHILD CARE/DEV BLK GRNT TF         2098         379,501,778         379,501,798         379,502,798         379,502,798         <					
CHILD CARE/DEV BLK GRNT TF  CHILD SUPPORT INCENTIVE TF  CHILD SUPPORT INCENTIVE TF  2075  24,966,799  24,966,799  24,966,799  24,966,799  24,966,799  24,966,799  24,966,799  24,966,799  24,966,799  24,966,799  24,966,799  24,966,799  24,966,799  26,907,615  20,907,615  20,907,615  20,907,615  20,907,615  20,907,615  20,907,615  20,907,615  20,907,615  CHILD WELFARE TRAINING TF  2083  4,000,000  4,000,000  CHILD/ADOL SUBSTANCE AB TF  2090  65,352,607  5,175,000  75,276,700  CITRUS ADVERTISING TF  2093  16,527,268  16,527,268  16,527,268  CIVIL RICO TRUST FUND  2095  452,275  452,275  452,275  COMMUN SYCS BLOCK GRANT TF  2018  18,858,887  18,858,88					
CHILD SUPPORT INCENTIVE TF  CHILD SUPPORT TRUST FUND  2084  20,907,615  20,908  11,944,031  11,94,04  11,95,04  11,95,04  11,95,04  11,95,04  11,95,04  11,95,04			, , , , , ,	379.501.798	•
CHILD SUPPORT TRUST FUND         2084         20,907,615         20,907,615           CHILD WELFARE TRAINING TF         2083         4,000,000         4,000,000           CHILD WELFARE TRAINING TF         2088         1,1944,031         11,1944,031           CHILD/ADOL SUBSTANCE AB TF         2090         65,352,607         5,175,000         70,527,607           CITRUS ADVERTISING TF         2090         65,352,607         5,175,000         70,527,607           CITRUS INSPECTION TF         2093         16,527,268         16,527,268           COVIVIL RICO TRUST FUND         2095         452,275         452,275           COASTAL PROTECTION TF         2099         8,157,300         8,157,300           COMMUNI SVCS BLOCK GRANT TF         2118         18,859,887         18,859,887           COMMUNI SVCS BLOCK GRANT TF         2118         136,713,420         136,713,420           CONS/REC LANDS PROGRAM TF         2931         37,525,289         37,525,289         37,525,289         37,525,289         37,525,289         37,525,289         37,525,289         37,525,289         37,525,289         37,525,289         37,525,289         37,525,289         37,525,289         37,525,289         37,525,289         37,525,289         37,525,289         37,525,289         37,525,289			24.966.799	0.0,00.,.00	
CHILD WELFARE TRAINING TF         2083         4,000,000         4,000,000           CHILD/ADOL SUBSTANCE AB TF         2088         11,944,031         11,944,031           CITRUS ADVERTISING TF         2090         65,322,607         5,175,000         70,527,607           CITRUS INSPECTION TF         2093         16,527,268         16,527,268         16,527,268           CIVIL RICO TRUST FUND         2095         452,275         452,275         452,275           COASTAL PROTECTION TF         2099         8,157,300         8,157,300         8,157,300           COMMUN SVCS BLOCK GRANT TF         2118         18,858,887         18,858,887           COMMUNICATIONS WKG CAP TF         2105         136,713,420         136,713,420           CONS/REC LANDS PROGRAM TF         2931         37,525,289         37,525,289           CONS/REC LANDS PROGRAM TF         2131         90,238,356         90,238,356           CONTRACTS AND GRANTS TF         2133         875,000         85,056,594         85,931,594           CONDERENT TF         2039         30,546,735         30,546,735         30,546,735           CORRECTION WORK PROGRAM TF         2151         26,679,610         26,679,610         26,679,610           COURT CSE COLL SYS TF         2151					
CHILD/ADOL SUBSTANCE AB TF  2088 11,944,031 11,944,031 CITRUS ADVERTISING TF  2090 65,352,607 5,175,000 70,527,607 CITRUS INSPECTION TF  2093 16,527,288 16,527,288 CIVIL RICO TRUST FUND 2095 452,275 452,275 COASTAL PROTECTION TF 2099 8,157,300 8,157,300 COMMUNIS SYCS BLOCK GRANT TF 2118 18,858,887 COMMUNIS SYCS BLOCK GRANT TF 2118 18,858,887 COMMUNICATIONS WKG CAP TF 2105 136,713,420 136,713,420 CONS/REC LANDS PROGRAM TF 2931 37,525,289 37,525,289 CONSERVATION/REC LANDS TF 2131 90,238,356 CONTRACTS AND GRANTS TF 2133 90,238,356 COOP AGREEMENT TF 2039 30,546,735 CORRECTION WORK PROGRAM TF 2151 26,679,610 26,679,610 COUNTY HEALTH DEPT TF 2141 549,639,091 143,266,136 692,905,227 COURT EDUCATION TRUST FUND 2146 2,758,244 COURT/CSE COLL SYS TF 2115 1,810,022 1,810,022 CRIM JUST STAND & TRAIN TF 2148 20,603,677 20,603,677 20,603,677 CRIME STOPPERS TF 2102 1,548,933 4,548,933 CRIMES COMPENSATION TF 2149 27,458,886 29,766,013 57,224,899 CSE APP FEE & PROG REV TF 2163 12,096,115 DIV UNIV FAC CONST ADM TF 2168 60,015,735 DONATIONS TRUST FUND 2168 60,015,735 DONATIONS TRUST FUND 2168 60,015,735 1,2969,999 72,985,374 DONATIONS TRUST FUND 2168 60,015,735 1,2969,999 72,985,374 DONATIONS TRUST FUND 2168 60,015,755 2222 4,824,324 4,824,324 DONATIONS TRUST FUND 2168 60,015,755 2175 4,250,000 DRINKING WATER REV LOAN TF 2177 5,982,600 DONATIONS TRUST FUND 2168 60,015,755 2175 4,250,000 DRINKING WATER REV LOAN TF 2177 5,982,600 DNATIONS TRUST FUND 2189,040 DRINKING WATER REV LOAN TF 2177 5,982,500 DNATIONS TRUST FUND 2189,040 DNATIONS TRUST FUND 2168 60,015,755 2175 4,250,000 3,000,000 DRINKING WATER REV LOAN TF 2177 5,982,500 5					
CITRUS ADVERTISING TF         2090         65,352,607         5,175,000         70,527,607           CITRUS INSPECTION TF         2093         16,527,268         16,527,268           CIVIL RICO TRUST FUND         2095         452,275         452,275           COASTAL PROTECTION TF         2099         8,157,300         8,157,300           COMMUNI SVCS BLOCK GRANT TF         2118         18,858,887         18,858,887           COMMUNICATIONS WKG CAP TF         2105         136,713,420         137,724					
CITRUS INSPECTION TF         2093         16,527,268         16,527,268           CIVIL RICO TRUST FUND         2095         452,275         452,275           COASTAL PROTECTION TF         2099         8,157,300         8,157,300           COMMUN SVCS BLOCK GRANT TF         2118         18,858,887         18,858,887           COMMUNICATIONS WKG CAP TF         2105         136,713,420         136,713,420           CONS/REC LANDS PROGRAM TF         2931         37,525,289         37,525,288           CONSERVATION/REC LANDS TF         2131         90,238,356         90,238,356           CONSERVATION/REC LANDS TF         2133         875,000         85,056,594         85,931,594           CONTRACTS AND GRANTS TF         2133         875,000         85,056,594         85,931,594           COPA AGREEMENT TF         2039         30,546,735         30,546,735         30,546,735           COPA FOREEMENT TF         2141         549,639,991         143,266,136         692,905,227           COURT EDUCATION TRUST FUND         2146         2,758,244         2,758,244           COURT/CSE COLL SYS TF         2115         1,810,022         1,810,022           CRIM JUST STAND & TRAIN TF         2148         20,603,677         20,603,677				5.175.000	
CIVIL RICO TRUST FUND         2095         452,275         452,275           COASTAL PROTECTION TF         2099         8,157,300         8,157,300           COMMUNI SVCS BLOCK GRANT TF         2118         18,858,887         18,858,887           COMMUNICATIONS WKG CAP TF         2105         136,713,420         136,713,420           CONS/REC LANDS PROGRAM TF         2931         37,525,289         37,525,289           CONS/REC LANDS PROGRAM TF         2131         90,238,356         90,238,356           CONTRACTS AND GRANTS TF         2131         90,238,356         90,238,356           CONPAGREEMENT TF         2039         30,546,735         30,546,735           CORRECTION WORK PROGRAM TF         2151         26,679,610         26,679,610           COUNTY HEALTH DEPT TF         2141         549,639,091         143,266,136         692,905,227           COURT CSE COLL SYS TF         2115         1,810,022         1,810,022         1,810,022           CRIM JUST STAND & TRAIN TF         2148         20,603,677         20,603,677         20,603,677           CRIM JUST STAND & TRAIN TF         2148         20,603,677         20,603,677         20,603,677           CRIM JUST STAND & TRAIN TF         2149         27,458,886         29,766,013         <				3, 11 3,000	
COASTAL PROTECTION TF         2099         8,157,300         8,157,300           COMMUN SVCS BLOCK GRANT TF         2118         18,858,887         18,858,887           COMMUNICATIONS WKG CAP TF         2105         136,713,420         136,713,420           CONS/REC LANDS PROGRAM TF         2931         37,525,289         37,525,289           CONSERVATION/REC LANDS TF         2131         90,238,356         90,238,356           CONTRACTS AND GRANTS TF         2133         875,000         85,056,594         85,931,594           COOP AGREEMENT TF         2039         30,546,735         30,546,735         30,546,735           CORRECTION WORK PROGRAM TF         2151         26,679,610         26,679,610         26,679,610           COUNTY HEALTH DEPT TF         2141         549,639,091         143,266,136         692,905,227           COURT EDUCATION TRUST FUND         2146         2,758,244         2,758,244           COURT EDUCATION TRUST FUND         2148         20,603,677         20,603,677           CRIM JUST STAND & TRAIN TF         2115         1,810,022         1,810,022           CRIM JUST STAND & TRAIN TF         2148         20,603,677         20,603,677           CRIME STOPPERS TF         2104         1,750,204         1,560,002 <td></td> <td></td> <td></td> <td></td> <td></td>					
COMMUN SVCS BLOCK GRANT TF         2118         18,858,887         18,858,887           COMMUNICATIONS WKG CAP TF         2105         136,713,420         136,713,420           CONS/REC LANDS PROGRAM TF         2931         37,525,289         37,525,289           CONSERVATION/REC LANDS TF         2131         90,238,356         90,238,356           CONTRACTS AND GRANTS TF         2133         875,000         85,056,594         85,931,594           COOP AGREEMENT TF         2039         30,546,735         30,546,735         30,546,735           CORRECTION WORK PROGRAM TF         2151         26,679,610         26,679,610         26,679,610           COUNTY HEALTH DEPT TF         2141         549,639,091         143,266,136         692,905,227           COURT EDUCATION TRUST FUND         2146         2,758,244         2,758,244           COURT/CSE COLL SYS TF         2115         1,810,022         1,810,022           CRIM JUST STAND & TRAIN TF         2148         20,603,677         20,603,677           CRIMS STOPPERS TF         2202         4,548,933         4,548,933           CRIMES COMPENSATION TF         2149         27,458,886         29,766,013         57,224,899           CRIMS STOPPERS RF         2104         1,750,204         1,750,20					
COMMUNICATIONS WKG CAP TF         2105         136,713,420         136,713,420           CONS/REC LANDS PROGRAM TF         2931         37,525,289         37,525,289           CONSERVATION/REC LANDS TF         2131         90,238,356         90,238,356           CONTRACTS AND GRANTS TF         2133         875,000         85,056,594         85,931,594           COOP AGREEMENT TF         2039         30,546,735         30,546,735           CORRECTION WORK PROGRAM TF         2151         26,679,610         26,679,610           COUNTY HEALTH DEPT TF         2141         549,639,091         143,266,136         692,905,227           COURT EDUCATION TRUST FUND         2146         2,758,244         2,758,244           COURT/CSE COLL SYS TF         2115         1,810,022         1,810,022           CRIM JUST STAND & TRAIN TF         2148         20,603,677         20,603,677           CRIME STOPPERS TF         2202         4,548,933         4,548,933           CRIMES COMPENSATION TF         2149         27,458,866         29,766,013         57,224,899           DISPLACED HOMEMAKER TF         2160         2,060,024         2,060,024           DIV OF LICENSING TF         2163         12,096,115         12,096,115           DIV UNIV FAC CONST A			0,101,000	18 858 887	
CONS/REC LANDS PROGRAM TF         2931         37,525,289         37,525,289           CONSERVATION/REC LANDS TF         2131         90,238,356         90,238,356           CONTRACTS AND GRANTS TF         2133         875,000         85,056,594         85,931,594           COOP AGREEMENT TF         2039         30,546,735         30,546,735         30,546,735           CORRECTION WORK PROGRAM TF         2151         26,679,610         26,679,610         26,679,610           COUNTY HEALTH DEPT TF         2141         549,639,091         143,266,136         692,905,227           COURT EDUCATION TRUST FUND         2146         2,758,244         2,758,244           COURT/CSE COLL SYS TF         2115         1,810,022         1,810,022           CRIM JUST STAND & TRAIN TF         2148         20,603,677         20,603,677           CRIMS STOPPERS TF         2202         4,548,933         4,548,933           CRIMES COMPENSATION TF         2149         27,458,886         29,766,013         57,224,899           CSE APP FEE & PROG REV TF         2104         1,750,204         1,750,204           DIV OF LICENSING TF         2160         2,060,024         2,060,024           DIV OF LICENSING TF         2163         12,096,115         12,096,115			136,713,420	.0,000,00.	
CONSERVATION/REC LANDS TF         2131         90,238,356         90,238,356           CONTRACTS AND GRANTS TF         2133         875,000         85,056,594         85,931,594           COOP AGREEMENT TF         2039         30,546,735         30,546,735           CORRECTION WORK PROGRAM TF         2151         26,679,610         26,679,610           COUNTY HEALTH DEPT TF         2141         549,639,091         143,266,136         692,905,227           COURT EDUCATION TRUST FUND         2146         2,758,244         2,758,244           COURT/CSE COLL SYS TF         2115         1,810,022         1,810,022           CRIM JUST STAND & TRAIN TF         2148         20,603,677         20,603,677           CRIME STOPPERS TF         2202         4,548,933         4,548,933           CRIME STOPPERS TF         2149         27,458,886         29,766,013         57,224,893           CSE APP FEE & PROG REV TF         2104         1,750,204         1,750,204           DISPLACED HOMEMAKER TF         2160         2,060,024         2,060,024           DIV UNIV FAC CONST ADM TF         2123         4,824,324         4,824,324           DOMESTIC VIOLENCE TF         2157         8,726,782         8,726,782           DONATIONS TRUST FUND					
CONTRACTS AND GRANTS TF         2133         875,000         85,056,594         85,931,594           COOP AGREEMENT TF         2039         30,546,735         40,692,605,227         40,602,44         20,560,222         20,580,244         20,758,244         20,758,244         20,758,244         20,758,244         20,603,677         20,603,677         20,603,677         20,603,677         20,603,677         20,603,677         20,603,677         20,603,677         20,603,677         20,603,677         20,603,677         20,603,677         20,603,6					
COOP AGREEMENT TF         2039         30,546,735         30,546,735           CORRECTION WORK PROGRAM TF         2151         26,679,610         26,679,610           COUNTY HEALTH DEPT TF         2141         549,639,091         143,266,136         692,905,227           COURT EDUCATION TRUST FUND         2146         2,758,244         2,758,244           COURT/CSE COLL SYS TF         2115         1,810,022         1,810,022           CRIM JUST STAND & TRAIN TF         2148         20,603,677         20,603,677           CRIME STOPPERS TF         2202         4,548,933         4,548,933           CRIMES COMPENSATION TF         2149         27,458,886         29,766,013         57,224,899           CSE APP FEE & PROG REV TF         2104         1,750,204         1,750,204           DISPLACED HOMEMAKER TF         2160         2,060,024         2,060,024           DIV OF LICENSING TF         2163         12,096,115         12,096,115           DIV UNIV FAC CONST ADM TF         2222         4,824,324         4,824,324           DOMESTIC VIOLENCE TF         2157         8,726,782         8,726,782           DONATIONS TRUST FUND         2168         60,015,375         12,969,999         72,985,374           DOR CLERKS OF THE COURT TF				85,056,594	
CORRECTION WORK PROGRAM TF         2151         26,679,610         26,679,610           COUNTY HEALTH DEPT TF         2141         549,639,091         143,266,136         692,905,227           COURT EDUCATION TRUST FUND         2146         2,758,244         2,758,244           COURT/CSE COLL SYS TF         2115         1,810,022         1,810,022           CRIM JUST STAND & TRAIN TF         2148         20,603,677         20,603,677           CRIME STOPPERS TF         2202         4,548,933         4,548,933           CRIME STOPPERS TF         2149         27,458,886         29,766,013         57,224,899           CSE APP FEE & PROG REV TF         2104         1,750,204         1,750,204           DISPLACED HOMEMAKER TF         2160         2,060,024         2,060,024           DIV OF LICENSING TF         2163         12,096,115         12,096,115           DIV OF LICENSING TF         2163         12,096,115         12,096,115           DIV UNIV FAC CONST ADM TF         2222         4,824,324         4,824,324           DOMESTIC VIOLENCE TF         2157         8,726,782         8,726,782           DONATIONS TRUST FUND         2168         60,015,375         12,969,999         72,985,374           DOR CLERKS OF THE COURT TF			,		
COUNTY HEALTH DEPT TF         2141         549,639,091         143,266,136         692,905,227           COURT EDUCATION TRUST FUND         2146         2,758,244         2,758,244           COURT/CSE COLL SYS TF         2115         1,810,022         1,810,022           CRIM JUST STAND & TRAIN TF         2148         20,603,677         20,603,677           CRIME STOPPERS TF         2202         4,548,933         4,548,933           CRIMES COMPENSATION TF         2149         27,458,886         29,766,013         57,224,899           CSE APP FEE & PROG REV TF         2104         1,750,204         1,750,204           DISPLACED HOMEMAKER TF         2160         2,060,024         2,060,024           DIV OF LICENSING TF         2163         12,096,115         12,096,115           DIV UNIV FAC CONST ADM TF         2222         4,824,324         4,824,324           DOMESTIC VIOLENCE TF         2157         8,726,782         8,726,782           DONATIONS TRUST FUND         2168         60,015,375         12,969,999         72,985,374           DOR CLERKS OF THE COURT TF         2588         30,000,000         30,000,000         30,000,000           DRINKING WATER REV LOAN TF         2173         1,962,040         1,962,040         1,962,040	CORRECTION WORK PROGRAM TF		26,679,610	, ,	
COURT EDUCATION TRUST FUND         2146         2,758,244         2,758,244           COURT/CSE COLL SYS TF         2115         1,810,022         1,810,022           CRIM JUST STAND & TRAIN TF         2148         20,603,677         20,603,677           CRIME STOPPERS TF         2202         4,548,933         4,548,933           CRIMES COMPENSATION TF         2149         27,458,886         29,766,013         57,224,899           CSE APP FEE & PROG REV TF         2104         1,750,204         1,750,204           DISPLACED HOMEMAKER TF         2160         2,060,024         2,060,024           DIV OF LICENSING TF         2163         12,096,115         12,096,115           DIV UNIV FAC CONST ADM TF         2222         4,824,324         4,824,324           DOMESTIC VIOLENCE TF         2157         8,726,782         8,726,782           DONATIONS TRUST FUND         2168         60,015,375         12,969,999         72,985,374           DOR CLERKS OF THE COURT TF         2588         30,000,000         30,000,000           DRINKING WATER REV LOAN TF         2044         44,210,000         44,210,000           DRUSCHOES/COSMETIC TF         2173         1,962,040         1,962,040           DUI SCHOOL COORDINATION TF         2172	COUNTY HEALTH DEPT TF	2141		143,266,136	692,905,227
COURT/CSE COLL SYS TF         2115         1,810,022         1,810,022           CRIM JUST STAND & TRAIN TF         2148         20,603,677         20,603,677           CRIME STOPPERS TF         2202         4,548,933         4,548,933           CRIMES COMPENSATION TF         2149         27,458,886         29,766,013         57,224,899           CSE APP FEE & PROG REV TF         2104         1,750,204         1,750,204           DISPLACED HOMEMAKER TF         2160         2,060,024         2,060,024           DIV OF LICENSING TF         2163         12,096,115         12,096,115           DIV UNIV FAC CONST ADM TF         2222         4,824,324         4,824,324           DOMESTIC VIOLENCE TF         2157         8,726,782         8,726,782           DONATIONS TRUST FUND         2168         60,015,375         12,969,999         72,985,374           DOR CLERKS OF THE COURT TF         2588         30,000,000         30,000,000         30,000,000           DRINKING WATER REV LOAN TF         2044         44,210,000         44,210,000           DRUGS/DEVICES/COSMETIC TF         2173         1,962,040         1,962,040           DUI SCHOOL COORDINATION TF         2172         796,148         796,148           ECON DEVELOP TRANSPORT TF <td>COURT EDUCATION TRUST FUND</td> <td>2146</td> <td></td> <td></td> <td></td>	COURT EDUCATION TRUST FUND	2146			
CRIM JUST STAND & TRAIN TF         2148         20,603,677         20,603,677           CRIME STOPPERS TF         2202         4,548,933         4,548,933           CRIMES COMPENSATION TF         2149         27,458,886         29,766,013         57,224,899           CSE APP FEE & PROG REV TF         2104         1,750,204         1,750,204           DISPLACED HOMEMAKER TF         2160         2,060,024         2,060,024           DIV OF LICENSING TF         2163         12,096,115         12,096,115           DIV UNIV FAC CONST ADM TF         2222         4,824,324         4,824,324           DOMESTIC VIOLENCE TF         2157         8,726,782         8,726,782           DONATIONS TRUST FUND         2168         60,015,375         12,969,999         72,985,374           DOR CLERKS OF THE COURT TF         2588         30,000,000         30,000,000           DRINKING WATER REV LOAN TF         2044         44,210,000         44,210,000           DUI SCHOOL COORDINATION TF         2173         1,962,040         1,962,040           DUI SCHOOL COORDINATION TF         2172         796,148         796,148           ECON DEVELOP TRANSPORT TF         2175         4,250,000         4,250,000           ECOSYSTEM MGT & RESTOR TF         2193					
CRIME STOPPERS TF         2202         4,548,933         4,548,933           CRIMES COMPENSATION TF         2149         27,458,886         29,766,013         57,224,899           CSE APP FEE & PROG REV TF         2104         1,750,204         1,750,204           DISPLACED HOMEMAKER TF         2160         2,060,024         2,060,024           DIV OF LICENSING TF         2163         12,096,115         12,096,115           DIV UNIV FAC CONST ADM TF         2222         4,824,324         4,824,324           DOMESTIC VIOLENCE TF         2157         8,726,782         8,726,782           DONATIONS TRUST FUND         2168         60,015,375         12,969,999         72,985,374           DOR CLERKS OF THE COURT TF         2588         30,000,000         30,000,000           DRINKING WATER REV LOAN TF         2044         44,210,000         44,210,000           DRUGS/DEVICES/COSMETIC TF         2173         1,962,040         1,962,040           DUI SCHOOL COORDINATION TF         2172         796,148         796,148           ECON DEVELOP TRANSPORT TF         2175         4,250,000         4,250,000           ECONYSTEM MGT & RESTOR TF         2193         152,349,350         152,349,350           ED CERTIFICATION/SVC TF         2176					
CRIMES COMPENSATION TF         2149         27,458,886         29,766,013         57,224,899           CSE APP FEE & PROG REV TF         2104         1,750,204         1,750,204           DISPLACED HOMEMAKER TF         2160         2,060,024         2,060,024           DIV OF LICENSING TF         2163         12,096,115         12,096,115           DIV UNIV FAC CONST ADM TF         2222         4,824,324         4,824,324           DOMESTIC VIOLENCE TF         2157         8,726,782         8,726,782           DONATIONS TRUST FUND         2168         60,015,375         12,969,999         72,985,374           DOR CLERKS OF THE COURT TF         2588         30,000,000         30,000,000           DRINKING WATER REV LOAN TF         2044         44,210,000         44,210,000           DRUGS/DEVICES/COSMETIC TF         2173         1,962,040         1,962,040           DUI SCHOOL COORDINATION TF         2172         796,148         796,148           ECON DEVELOP TRANSPORT TF         2175         4,250,000         4,250,000           ECONOMIC DEVELOPMENT TF         2177         5,982,500         5,982,500           ECOSYSTEM MGT & RESTOR TF         2193         152,349,350         152,349,350           ED CERTIFICATION/SVC TF         2176<					
CSE APP FEE & PROG REV TF       2104       1,750,204       1,750,204         DISPLACED HOMEMAKER TF       2160       2,060,024       2,060,024         DIV OF LICENSING TF       2163       12,096,115       12,096,115         DIV UNIV FAC CONST ADM TF       2222       4,824,324       4,824,324         DOMESTIC VIOLENCE TF       2157       8,726,782       8,726,782         DONATIONS TRUST FUND       2168       60,015,375       12,969,999       72,985,374         DOR CLERKS OF THE COURT TF       2588       30,000,000       30,000,000         DRINKING WATER REV LOAN TF       2044       44,210,000       44,210,000         DRUGS/DEVICES/COSMETIC TF       2173       1,962,040       1,962,040         DUI SCHOOL COORDINATION TF       2172       796,148       796,148         ECON DEVELOP TRANSPORT TF       2175       4,250,000       4,250,000         ECONOMIC DEVELOPMENT TF       2177       5,982,500       5,982,500         ECOSYSTEM MGT & RESTOR TF       2193       152,349,350       152,349,350         ED CERTIFICATION/SVC TF       2176       5,980,379       5,980,379         ED MEDIA & TECHNOLOGY TF       2183       871,710       871,710         ED/GEN STUD & OTHR FEES TF       2164				29,766,013	
DISPLACED HOMEMAKER TF         2160         2,060,024         2,060,024           DIV OF LICENSING TF         2163         12,096,115         12,096,115           DIV UNIV FAC CONST ADM TF         2222         4,824,324         4,824,324           DOMESTIC VIOLENCE TF         2157         8,726,782         8,726,782           DONATIONS TRUST FUND         2168         60,015,375         12,969,999         72,985,374           DOR CLERKS OF THE COURT TF         2588         30,000,000         30,000,000         30,000,000           DRINKING WATER REV LOAN TF         2044         44,210,000         44,210,000         44,210,000           DRIOS/DEVICES/COSMETIC TF         2173         1,962,040         1,962,040         1,962,040           DUI SCHOOL COORDINATION TF         2172         796,148         796,148         796,148           ECON DEVELOP TRANSPORT TF         2175         4,250,000         4,250,000         4,250,000           ECONYSTEM MGT & RESTOR TF         2193         152,349,350         5,982,500         5,982,500           ED CERTIFICATION/SVC TF         2176         5,980,379         5,980,379         5,980,379           ED MEDIA & TECHNOLOGY TF         2183         871,710         871,710         871,710           ED/G				, ,	
DIV OF LICENSING TF         2163         12,096,115         12,096,115           DIV UNIV FAC CONST ADM TF         2222         4,824,324         4,824,324           DOMESTIC VIOLENCE TF         2157         8,726,782         8,726,782           DONATIONS TRUST FUND         2168         60,015,375         12,969,999         72,985,374           DOR CLERKS OF THE COURT TF         2588         30,000,000         30,000,000           DRINKING WATER REV LOAN TF         2044         44,210,000         44,210,000           DRUGS/DEVICES/COSMETIC TF         2173         1,962,040         1,962,040           DUI SCHOOL COORDINATION TF         2172         796,148         796,148           ECON DEVELOP TRANSPORT TF         2175         4,250,000         4,250,000           ECONOMIC DEVELOPMENT TF         2175         5,982,500         5,982,500           ECOSYSTEM MGT & RESTOR TF         2193         152,349,350         152,349,350           ED CERTIFICATION/SVC TF         2176         5,980,379         5,980,379           ED MEDIA & TECHNOLOGY TF         2183         871,710         871,710           ED/GEN STUD & OTHR FEES TF         2164         884,123,451         884,123,451					
DIV UNIV FAC CONST ADM TF         2222         4,824,324         4,824,324           DOMESTIC VIOLENCE TF         2157         8,726,782         8,726,782           DONATIONS TRUST FUND         2168         60,015,375         12,969,999         72,985,374           DOR CLERKS OF THE COURT TF         2588         30,000,000         30,000,000           DRINKING WATER REV LOAN TF         2044         44,210,000         44,210,000           DRUGS/DEVICES/COSMETIC TF         2173         1,962,040         1,962,040           DUI SCHOOL COORDINATION TF         2172         796,148         796,148           ECON DEVELOP TRANSPORT TF         2175         4,250,000         4,250,000           ECONOMIC DEVELOPMENT TF         2177         5,982,500         5,982,500           ECOSYSTEM MGT & RESTOR TF         2193         152,349,350         152,349,350           ED CERTIFICATION/SVC TF         2176         5,980,379         5,980,379           ED MEDIA & TECHNOLOGY TF         2183         871,710         871,710           ED/GEN STUD & OTHR FEES TF         2164         884,123,451         884,123,451					12,096,115
DOMESTIC VIOLENCE TF         2157         8,726,782         8,726,782           DONATIONS TRUST FUND         2168         60,015,375         12,969,999         72,985,374           DOR CLERKS OF THE COURT TF         2588         30,000,000         30,000,000           DRINKING WATER REV LOAN TF         2044         44,210,000         44,210,000           DRUGS/DEVICES/COSMETIC TF         2173         1,962,040         1,962,040           DUI SCHOOL COORDINATION TF         2172         796,148         796,148           ECON DEVELOP TRANSPORT TF         2175         4,250,000         4,250,000           ECONOMIC DEVELOPMENT TF         2177         5,982,500         5,982,500           ECOSYSTEM MGT & RESTOR TF         2193         152,349,350         152,349,350           ED CERTIFICATION/SVC TF         2176         5,980,379         5,980,379           ED MEDIA & TECHNOLOGY TF         2183         871,710         871,710           ED/GEN STUD & OTHR FEES TF         2164         884,123,451         884,123,451		2222			4,824,324
DONATIONS TRUST FUND         2168         60,015,375         12,969,999         72,985,374           DOR CLERKS OF THE COURT TF         2588         30,000,000         30,000,000           DRINKING WATER REV LOAN TF         2044         44,210,000         44,210,000           DRUGS/DEVICES/COSMETIC TF         2173         1,962,040         1,962,040           DUI SCHOOL COORDINATION TF         2172         796,148         796,148           ECON DEVELOP TRANSPORT TF         2175         4,250,000         4,250,000           ECONOMIC DEVELOPMENT TF         2177         5,982,500         5,982,500           ECOSYSTEM MGT & RESTOR TF         2193         152,349,350         152,349,350           ED CERTIFICATION/SVC TF         2176         5,980,379         5,980,379           ED MEDIA & TECHNOLOGY TF         2183         871,710         871,710           ED/GEN STUD & OTHR FEES TF         2164         884,123,451         884,123,451	DOMESTIC VIOLENCE TF				
DOR CLERKS OF THE COURT TF         2588         30,000,000         30,000,000           DRINKING WATER REV LOAN TF         2044         44,210,000         44,210,000           DRUGS/DEVICES/COSMETIC TF         2173         1,962,040         1,962,040           DUI SCHOOL COORDINATION TF         2172         796,148         796,148           ECON DEVELOP TRANSPORT TF         2175         4,250,000         4,250,000           ECONOMIC DEVELOPMENT TF         2177         5,982,500         5,982,500           ECOSYSTEM MGT & RESTOR TF         2193         152,349,350         152,349,350           ED CERTIFICATION/SVC TF         2176         5,980,379         5,980,379           ED MEDIA & TECHNOLOGY TF         2183         871,710         871,710           ED/GEN STUD & OTHR FEES TF         2164         884,123,451         884,123,451				12,969,999	
DRINKING WATER REV LOAN TF         2044         44,210,000         44,210,000           DRUGS/DEVICES/COSMETIC TF         2173         1,962,040         1,962,040           DUI SCHOOL COORDINATION TF         2172         796,148         796,148           ECON DEVELOP TRANSPORT TF         2175         4,250,000         4,250,000           ECONOMIC DEVELOPMENT TF         2177         5,982,500         5,982,500           ECOSYSTEM MGT & RESTOR TF         2193         152,349,350         152,349,350           ED CERTIFICATION/SVC TF         2176         5,980,379         5,980,379           ED MEDIA & TECHNOLOGY TF         2183         871,710         871,710           ED/GEN STUD & OTHR FEES TF         2164         884,123,451         884,123,451					
DRUGS/DEVICES/COSMETIC TF         2173         1,962,040         1,962,040           DUI SCHOOL COORDINATION TF         2172         796,148         796,148           ECON DEVELOP TRANSPORT TF         2175         4,250,000         4,250,000           ECONOMIC DEVELOPMENT TF         2177         5,982,500         5,982,500           ECOSYSTEM MGT & RESTOR TF         2193         152,349,350         152,349,350           ED CERTIFICATION/SVC TF         2176         5,980,379         5,980,379           ED MEDIA & TECHNOLOGY TF         2183         871,710         871,710           ED/GEN STUD & OTHR FEES TF         2164         884,123,451         884,123,451			, ,	44,210,000	
DUI SCHOOL COORDINATION TF       2172       796,148       796,148         ECON DEVELOP TRANSPORT TF       2175       4,250,000       4,250,000         ECONOMIC DEVELOPMENT TF       2177       5,982,500       5,982,500         ECOSYSTEM MGT & RESTOR TF       2193       152,349,350       152,349,350         ED CERTIFICATION/SVC TF       2176       5,980,379       5,980,379         ED MEDIA & TECHNOLOGY TF       2183       871,710       871,710         ED/GEN STUD & OTHR FEES TF       2164       884,123,451       884,123,451			1,962,040	, ,	
ECON DEVELOP TRANSPORT TF       2175       4,250,000       4,250,000         ECONOMIC DEVELOPMENT TF       2177       5,982,500       5,982,500         ECOSYSTEM MGT & RESTOR TF       2193       152,349,350       152,349,350         ED CERTIFICATION/SVC TF       2176       5,980,379       5,980,379         ED MEDIA & TECHNOLOGY TF       2183       871,710       871,710         ED/GEN STUD & OTHR FEES TF       2164       884,123,451       884,123,451					796,148
ECONOMIC DEVELOPMENT TF         2177         5,982,500         5,982,500           ECOSYSTEM MGT & RESTOR TF         2193         152,349,350         152,349,350           ED CERTIFICATION/SVC TF         2176         5,980,379         5,980,379           ED MEDIA & TECHNOLOGY TF         2183         871,710         871,710           ED/GEN STUD & OTHR FEES TF         2164         884,123,451         884,123,451					4,250,000
ECOSYSTEM MGT & RESTOR TF       2193       152,349,350       152,349,350         ED CERTIFICATION/SVC TF       2176       5,980,379       5,980,379         ED MEDIA & TECHNOLOGY TF       2183       871,710       871,710         ED/GEN STUD & OTHR FEES TF       2164       884,123,451       884,123,451					5,982,500
ED CERTIFICATION/SVC TF         2176         5,980,379         5,980,379           ED MEDIA & TECHNOLOGY TF         2183         871,710         871,710           ED/GEN STUD & OTHR FEES TF         2164         884,123,451         884,123,451					
ED MEDIA & TECHNOLOGY TF         2183         871,710         871,710           ED/GEN STUD & OTHR FEES TF         2164         884,123,451         884,123,451					
ED/GEN STUD & OTHR FEES TF 2164 884,123,451 884,123,451					871,710
	EDUCATIONAL AIDS TF	2180	2,439,222	1,794,133,100	1,796,572,322

EUCATIONAL ENHANCEMENT FF 2178 1,138,176,676 1,138,176,676 1,138,176,676 1,138,176,676 1,138,176,676 1,138,176,676 1,138,176,676 1,138,176,676 1,138,176,676 1,138,176,677 1,238,647 1,238	Augustou 101 Votos		STATE	<b>FEDERAL</b>	TOTAL
EDUCATIONAL ENHANCEMENT TF	FUND NAME	FUND #			
EMER MGMC PREPASST TF	EDUCATIONAL ENHANCEMENT TF	2178			1,138,176,676
EMER MGMG PREPJASST TF         2191         16,723,967         16,723,967           EMERGENCY MED SVC TF         2192         15,908,809         15,908,80           EMPLOYMENT SECURITY ADM TF         2195         387,837,762         370,836,438         758,674,22           ENERGY CONSUMPTION TF         2174         440,000         376,915         816,91           ENVIRONMENTAL LAB TF         2050         9,022,000         9,022,000           EPILEPSY SERVICES TF         2197         1,577,987         1,577,987           EXCE BLOSBY REGIS TF         2206         15,349,688         15,349,688           EXCE DR LOSBY REGIS TF         2203         12,0762         1,760,42           FED EM MGT PROG SUPT TF         2525         19,760,432         19,760,43           FED EQUITABLE SHARING TF         2719         1,902,017         1,902,017           FEDERAL REHABILITATION TF         2270         171,283,162         1,78,363,00           FEDERAL REHABILITATION TF         2270         171,283,162         177,283,162           FINARCIA LINST REGIT F         2279         702,332         702,33           FI AGRIC PROM CAMPAIGN TF         2279         702,332         702,33           FI AGRIC PROM CAMPAIGN TF         2316         177,990<	ELECTIONS COMMISSION TF	2511	1,238,647		1,238,647
EMPLOYMENT SECURITY ADM TF   2195   387,837,762   370,836,438   758,674,20   ENERGY CONSUMPTION TF   2174   440,000   376,915   816,91   ENVIRONMENTAL LAB TF   2050   9,022,060   9,022,060   EPILEPSY SERVICES TF   2197   1,577,987   1,577,98   EXCELLENT TEACH PROGRAM TF   2206   15,349,688   15,349,688   EXEC BR LOBBY REGIS TF   2203   120,762   120,762   120,76   EVEC BR LOBBY REGIS TF   2203   120,762   19,760,432   120,76   EVEC BR MGT PROG SUPT TF   2525   19,760,432   120,762   19,760,432   170,76   EVED GUITABLE SHARING TF   2719   1,902,017	EMER MGMG PREP/ASST TF	2191			16,723,967
EMPLOYMENT SECURITY ADM TF	EMERGENCY MED SVC TF	2192			15,908,809
ENERGY CONSUMPTION TF	EMPLOYMENT SECURITY ADM TF	2195		370,836,438	758,674,200
ENVIRONMENTAL LAB TF  EPILEPSY SERVICES TF  EPILEPSY SERVICES TF  EXCELLENT TEACH PROGRAM TF  2206  15.494,688  15.349,685,741  15.850,741	ENERGY CONSUMPTION TF	2174	440,000		816,915
FPILEPSY SERVICES TF	ENVIRONMENTAL LAB TF	2050	9,022,060		9,022,060
EXEC BR LOBBY REGIS TF  2203  120,762  120,763,763,630  120,762  120,762  120,762  120,762  120,763,763,630  120,762  120,762  120,762  120,763,763,630  120,762  120,762  120,762  120,763,630  120,762  120,763,763,630  120,762  120,763,763,763  120,763,763,763  120,762  120,762  120,762  120,762  120,763,763,763  120,762  121,263,163  121,263,163  121,263,163  121,263,163  120,762  121,263,163  121,263,163  122,073  120,763,163  120,773,163  120,	EPILEPSY SERVICES TF	2197			1,577,987
FED EM MGT PROG SUPT TF  FED EQUITABLE SHARING TF  FED EQUITABLE SHARING TF  FED ERAL GRANTS TRUST FUND  2261 98,918,552 1,279,444,526 1,378,363,07  FEDERAL REHABILITATION TF  2270 171,283,162 171,283,162  FINARIC SCUNCIL TF  2276 9,690,639 9,690,639  FINE ARTS COUNCIL TF  2279 702,332 702,332  FL AGRIC PROM CAMPAIGN TF  L AGRIC PROM CAMPAIGN TF  L AGRIC PROM CAMPAIGN TF  L FACILITIES POOL CLR TF  2313 30,738,731 30,738,731  30,738,731  30,738,731 30,738,731  30,738,731  51,700,000  FL INTER TRADE & PROM TF  2338 4,939,944 4,939,944  FL LAND SALES/CONDO/MBL TF  2338 4,939,944 4,939,944  FL LAND SALES/CONDO/MBL TF  2289 7,649,306 7,649,306  FL CRIME PREV TR IN REV TF  2302 764,606  FL-PANTHER RESCH & MAN TF  2299 2,334,414 2,334,41  FLORIDA COMMUNITIES TF  2244 1,225,076 1,225,076  FLORIDA COMMUNITIES TF  2244 1,225,076 1,225,077  FLORIDA COMMUNITIES TF  2348 225,000,000  225,000,000  75,000,00  75,000,00  76,000 & 1,400,000  76,000 & 1,400,000  76,000 & 1,400,000  76,000 & 1,400,000  77,000,000  78,	EXCELLENT TEACH PROGRAM TF	2206			15,349,688
FED EQUITABLE SHARING TF FEDERAL GRANTS TRUST FUND FEDERAL REHABILITATION TF FEDERAL REHABILITATION TF FINANCIAL INST REG TF FINANCIAL TRUST REG TF FINANCIA	EXEC BR LOBBY REGIS TF	2203	120,762		120,762
FED EQUITABLE SHARING TF FEDERAL GRANTS TRUST FUND FEDERAL REHABILITATION TF FEDERAL REHABILITATION TF FINANCIAL INST REG TF FINANCIAL TRUST REG TF	FED EM MGT PROG SUPT TF	2525		19,760,432	19,760,432
FEDERAL GRANTS TRUST FUND  2261 98,918,552 1,279,444,526 1,378,363,07 FEDERAL REHABILITATION TF  2270 171,283,162 171,283,162 FINANCIAL INST REG TF  2275 9,690,639 702,332 702,33 FINE ARTS COUNCIL TF  2279 702,332 702,33 FL AGRIC PROM CAMPAIGN TF  2279 702,332 702,33 FL AGRIC PROM CAMPAIGN TF  2279 770,332 702,33 FL AGRIC PROM CAMPAIGN TF  2289 177,990 177,990 177,990 FL FACILITIES POOL CLR TF  2313 30,738,731 30,738,731 FL FOREVER PROGRAM TF  2349 75,000,000 75,000,00 FL INTER TRADE & PROM TF  2349 75,000,000 75,000,00 FL INTER TRADE & PROM TF  2388 4,939,944 4,939,944 FL LAND SALES/CONDOMBL TF  2289 7,649,306 7,649,306 FL MOBILE HOME RELOCATN TF  2865 1,400,000 1,400,00 FL CRIME PREV TR IN REV TF  2302 764,606 764,606 FL-PANTHER RESCH & MAN TF  2299 2,384,414 2,384,414 FLORIDA COMMUNITIES TF  2244 1,225,076 1,225,076 FLORIDA COMMUNITIES TF  2244 1,225,076 1,225,076 FLORIDA COMMUNITIES TF  2348 225,000,000 225,000,000 FOOD & NUTRITION SVCS TF  FLORIDA FOREVER TF  2315 542,655,741 542,655,741 FOREFITINIVES SUPPORT TF  2316 3,305,593 257,997 3,563,56 GAS TAX COLLECTION TF  2319 4,053,145 GENERAL INSPECTION TF  2319 4,053,145 GENERAL INSPECTION TF  2329 1,231,418,244 698,934,937 71,431,66 GENERAL INSPECTION TF  2329 1,234,419,244 698,934,937 71,431,66 GENERAL INSPECTION TF  2329 1,234,419,244 698,934,937 77,8367 243,990,32 FIAS SUPPL RETIREMENT TF  2309 2,341,419,59 778,367 243,990,32 FIAS SUPPL RETIREMENT TF  2309 243,111,599 778,367 243,990,32 FIAS SUPPL RETIREMENT TF  2379 14,766 14,766 INCIDENTAL TRUST FUND  2381 11,605,606 2,000,000 13,605,606 INSURANCE REG TF  2399 123,368,888 123,36	FED EQUITABLE SHARING TF	2719			1,902,017
FEDERAL REHABILITATION TF FINANCIAL INST REG TF FINE ARTS COUNCIL TF FINE TRADE & PROM TRADE	FEDERAL GRANTS TRUST FUND		98,918,552		1,378,363,078
FINANCIAL INST REG TF  FINANCIAL INST REG TF  FIL ARTS COUNCIL TF  FIL ARTS COUNCIL TF  FL AGRIC PROM CAMPAIGN TF  FL AGRIC PROM CAMPAIGN TF  FL FACILITIES POOL CLR TF  2313  30,738,731  30,738,731  30,738,731  30,738,731  30,738,731  51,500,000  75,000,000  FL INTER TRADE & PROM TF  FL LAND SALES/CONDO/MBL TF  2289  7,649,306  7,649,306  FL MOBILE HOME RELOCATN TF  FL PANTHER RESCH & MAN TF  FL PANTHER RESCH & MAN TF  2299  2,384,414  2,384,411  FLORIDA CENTER FOR NURSING  2283  42,506  42,506  FLORIDA COMMUNITIES TF  12044  1,225,076  FLORIDA FOREVER TF  2316  3,305,593  257,997  3,663,59  GAS TAX COLLECTION TF  2321  7,431,694	FEDERAL REHABILITATION TF				171,283,162
FINE ARTS COUNCIL TF  FL AGRIC PROM CAMPAIGN TF  FL FAGILITIES POOL CLR TF  FL FACILITIES POOL CLR TF  2349  75,000,000  75,000,000  FL INTER TRADE & PROM TF  2338  4,939,944  4,939,944  FL LAND SALES/CONDO/MBL TF  2289  7,649,306  7,649,306  FL MOBILE HOME RELOCATN TF  2365  1,400,000  1,400,000  FL CRIME PREV TR IN REV TF  2302  764,606  764,606  FL PANTHER RESCH & MAN TF  2299  2,384,414  2,384,414  1,225,076  FLORIDA COMMUNITIES TF  2244  1,225,076  FLORIDA COMMUNITIES TF  2244  1,225,076  FLORIDA COMMUNITIES TF  2348  225,000,000  FOOD & NUTRITION SVCS TF  4315  FORFILITINIVES SUPPORT TF  2316  3,305,593  257,997  3,663,58  GAS TAX COLLECTION TF  2321  71,431,694  71,431,694  71,431,694  FLAITH CARE TRUST FUND  2003  38,989,242  19,284,975  58,274,21  HIGHWAY PATROL INS TF  2364  152,000  152,003  FASSUPPL RETIREMENT TF  2379  14,766  14,76  NOISENTAL TRUST FUND  2381  11,605,606  243,505,741  15,920,347  FLAS SUPPL RETIREMENT TF  2380  3,144,690  3,144,691  INSURANCE REG TF  2393  11,305,696  14,907,650  14,907,650  11,000,000  17,000,00			9,690,639		9,690,639
FL AGRIC PROM CAMPAIGN TF FL FACILITIES POOL CLR TF FL FACILITIES POOL CLR TF FL FOREVER PROGRAM TF FL FOREVER PROGRAM TF FL FOREVER PROGRAM TF FL FOREVER PROGRAM TF 2349 75,000,000 75,000,000 FL INTER TRADE & PROM TF 2338 4,939,944 4,939,944 FL LAND SALES/CONDO/MBL TF 2289 7,649,306 7,649,306 FL MOBILE HOME RELOCATN TF 2865 1,400,000 1,400,000 FL CRIME PREV TR IN REV TF 2299 2,384,414 2,384,414 FLORIDA CENTER FOR NURSING 2283 42,506 42,506 FLORIDA CENTER FOR NURSING 2283 42,506 42,506 FLORIDA COMMUNITIES TF 2244 1,225,076 1,225,070 FLORIDA FOREVER TF 2348 225,000,000 225,000,000 FOOD & NUTRITION SVCS TF 2315 542,655,741 542,655,745 FORFEIT/INVES SUPPORT TF 2316 3,305,593 257,997 3,663,58 GAS TAX COLLECTION TF 2321 71,431,694 71,431,694 GRANTS AND DONATIONS TF 2329 1,231,418,244 698,934,937 1,912,353,18 HEALTH CARE TRUST FUND 2003 38,989,242 19,284,975 58,274,27 HIGHWAY PATROL INS TF 2364 152,000 152,00 HIGHWAY SAFETY OPER TF 2209 243,111,959 778,367 243,890,32 HOTEL AND RESTAURANT TF 2379 14,766 NOIGENT CRIM DEFENSE TF 2394 8,296,187 NULL TRUST FUND 2381 11,605,606 2,000,000 13,606,60 NDIGENT CRIM DEFENSE TF 2398 1,233,88,88 113,988,88 1123,388,88 INTERNAL IMPROVEMENT TF 2408 14,907,650 14,907,650 1NUS RIVER FOR SARCE UVEN INSTITUTE ASSESSMENT TF 2399 1,233,88,88 1123,388,88 1NTERNAL IMPROVEMENT TF 2408 14,907,650 14,907,650 1NUS RIVER FOR SARCE UVEN INSTITUTE ASSESSMENT TF 2408 14,907,650 14,907,650 1NUS RIVER FOR SARCE UVEN INSTITUTE ASSESSMENT TF 2408 14,907,650 14,907,650 1NUS RIVER FOR SARCE UVEN INSTITUTE ASSESSMENT TF 2408 14,907,650 14,907,650 1NUS RIVER FOR SARCE UVEN INSTITUTE ASSESSMENT TF 2408 14,907,650 14,90	FINE ARTS COUNCIL TF	2279		702,332	702,332
FL FACILITIES POOL CLR TF FL FOREVER PROGRAM TF FL FOREVER PROGRAM TF FL FOREVER PROGRAM TF FL SAMP 75,000,000 FL INTER TRADE & PROM TF FL LAND SALES/CONDO/MBL TF 2338 4,939,944 4,939,94 FL LAND SALES/CONDO/MBL TF 2289 7,649,306 7,649,30 FL CRIME PREV TR IN REV TF 2302 764,606 764,60 FL PANTHER RESCH & MAN TF 2299 2,384,414 2,384,41 FLORIDA CENTER FOR NURSING 2283 42,506 42,50 FLORIDA COMMUNITIES TF 2244 1,225,076 1,225,070 FLORIDA FOREVER TF 2348 225,000,000 FOOD & NUTRIVION SVCS TF FLORIDA FOREVER TF 2316 3,305,593 257,997 3,563,59 GAS TAX COLLECTION TF 2319 4,053,145 FLEALTH CARE TRUST FUND 2003 38,989,242 19,284,937 1,413,694 FLEALTH CARE TRUST FUND 2003 38,989,242 19,284,975 15,20,347 HIGHWAY PATROL INS TF 2379 14,766 11,760 INCIDENTAL TRUST FUND 2381 11,605,606 2,000,000 13,605,60 INDIGENT CRIM DEFENSE TF 2379 14,766 11,760 INCIDENTAL TRUST FUND 2381 11,605,606 2,000,000 13,605,60 INDIGENT CRIM DEFENSE TF 2393 12,336,888 12,33,88,888 123,368,888 INTERNAL IMPROVEMENT TF 2393 123,368,888 123,368,888 123,368,888 INTERNAL IMPROVEMENT TF 2408 14,907,650 INUSINE JUSTICE TRING TF 2415 1,802,000 117,000,000 17,000,000 17,000,000 17,000,000 17,000,000 17,000,000 17,000,000 17,000,000	FL AGRIC PROM CAMPAIGN TF	2920	177,990	·	177,990
FL FOREVER PROGRAM TF    Cana		2313			30,738,731
FL INTER TRADE & PROM TF FL LAND SALES/CONDO/MBL TF FL LAND SALES/CONDO/MBL TF FL LAND SALES/CONDO/MBL TF FL LAND SALES/CONDO/MBL TF FL MOBILE HOME RELOCATN TF FL MOBILE HOME RELOCATN TF FL MOBILE HOME RELOCATN TF FL 2865 FL MOBILE HOME RELOCATN TF FL 2302 F64,606 F64,6	FL FOREVER PROGRAM TF				75,000,000
FL LAND SALES/CONDO/MBL TF         2289         7,649,306         7,649,30           FL MOBILE HOME RELOCATN TF         2865         1,400,000         1,400,00           FL.CRIME PREV TR IN REV TF         2302         764,606         764,60           FL.PANTHER RESCH & MAN TF         2299         2,384,414         2,384,41           FLORIDA CENTER FOR NURSING         2283         42,506         42,50           FLORIDA COMMUNITIES TF         2244         1,225,076         1,225,07           FLORIDA FOREVER TF         2348         225,000,000         225,000,00           FOOD & NUTRITION SYCS TF         2315         542,655,741         542,655,74           FORFEIT/INVES SUPPORT TF         2316         3,305,593         257,997         3,635,59           GAS TAX COLLECTION TF         2319         4,053,145         4,053,14         4,053,14           GENERAL INSPECTION TF         2321         71,431,694         71,431,694         71,431,694           GRANTS AND DONATIONS TF         2339         1,213,418,244         698,934,937         1,912,353,18           HEALTH CARE TRUST FUND         2003         38,989,242         19,284,975         58,274,21           HIGHWAY PATROL INS TF         2009         243,111,959         778,367         2	FL INTER TRADE & PROM TF				4,939,944
FL.CRIME PREV TR IN REV TF  2302 764,606 764,606  FL.PANTHER RESCH & MAN TF  2299 2,384,414 2,384,41  FLORIDA CENTER FOR NURSING 2283 42,506 42,506  FLORIDA COMMUNITIES TF 2244 1,225,076 1,225,076  FLORIDA FOREVER TF 2348 225,000,000 225,000,000  FOOD & NUTRITION SVCS TF 2315 542,655,741 542,655,745  FORFEIT/INVES SUPPORT TF 2316 3,305,593 257,997 3,563,593  GAS TAX COLLECTION TF 2319 4,053,145 4,053,145  GENERAL INSPECTION TF 2321 71,431,694 71,431,694  GRANTS AND DONATIONS TF 2339 1,213,418,244 698,934,937 1,912,353,185  HEALTH CARE TRUST FUND 2003 38,989,242 19,284,975 58,274,214  HIGHWAY PATROL INS TF 2364 152,000 152,000  HIGHWAY SAFETY OPER TF 2009 243,111,959 778,367 243,890,321  HOTEL AND RESTAURANT TF 2375 15,920,347 15,920,347  INCIDENTAL TRUST FUND 2381 11,605,606 2,000,000 13,605,601  INDIGENT CRIM DEFENSE TF 2974 8,296,187 8,296,187  INCIDENTAL TRUST FUND 2380 3,144,690 3,144,691  INSURANCE REG TF 2393 123,368,888 123,368,888  INSURANCE REG TF 2393 123,368,888 123,368,888  INSURANCE REG TF 2393 123,368,888 123,368,888  INTERNAL IMPROVEMENT TF 2415 1,802,000 1,802,000  JUVENILE JUSTICE TRNG TF 2417 2,686,610 2,686,610  L/G HF-CT SALES TAX CL TF 2455 17,000,000 17,000,000	FL LAND SALES/CONDO/MBL TF				7,649,306
FL.CRIME PREV TR IN REV TF  2302 764,606 764,606  FL.PANTHER RESCH & MAN TF  2299 2,384,414 2,384,41  FLORIDA CENTER FOR NURSING 2283 42,506 42,506  FLORIDA COMMUNITIES TF 2244 1,225,076 1,225,076  FLORIDA FOREVER TF 2348 225,000,000 225,000,000  FOOD & NUTRITION SVCS TF 2315 542,655,741 542,655,745  FORFEIT/INVES SUPPORT TF 2316 3,305,593 257,997 3,563,593  GAS TAX COLLECTION TF 2319 4,053,145 4,053,145  GENERAL INSPECTION TF 2321 71,431,694 71,431,694  GRANTS AND DONATIONS TF 2339 1,213,418,244 698,934,937 1,912,353,185  HEALTH CARE TRUST FUND 2003 38,989,242 19,284,975 58,274,214  HIGHWAY PATROL INS TF 2364 152,000 152,000  HIGHWAY SAFETY OPER TF 2009 243,111,959 778,367 243,890,321  HOTEL AND RESTAURANT TF 2375 15,920,347 15,920,347  INCIDENTAL TRUST FUND 2381 11,605,666 2,000,000 13,605,661  INDIGENT CRIM DEFENSE TF 2974 8,296,187 8,296,187  INCIDENTAL TRUST FUND 2381 11,605,666 2,000,000 13,605,661  INDIGENT CRIM DEFENSE TF 2974 8,296,187 8,296,187  INSURANCE REG TF 2393 123,368,888 123,368,888  INSURANCE REG TF 2393 123,368,888 123,368,888  INTERNAL IMPROVEMENT TF 2415 1,802,000 1,802,000  JUVENILE JUSTICE TRNG TF 2417 2,686,610 2,686,610  L/G HF-CT SALES TAX CL TF 2455 17,000,000 17,000,000	FL MOBILE HOME RELOCATN TF	2865	1,400,000		1,400,000
FL.PANTHER RESCH & MAN TF         2299         2,384,414         2,384,414           FLORIDA CENTER FOR NURSING         2283         42,506         42,50           FLORIDA COMMUNITIES TF         2244         1,225,076         1,225,07           FLORIDA FOREVER TF         2348         225,000,000         225,000,000           FOOD & NUTRITION SVCS TF         2315         542,655,741         542,655,741           FORFEIT/INVES SUPPORT TF         2316         3,305,593         257,997         3,563,59           GAS TAX COLLECTION TF         2319         4,053,145         4,053,14           GENERAL INSPECTION TF         2321         71,431,694         71,431,69           GRANTS AND DONATIONS TF         2339         1,213,418,244         698,934,937         1,912,353,18           HEALTH CARE TRUST FUND         2003         38,989,242         19,284,975         58,274,21           HIGHWAY PATROL INS TF         2364         152,000         152,00           HIGHWAY SAFETY OPER TF         2009         243,111,959         778,367         243,890,32           HOTEL AND RESTAURANT TF         2375         15,920,347         15,920,34           IFAS SUPPL RETIREMENT TF         2379         14,766         14,76           INDIGENT CRIM DEFEN					764,606
FLORIDA CENTER FOR NURSING         2283         42,506         42,506           FLORIDA COMMUNITIES TF         2244         1,225,076         1,225,07           FLORIDA FOREVER TF         2348         225,000,000         225,000,00           FOOD & NUTRITION SVCS TF         2315         542,655,741         542,655,741           FORFEIT/INVES SUPPORT TF         2316         3,305,593         257,997         3,563,59           GAS TAX COLLECTION TF         2319         4,053,145         4,053,14           GENERAL INSPECTION TF         2321         71,431,694         71,431,694           GRANTS AND DONATIONS TF         2339         1,213,418,244         698,934,937         1,912,353,18           HEALTH CARE TRUST FUND         2003         38,989,242         19,284,975         58,274,21           HIGHWAY PATROL INS TF         2364         152,000         152,00           HIGHWAY SAFETY OPER TF         2009         243,111,959         778,367         243,890,32           HOTEL AND RESTAURANT TF         2375         15,920,347         15,920,347           HIGHWAY SUPPL RETIREMENT TF         2379         14,766         14,766           INCIDENTAL TRUST FUND         2381         11,605,606         2,000,000         13,605,60	FL.PANTHER RESCH & MAN TF	2299			2,384,414
FLORIDA COMMUNITIES TF         2244         1,225,076         1,225,076           FLORIDA FOREVER TF         2348         225,000,000         225,000,00           FOOD & NUTRITION SVCS TF         2315         542,655,741         542,655,74           FORFEIT/INVES SUPPORT TF         2316         3,305,593         257,997         3,563,59           GAS TAX COLLECTION TF         2319         4,053,145         4,053,14           GENERAL INSPECTION TF         2321         71,431,694         71,431,694           GRANTS AND DONATIONS TF         2339         1,213,418,244         698,934,937         1,912,353,18           HEALTH CARE TRUST FUND         2003         38,989,242         19,284,975         58,274,21           HIGHWAY PATROL INS TF         2364         152,000         152,00           HIGHWAY SAFETY OPER TF         2009         243,111,959         778,367         243,890,32           HOTEL AND RESTAURANT TF         2375         15,920,347         15,920,347           IFAS SUPPL RETIREMENT TF         2379         14,766         14,76           INCIDENTAL TRUST FUND         2381         11,605,606         2,000,000         13,605,60           INDIGENT CRIM DEFENSE TF         2974         8,296,187         8,296,18					42,506
FLORIDA FOREVER TF         2348         225,000,000         225,000,000           FOOD & NUTRITION SVCS TF         2315         542,655,741         542,655,741           FORFEIT/INVES SUPPORT TF         2316         3,305,593         257,997         3,563,58           GAS TAX COLLECTION TF         2319         4,053,145         4,053,14           GENERAL INSPECTION TF         2321         71,431,694         71,431,694           GRANTS AND DONATIONS TF         2339         1,213,418,244         698,934,937         1,912,353,18           HEALTH CARE TRUST FUND         2003         38,989,242         19,284,975         58,274,21           HIGHWAY PATROL INS TF         2364         152,000         152,00           HIGHWAY SAFETY OPER TF         2009         243,111,959         778,367         243,890,32           HOTEL AND RESTAURANT TF         2375         15,920,347         15,920,34           IFAS SUPPL RETIREMENT TF         2379         14,766         14,76           INCIDENTAL TRUST FUND         2381         11,605,606         2,000,000         13,605,60           INDIGENT CRIM DEFENSE TF         2974         8,296,187         8,296,18           INLAND PROTECTION TF         2212         209,104,294         209,104,29		2244			1,225,076
FOOD & NUTRITION SVCS TF FORFEIT/INVES SUPPORT TF 2316 3,305,593 257,997 3,563,593 GAS TAX COLLECTION TF 2319 4,053,145 4,053,145 GENERAL INSPECTION TF 2321 71,431,694 71,44,694	FLORIDA FOREVER TF	2348	225,000,000		225,000,000
GAS TAX COLLECTION TF         2319         4,053,145         4,053,145           GENERAL INSPECTION TF         2321         71,431,694         71,431,694           GRANTS AND DONATIONS TF         2339         1,213,418,244         698,934,937         1,912,353,18           HEALTH CARE TRUST FUND         2003         38,989,242         19,284,975         58,274,21           HIGHWAY PATROL INS TF         2364         152,000         152,00           HIGHWAY SAFETY OPER TF         2009         243,111,959         778,367         243,890,32           HOTEL AND RESTAURANT TF         2375         15,920,347         15,920,34           IFAS SUPPL RETIREMENT TF         2379         14,766         14,76           INCIDENTAL TRUST FUND         2381         11,605,606         2,000,000         13,605,60           INDIGENT CRIM DEFENSE TF         2974         8,296,187         8,296,18           INLAND PROTECTION TF         2212         209,104,294         209,104,29           INSTITUTE ASSESSMENT TF         2380         3,144,690         3,144,69           INSURANCE REG TF         2393         123,368,888         123,368,88           INTERNAL IMPROVEMENT TF         2408         14,907,650         43,652,906           JUV CRIME PREV/ERLY	FOOD & NUTRITION SVCS TF	2315		542,655,741	542,655,741
GAS TAX COLLECTION TF         2319         4,053,145         4,053,145           GENERAL INSPECTION TF         2321         71,431,694         71,431,694           GRANTS AND DONATIONS TF         2339         1,213,418,244         698,934,937         1,912,353,18           HEALTH CARE TRUST FUND         2003         38,989,242         19,284,975         58,274,21           HIGHWAY PATROL INS TF         2364         152,000         152,00           HIGHWAY SAFETY OPER TF         2009         243,111,959         778,367         243,890,32           HOTEL AND RESTAURANT TF         2375         15,920,347         15,920,34           IFAS SUPPL RETIREMENT TF         2379         14,766         14,76           INCIDENTAL TRUST FUND         2381         11,605,606         2,000,000         13,605,60           INDIGENT CRIM DEFENSE TF         2974         8,296,187         8,296,18           INLAND PROTECTION TF         2212         209,104,294         209,104,29           INSTITUTE ASSESSMENT TF         2380         3,144,690         3,144,69           INSURANCE REG TF         2393         123,368,888         123,368,88           INTERNAL IMPROVEMENT TF         2408         14,907,650         43,652,906           JUV CRIME PREV/ERLY	FORFEIT/INVES SUPPORT TF	2316	3,305,593	257,997	3,563,590
GENERAL INSPECTION TF         2321         71,431,694         71,431,694           GRANTS AND DONATIONS TF         2339         1,213,418,244         698,934,937         1,912,353,18           HEALTH CARE TRUST FUND         2003         38,989,242         19,284,975         58,274,21           HIGHWAY PATROL INS TF         2364         152,000         152,00           HIGHWAY SAFETY OPER TF         2009         243,111,959         778,367         243,890,32           HOTEL AND RESTAURANT TF         2375         15,920,347         15,920,34           IFAS SUPPL RETIREMENT TF         2379         14,766         14,76           INCIDENTAL TRUST FUND         2381         11,605,606         2,000,000         13,605,60           INDIGENT CRIM DEFENSE TF         2974         8,296,187         8,296,18           INLAND PROTECTION TF         2212         209,104,294         209,104,29           INSTITUTE ASSESSMENT TF         2380         3,144,690         3,144,69           INSURANCE REG TF         2393         123,368,888         123,368,88           INTERNAL IMPROVEMENT TF         2408         14,907,650         14,907,650           INVASIVE PLANT CONTROL TF         2030         43,652,906         43,652,90           JUV CRIME PREV	GAS TAX COLLECTION TF	2319	4,053,145		4,053,145
HEALTH CARE TRUST FUND         2003         38,989,242         19,284,975         58,274,21           HIGHWAY PATROL INS TF         2364         152,000         152,00           HIGHWAY SAFETY OPER TF         2009         243,111,959         778,367         243,890,32           HOTEL AND RESTAURANT TF         2375         15,920,347         15,920,34           IFAS SUPPL RETIREMENT TF         2379         14,766         14,76           INCIDENTAL TRUST FUND         2381         11,605,606         2,000,000         13,605,60           INDIGENT CRIM DEFENSE TF         2974         8,296,187         8,296,18           INLAND PROTECTION TF         2212         209,104,294         209,104,29           INSTITUTE ASSESSMENT TF         2380         3,144,690         3,144,69           INSURANCE REG TF         2393         123,368,888         123,368,88           INTERNAL IMPROVEMENT TF         2408         14,907,650         14,907,65           INVASIVE PLANT CONTROL TF         2030         43,652,906         43,652,90           JUV CRIME PREV/ERLY INT TF         2415         1,802,000         1,802,00           JUVENILE JUSTICE TRNG TF         2417         2,686,610         2,686,61           L/G HF-CT SALES TAX CL TF         2455 </td <td>GENERAL INSPECTION TF</td> <td>2321</td> <td></td> <td></td> <td>71,431,694</td>	GENERAL INSPECTION TF	2321			71,431,694
HIGHWAY PATROL INS TF         2364         152,000         152,00           HIGHWAY SAFETY OPER TF         2009         243,111,959         778,367         243,890,32           HOTEL AND RESTAURANT TF         2375         15,920,347         15,920,34           IFAS SUPPL RETIREMENT TF         2379         14,766         14,76           INCIDENTAL TRUST FUND         2381         11,605,606         2,000,000         13,605,60           INDIGENT CRIM DEFENSE TF         2974         8,296,187         8,296,18           INLAND PROTECTION TF         2212         209,104,294         209,104,29           INSTITUTE ASSESSMENT TF         2380         3,144,690         3,144,69           INSURANCE REG TF         2393         123,368,888         123,368,88           INTERNAL IMPROVEMENT TF         2408         14,907,650         14,907,65           INVASIVE PLANT CONTROL TF         2030         43,652,906         43,652,906           JUV CRIME PREV/ERLY INT TF         2415         1,802,000         1,802,000           JUVENILE JUSTICE TRNG TF         2417         2,686,610         2,686,61           L/G HF-CT SALES TAX CL TF         2455         17,000,000         17,000,000	GRANTS AND DONATIONS TF	2339		698,934,937	1,912,353,181
HIGHWAY PATROL INS TF       2364       152,000       152,00         HIGHWAY SAFETY OPER TF       2009       243,111,959       778,367       243,890,32         HOTEL AND RESTAURANT TF       2375       15,920,347       15,920,34         IFAS SUPPL RETIREMENT TF       2379       14,766       2,000,000       13,605,60         INCIDENTAL TRUST FUND       2381       11,605,606       2,000,000       13,605,60         INDIGENT CRIM DEFENSE TF       2974       8,296,187       8,296,18         INLAND PROTECTION TF       2212       209,104,294       209,104,29         INSTITUTE ASSESSMENT TF       2380       3,144,690       3,144,69         INSURANCE REG TF       2393       123,368,888       123,368,88         INTERNAL IMPROVEMENT TF       2408       14,907,650       14,907,65         INVASIVE PLANT CONTROL TF       2030       43,652,906       43,652,906         JUV CRIME PREV/ERLY INT TF       2415       1,802,000       1,802,000         JUVENILE JUSTICE TRNG TF       2417       2,686,610       2,686,61         L/G HF-CT SALES TAX CL TF       2455       17,000,000       17,000,000	HEALTH CARE TRUST FUND	2003	38,989,242	19,284,975	58,274,217
HIGHWAY SAFETY OPER TF       2009       243,111,959       778,367       243,890,32         HOTEL AND RESTAURANT TF       2375       15,920,347       15,920,347         IFAS SUPPL RETIREMENT TF       2379       14,766       14,766         INCIDENTAL TRUST FUND       2381       11,605,606       2,000,000       13,605,60         INDIGENT CRIM DEFENSE TF       2974       8,296,187       8,296,18         INLAND PROTECTION TF       2212       209,104,294       209,104,29         INSTITUTE ASSESSMENT TF       2380       3,144,690       3,144,69         INSURANCE REG TF       2393       123,368,888       123,368,88         INTERNAL IMPROVEMENT TF       2408       14,907,650       14,907,65         INVASIVE PLANT CONTROL TF       2030       43,652,906       43,652,90         JUV CRIME PREV/ERLY INT TF       2415       1,802,000       1,802,00         JUVENILE JUSTICE TRNG TF       2417       2,686,610       2,686,61         L/G HF-CT SALES TAX CL TF       2455       17,000,000       17,000,000	HIGHWAY PATROL INS TF	2364	152,000		152,000
IFAS SUPPL RETIREMENT TF         2379         14,766         14,766           INCIDENTAL TRUST FUND         2381         11,605,606         2,000,000         13,605,60           INDIGENT CRIM DEFENSE TF         2974         8,296,187         8,296,18           INLAND PROTECTION TF         2212         209,104,294         209,104,29           INSTITUTE ASSESSMENT TF         2380         3,144,690         3,144,69           INSURANCE REG TF         2393         123,368,888         123,368,88           INTERNAL IMPROVEMENT TF         2408         14,907,650         14,907,65           INVASIVE PLANT CONTROL TF         2030         43,652,906         43,652,90           JUV CRIME PREV/ERLY INT TF         2415         1,802,000         1,802,00           JUVENILE JUSTICE TRNG TF         2417         2,686,610         2,686,61           L/G HF-CT SALES TAX CL TF         2455         17,000,000         17,000,000	HIGHWAY SAFETY OPER TF	2009	243,111,959	778,367	243,890,326
INCIDENTAL TRUST FUND         2381         11,605,606         2,000,000         13,605,60           INDIGENT CRIM DEFENSE TF         2974         8,296,187         8,296,18           INLAND PROTECTION TF         2212         209,104,294         209,104,29           INSTITUTE ASSESSMENT TF         2380         3,144,690         3,144,69           INSURANCE REG TF         2393         123,368,888         123,368,88           INTERNAL IMPROVEMENT TF         2408         14,907,650         14,907,65           INVASIVE PLANT CONTROL TF         2030         43,652,906         43,652,90           JUV CRIME PREV/ERLY INT TF         2415         1,802,000         1,802,00           JUVENILE JUSTICE TRNG TF         2417         2,686,610         2,686,61           L/G HF-CT SALES TAX CL TF         2455         17,000,000         17,000,000	HOTEL AND RESTAURANT TF	2375	15,920,347		15,920,347
INDIGENT CRIM DEFENSE TF         2974         8,296,187         8,296,18           INLAND PROTECTION TF         2212         209,104,294         209,104,29           INSTITUTE ASSESSMENT TF         2380         3,144,690         3,144,69           INSURANCE REG TF         2393         123,368,888         123,368,88           INTERNAL IMPROVEMENT TF         2408         14,907,650         14,907,65           INVASIVE PLANT CONTROL TF         2030         43,652,906         43,652,90           JUV CRIME PREV/ERLY INT TF         2415         1,802,000         1,802,00           JUVENILE JUSTICE TRNG TF         2417         2,686,610         2,686,61           L/G HF-CT SALES TAX CL TF         2455         17,000,000         17,000,000	IFAS SUPPL RETIREMENT TF	2379	14,766		14,766
INLAND PROTECTION TF         2212         209,104,294         209,104,294           INSTITUTE ASSESSMENT TF         2380         3,144,690         3,144,69           INSURANCE REG TF         2393         123,368,888         123,368,88           INTERNAL IMPROVEMENT TF         2408         14,907,650         14,907,650           INVASIVE PLANT CONTROL TF         2030         43,652,906         43,652,90           JUV CRIME PREV/ERLY INT TF         2415         1,802,000         1,802,00           JUVENILE JUSTICE TRNG TF         2417         2,686,610         2,686,61           L/G HF-CT SALES TAX CL TF         2455         17,000,000         17,000,000	INCIDENTAL TRUST FUND	2381	11,605,606	2,000,000	13,605,606
INSTITUTE ASSESSMENT TF         2380         3,144,690         3,144,69           INSURANCE REG TF         2393         123,368,888         123,368,88           INTERNAL IMPROVEMENT TF         2408         14,907,650         14,907,650           INVASIVE PLANT CONTROL TF         2030         43,652,906         43,652,906           JUV CRIME PREV/ERLY INT TF         2415         1,802,000         1,802,000           JUVENILE JUSTICE TRNG TF         2417         2,686,610         2,686,61           L/G HF-CT SALES TAX CL TF         2455         17,000,000         17,000,000	INDIGENT CRIM DEFENSE TF	2974	8,296,187		8,296,187
INSURANCE REG TF         2393         123,368,888         123,368,88           INTERNAL IMPROVEMENT TF         2408         14,907,650         14,907,65           INVASIVE PLANT CONTROL TF         2030         43,652,906         43,652,90           JUV CRIME PREV/ERLY INT TF         2415         1,802,000         1,802,00           JUVENILE JUSTICE TRNG TF         2417         2,686,610         2,686,61           L/G HF-CT SALES TAX CL TF         2455         17,000,000         17,000,000	INLAND PROTECTION TF	2212	209,104,294		209,104,294
INSURANCE REG TF       2393       123,368,888       123,368,888         INTERNAL IMPROVEMENT TF       2408       14,907,650       14,907,65         INVASIVE PLANT CONTROL TF       2030       43,652,906       43,652,90         JUV CRIME PREV/ERLY INT TF       2415       1,802,000       1,802,00         JUVENILE JUSTICE TRNG TF       2417       2,686,610       2,686,61         L/G HF-CT SALES TAX CL TF       2455       17,000,000       17,000,000	INSTITUTE ASSESSMENT TF	2380	3,144,690		3,144,690
INVASIVE PLANT CONTROL TF         2030         43,652,906         43,652,90           JUV CRIME PREV/ERLY INT TF         2415         1,802,000         1,802,00           JUVENILE JUSTICE TRNG TF         2417         2,686,610         2,686,61           L/G HF-CT SALES TAX CL TF         2455         17,000,000         17,000,000	INSURANCE REG TF	2393	123,368,888		123,368,888
INVASIVE PLANT CONTROL TF         2030         43,652,906         43,652,90           JUV CRIME PREV/ERLY INT TF         2415         1,802,000         1,802,00           JUVENILE JUSTICE TRNG TF         2417         2,686,610         2,686,61           L/G HF-CT SALES TAX CL TF         2455         17,000,000         17,000,000					14,907,650
JUV CRIME PREV/ERLY INT TF       2415       1,802,000       1,802,000         JUVENILE JUSTICE TRNG TF       2417       2,686,610       2,686,61         L/G HF-CT SALES TAX CL TF       2455       17,000,000       17,000,000			43,652,906		43,652,906
JUVENILE JUSTICE TRNG TF         2417         2,686,610         2,686,61           L/G HF-CT SALES TAX CL TF         2455         17,000,000         17,000,000	JUV CRIME PREV/ERLY INT TF				1,802,000
L/G HF-CT SALES TAX CL TF 2455 17,000,000 17,000,000	JUVENILE JUSTICE TRNG TF				2,686,610
					17,000,000
[LAND ACQUISITION IF   2423   454,275,399    454,275,39	LAND ACQUISITION TF	2423	454,275,399		454,275,399
					22,767,314
					1,133,970
					12,385,004
					30,274,434
					255,944
				7,798.603	7,849,549

Augustou 10. Votos		STATE	<b>FEDERAL</b>	TOTAL
FUND NAME	FUND #	DOLLARS	DOLLARS	DOLLARS
LICENSE TAX COLLECTION TF	2452	21,500,000	7	21,500,000
LOCAL GOV HOUSING TF	2250	312,486,000		312,486,000
LOW INC HOME ENRGY ASST TF	2451		29,630,008	29,630,008
MARINE RESOURCES CONSV TF	2467	46,252,467	18,533,776	64,786,243
MARKET IMP WKG CAP TF	2473	3,281,589		3,281,589
MARKET TRADE SHOW TF	2466	180,000		180,000
MAT/CH HLTH BLOCK GRANT TF	2475	·	16,348,340	16,348,340
MEDIATION/ARBITRATION TF	2213	3,249,267		3,249,267
MEDICAL CARE TRUST FUND	2474	455,552,021	8,842,822,806	9,298,374,827
MEDICAL QLTY ASSURANCE TF	2352	53,851,957	259,199	54,111,156
MINERALS TRUST FUND	2499	5,147,176		5,147,176
MOTOR VEHICLE WARRANTY TF	2492	1,944,455		1,944,455
NON-GAME WILDLIFE TF	2504	8,681,788	5,456,432	14,138,220
NON-MANDATORY LAND RECL TF	2506	11,560,027		11,560,027
NURS STDNT LOAN FORGIVE TF	2505	3,350,159		3,350,159
OPERATING TRUST FUND	2510	75,783,588	421,333	76,204,921
OPERATIONS AND MAINT TF	2516	551,616,063	171,790,102	723,406,165
OPTIONAL RETIREMENT PRG TF	2517	165,076		165,076
ORG/TISSUE DONR ED/PROC TF	2509	374,858		374,858
PARI-MUTUEL WAGERING TF	2520	9,647,282		9,647,282
PERC TRUST FUND	2558	1,512,383		1,512,383
PERMIT FEE TRUST FUND	2526	11,765,902		11,765,902
PEST CONTROL TRUST FUND	2528	2,933,587		2,933,587
PHOSPHATE RESEARCH TF	2530	6,648,838		6,648,838
PLAN AND BUDGET SYSTEM TF	2535	4,934,905		4,934,905
PLANNING AND EVALUATION TF	2531	14,368,121	6,451,794	20,819,915
PLANT INDUSTRY TF	2507	6,046,373		6,046,373
POL/FIREMEN PREMIUM TAX TF	2532	757,385		757,385
PRETAX BENEFITS TRUST FUND	2570	1,447,620		1,447,620
PREVENT HLTH SVCS BL GR TF	2539		4,521,279	4,521,279
PRINCIPAL STATE SCHOOL TF	2543	84,700,000		84,700,000
PRIVATE INMATE WELFARE TF	2623	2,093,348		2,093,348
PROFESSIONAL REGULATION TF	2547	38,022,606	421,307	38,443,913
PROFESSIONAL SPORTS DEV TF	2551	2,750,000	·	2,750,000
PROJCTS/CONTRCTS/GRANTS TF	2552	1,581,354		1,581,354
PUB MEDICAL ASST TF	2565	506,420,000		506,420,000
PUBL FACILITIES FINANCE TF	2495	1,000,000		1,000,000
PUBLIC ED CO&DS TRUST FUND	2555	1,714,320,000		1,714,320,000
QUALITY LONG-TERM CARE TF	2126		1,000,000	1,000,000
QUARTER HORSE RACG PROM TF	2564	8,400		8,400
R-O-W ACQ/BRIDGE CONST TF	2586	383,035,724		383,035,724
RADIATION PROTECTION TF	2569	7,262,439	388,888	7,651,327
RAPE CRISIS PROGRAM TF	2089	917,000		917,000
RECORDS MANAGEMENT TF	2572	1,985,393		1,985,393
REFUGEE ASSISTANCE TF	2579		22,423,499	22,423,499
REGULATORY TRUST FUND	2573	41,010,383		41,010,383
RELOCATION & CONST TF	2584	2,053,000		2,053,000
RESIDENT PROTECTION TF	2522	776,720		776,720
RET HLTH INS SUBSIDY TF	2583	47,994		47,994
REVOLVING TRUST FUND	2600	1,000,000	3,854,386	4,854,386
SALTWTR PRODUCTS PROM TF	2609	1,271,251	. ,	1,271,251
SAVE OUR EVERGLADES TF	2221	105,865,833		105,865,833
SAVE THE MANATEE TF	2611	3,827,756		3,827,756
SCH/DIS & CC/DIS CO&DS TF	2612	130,000,000		130,000,000
			<u></u>	, ,

Adjusted for V		STATE	FEDERAL	TOTAL
FUND NAME	FUND #	DOLLARS	DOLLARS	DOLLARS
SHARED CO/STATE JUV DET TF	2685	90,655,494		90,655,494
SMALL CITIES COMM BLK GRNT	2109		42,280,613	42,280,613
SOCIAL SVCS BLK GRT TF	2639		164,918,137	164,918,137
SOLID WASTE MGMT TF	2644	17,664,949		17,664,949
SOPHOMORE LEVEL TEST TF	2646	148,162		148,162
SPEC EMPLOYMNT SECU ADM TF	2648	5,987,009		5,987,009
ST ST FIN ASSIST TF	2240	3,453,117		3,453,117
ST TRANSPORT (PRIMARY) TF	2540	5,079,256,491	1,735,877,830	6,815,134,321
STATE EMPLOYEES DIS INS TF	2671	79,560		79,560
STATE EMPLY HEALTH INS TF	2668	43,346,801		43,346,801
STATE EMPLY LIFE INS TF	2667	84,995		84,995
STATE GAME TRUST FUND	2672	55,390,536	9,696,830	65,087,366
STATE HOMES/VETERANS TF	2692	1,010,775	, ,	1,010,775
STATE HOUSING TF	2255	133,306,623		133,306,623
STATE PARK TRUST FUND	2675	68,502,548		68,502,548
STATE PERSONNEL SYSTEM TF	2678	48,037,440		48,037,440
STUDENT LOAN OPERATING TF	2397	1,470,000	43,636,021	45,106,021
SUPERVISION TRUST FUND	2696	55,039,385	, ,	55,039,385
SURPLUS PROPERTY REVOLV TF	2699	280,872		280,872
SUS CONCURRENCY TF	2682	5,400,000		5,400,000
TEACHER CERT EXAM TF	2727	2,453,093		2,453,093
TOBACCO SETTLEMENT TF	2122	423,195,000		423,195,000
TOLL FAC REVOLVING TF	2729	11,000,000		11,000,000
TOURISM PROMOTION TF	2722	20,818,458		20,818,458
TRANSPORT DISADVANTAGED TF	2731	119,254,923		119,254,923
TREASURY ADM/INVEST TF	2725	5,637,043		5,637,043
TRUST FUNDS (ADMIN FUNDS)	2732	297,412,967		297,412,967
TURNPIKE GEN RESERVE TF	2326	708,027,062		708,027,062
TURNPIKE RENEW/REPLACE TF	2324	78,740,653		78,740,653
U.S. CONTRIBUTIONS TF	2750		1,134,928,362	1,134,928,362
U.S. TRUST FUND	2738		93,627,089	93,627,089
UNCLAIMED PROPERTY TF	2007	4,159,642		4,159,642
VITICULTURE TRUST FUND	2773	307,800		307,800
WASTEWTR/STORMWTR REVOL TF	2661		92,699,737	92,699,737
WATER MANAGEMENT LANDS TF	2776	60,903,804		60,903,804
WATER PROTECT/SUSTAIN TF	2603	150,000,000		150,000,000
WATER QUALITY ASSURANCE TF	2780	98,128,284		98,128,284
WELFARE TRANSITION TF	2401	3,800,000	466,087,530	469,887,530
WIRELESS EMRGCY PHONE TF	2344	68,581,872		68,581,872
WORKERS' COMP ADMIN TF	2795	35,262,132	165,065	35,427,197
WORKERS'COMP SPEC DISAB TF	2798	1,786,055		1,786,055
WORKING CAPITAL TRUST FUND	2792	124,647,734		124,647,734
Total Trust Funds	•		18,986,883,862	38,952,231,502
General Revenue Fund	1000	26,472,630,053		26,472,630,053
Total All Funds		46 437 977 692	18,986,883,862	65,424,861,555
ו טומו הוו ו מוועס		-U,-U,-U,-U,-U,-U,-U,-U,-U,-U,-U,-U,-U,-	10,000,000,002	00,727,001,000

Issue	GENERAL	STATE TRUST	FEDERAL TRUST
15540	REVENUE	FUND	FUND
ADMINISTERED FUNDS			
HURRICANES 2004	141,681,130		
HURRICANE ASSISTANCE GRANTS	15,850,000		
STRENGTHENING DOMESTIC SECURITY			101,590,029
STATEWIDE SALARY INCREASES	9,506	3,418	
PROJECT ASPIRE REMEDIATION	4,872,889	656,000	
FLORIDA RETIREMENT SYSTEM CONTRIBUTION ADJUSTMENT	500,000		
STATE EMPLOYEES HEALTH INSURANCE DEFICIT		1,000,000	
ADMINISTERED FUNDS Total	162,913,525	1,659,418	101,590,029
AGENCY/HEALTH CARE ADMIN			
DOCUMENT MANAGEMENT SYSTEM		338,363	
CERTIFICATE OF NEED DATABASE CONSOLIDATION AND REWRITE		351,000	
CERTIFICATE OF NEED DATABAGE CONSCEIDATION AND REWRITE		331,000	
FINANCIAL ANALYSIS DATA ENTRY SYSTEM (FADES) REDESIGN		202,000	
ACCESS TO ELECTRONIC HEALTH RECORD INFORMATION	152,610		
ELECTRONIC MEDICAL RECORDS FEASIBILITY STUDY	128,000		128,000
ADMINISTRATION OF DRUG REBATE PROGRAM	0,000	84,998	84,998
MEDICAID REFORM	9,076,875	0-1,000	9,076,874
AGENCY/HEALTH CARE ADMIN Total	9,357,485	976,361	9,289,872
AGENCI/HEALTH CARE ADMIN Total	9,357,465	970,301	9,209,072
AGENCY/WORKFORCE INNOVATN			
TRANSFER FUNDS FROM SCHOOL READINESS SERVICES TO	200,000		32,839,545
EARLY LEARNING SERVICES - ADD	200,000		32,039,343
RESTORE TEMPORARY ASSISTANCE FOR NEEDY FAMILIES (TANF)			5,701,319
FUNDING FOR WORKFORCE SERVICES TO PRIOR YEAR'S			3,701,313
APPROPRIATION			
RESTORE TEMPORARY ASSISTANCE FOR NEEDY FAMILIES (TANF)			750,000
FUNDING FOR THE NON-CUSTODIAL PARENT PROGRAM			730,000
RESTORE TEMPORARY ASSISTANCE FOR NEEDY FAMILIES (TANF)			2,000,000
FUNDING FOR THE PASSPORT TO ECONOMIC PROGRESS PROGRAM			2,000,000
EXPAND TEMPORARY ASSISTANCE FOR NEEDY FAMILIES (TANF) FUNDING FOR THE NON-CUSTODIAL PARENT PROGRAM			666,000
WIA/NATIONAL EMERGENCY GRANT (NEG) FUNDS - CONTINUATION			26,790,588
OF HURRICANES 2004 FUNDING			
MILITARY FAMILIES PROGRAM	200,000		
AGENCY/WORKFORCE INNOVATN Total	400,000	0	68,747,452
AGRIC/CONSUMER SVCS/COMMR			
CONTINUATION OF HURRICANE BUDGET AMENDMENT ACS-029 -			582,000
OYSTER REEF RESTORATION			302,000
CONTINUATION OF HURRICANE BUDGET AMENDMENT ACS-033 -			15,703,382
HURRICANE DAMAGE FORESTRY RECOVERY			13,703,302
CONTINUATION OF HURRICANE BUDGET AMENDMENT ACS-034 -			4,894,400
HURRICANE DAMAGE WILDFIRE THREAT REDUCTION			4,004,400
REPLACEMENT INFORMATION EQUIPMENT SERVERS		337,043	74,516
REPLACEMENT OF MOTOR VEHICLES			74,510
		1,110,000	2 000 000
HURRICANES 2004	40.000		2,000,000
MEDIATE NON-REGULATED COMPLAINTS	10,060		
LAKE OKEECHOBEE RESTORATION		5,132,269	
TRANSFERS ONE FULL-TIME EQUIVALENT (FTE) TO THE OFFICE OF		17,200	
INSPECTOR GENERAL FROM DAIRY			
STAFFING AGRICULTURAL INTERDICTION STATIONS	9,690		
E-COMMERCE ONE-STOP PERMITTING		250,000	
LP GAS INSPECTORS COMPUTER REPLACEMENT		20,000	

Issue	GENERAL	STATE TRUST	FEDERAL TRUST
issue	REVENUE	FUND	FUND
BRIX ACID UNIT SYSTEMS		120,000	
RUGGEDIZED LAPTOPS		65,000	
SEAFOOD PROMOTION & ASSISTANCE PROGRAM		200,000	
IMPROVEMENT/REPAIRS TO THE LIVE OAK DIAGNOSTIC LABORATORY		137,000	
PERSONAL FIRE PROTECTION EQUIPMENT/ ESCAPE SHELTERS -		390,000	
REPLACEMENT MARKETING COMMODITIES AND VALUE ADDED AGRICULTURAL			250,000
PRODUCTS ASSISTANCE			
FARMERS MARKET NUTRITION PROGRAM		220,000	510,000
TREASURE COAST FOOD BANKS	175,000		
AGRICULTURAL MARKETING ORDERS - PEANUTS		175,000	
DOMESTIC MARIJUANA ERADICATION PROGRAM		375,000	
FEDERAL SUPPORT FOR CONSERVATION PLANS AND POLLUTION PREVENTION PROJECTS		400,000	1,220,520
FLORIDA SHRIMP PROMOTIONAL MARKETING PROGRAM		100,000	
FLORIDA AGRICULTURE PROMOTION CAMPAIGN	1,428,733		
FARM SHARE PROGRAM	300,000		
AQUACULTURE PROGRAM	598,699		
APIARY PEST CONTROL DEVELOPMENT	150,000	150,000	
WATER CONSERVATION PROGRAMS	500,000	.00,000	
HURRICANE DAMAGE - FOREST RECOVERY	000,000		6,000,000
MANAGEMENT OF CONSERVATION AND RECREATION LANDS		100,000	0,000,000
(CARL)		100,000	
AGRICULTURAL BEST MANAGEMENT PRACTICES DEVELOPMENT		6,300,000	
AND IMPLEMENTATION		0,300,000	
HARDLOCK COTTON RESEARCH-IFAS	300,000		
FFA LEADERSHIP	60,000		
SUPPORT FOR FOOD BANK	300,000		
EMERGENCY FOOD DISTRIBUTION PROGRAM	300,000		100.000
INDUSTRY SUPPORTED PROMOTIONAL ACTIVITIES		40.005	100,000
		13,865	
FLORIDA PROPANE GAS SAFETY, EDUCATION AND RESEARCH PROGRAM		148,000	
MOTOR VEHICLE REPAIR EDUCATION GRANTS		100,000	
FLORIDA CITRUS ARCHIVES	100,000		
FORESTRY WILDFIRE EQUIPMENT		500,000	
ERADICATION	15,800,000	11,317,771	27,117,771
CITRUS CANKER TREE COMPENSATION PROGRAM	1,800,000		
SHADE FLORIDA			1,800,000
AGRICULTURAL PRODUCTS DEALERS		19,976	· · · · · · · · · · · · · · · · · · ·
INFRASTRUCTURE PLANNING AND FUNDING SB 0444		7,500,000	
CODE CORRECTIONS		73,700	
SUPPORT FACILITIES		250,000	
LAND ACQUISITION		4,610,000	
MAINTENANCE AND REPAIR	1,754,000	89,800	
SPECIAL PURPOSE			
ļ	1,600,000	1,903,000	CO 252 500
AGRIC/CONSUMER SVCS/COMMR Total	24,886,182	42,124,624	60,252,589
BUSINESS/PROFESSIONAL REG		000.000	
REPLACEMENT OF MOTOR VEHICLES		236,000	
EMERGENCY GENERATOR TO MAINTAIN CRITICAL SERVICES FOR		120,000	
CUSTOMERS AT ALL TIMES			
SECURITY SYSTEM		250,000	
CONDOMINIUM DEVELOPMENT FILINGS		10,060	
STAFFING FOR CONDOMINIUM OMBUDSMAN OFFICE		26,883	
DOCUMENT MANAGEMENT		2,500,000	
PORTABLE DIGITAL ASSISTANTS FOR CONDUCTING INVESTIGATIONS AND INSPECTIONS	T	228,572	
HINVESTIGATIONS AND INSPECTIONS			

Issue	GENERAL	STATE TRUST	FEDERAL TRUST
10000	REVENUE	FUND	FUND
BUSINESS/PROFESSIONAL REG Total	0	3,371,515	0
CHILDREN & FAMILIES			
HURRICANES 2004	220,000		13,395,414
REDIRECT RECURRING APPROPRIATIONS TO NON-RECURRING -		3,741,071	35,420,898
ADD			
TRANSFER NON-RECURRING TANF FUNDS TO THE EXECUTIVE	500,000		
OFFICE OF THE GOVERNOR FOR THE COMMUNITY OUTREACH			
CRISIS COUNSELING PROJECT - ADD TRANSFER NON-RECURRING TANF FUNDS TO THE EXECUTIVE			(500,000)
OFFICE OF THE GOVERNOR FOR THE COMMUNITY OUTREACH			(500,000)
CRISIS COUNSELING PROJECT - DEDUCT			
REPLACE UNFUNDED BUDGET AUTHORITY IN COMMUNITY BASED	5,270,854		
CARE - ADD	0,210,001		
REPLACE ALCOHOL DRUG ABUSE AND MENTAL HEALTH TRUST	4,959,386		
FUND WITH GENERAL REVENUE - ADD	, ,		
MENTAL HEALTH REGULAR SERVICES CRISIS COUNSELING			6,457,656
GRANTS			
RESTORE AND REALIGN NONRECURRING TEMPORARY			16,941,548
ASSISTANCE FOR NEEDY FAMILIES FUNDING			
COMMUNITY BASED CARE - SHARED INSURANCE PROGRAM		3,000,000	
SHARED RISK PROGRAM		7,500,000	
LAW ENFORCEMENT STRATEGIES FOR PROTECTIVE	1,000,000		
INVESTIGATIONS			
REFUGEE	100,000		
DOMESTIC VIOLENCE SHELTERS AND TRANSITIONAL HOUSING	1,000,000	2,500,000	
CHILD WELFARE INITIATIVES	325,000	975,000	
ADULT MENTAL HEALTH	625,000	5,735,000	
CHILD MENTAL HEALTH	1,112,500	100,000	
CHILD SUBSTANCE ABUSE	75,000	800,000	
ADULT SUBSTANCE ABUSE	590,000	·	
INDEPENDENT LIVING	1,100,000		
GRANTS AND AIDS - FIXED CAPITAL OUTLAY	500,000		
CHILDREN & FAMILIES Total	17,377,740	24,351,071	71,715,516
CITRUS, DEPT OF INFORMATION TECHNOLOGY INFRASTRUCTURE REPLACEMENT		92,000	
INFORMATION TECHNOLOGY INFRASTRUCTURE REPLACEMENT		83,000	
COMMUNITY AFFAIRS,DEPT OF HURRICANES 2004		107,676,176	974,006,549
STAFF FOR IMPLEMENTATION OF BUILDING SECURITY INITIATIVE		2,786	314,000,049
STAFF FOR IMPLEMENTATION OF BUILDING SECURITY INITIATIVE		2,700	
IT CONVERSION OF OPS TO FTE		8,358	
DIVISION OF COMMUNITY PLANNING TECHNICAL AND PLANNING	500,000	1,600,000	
ASSISTANCE	,	1,000,000	
REGIONAL PLANNING COUNCILS	3,000,000		
TRANSFER OF UNOBLIGATED CASH TO THE EMERGENCY		4,940,000	
MANAGEMENT PREPAREDNESS AND ASSISTANCE TRUST FUND			
FLORIDA BUILDING CODE OUTREACH		388,084	
HURRICANE SHELTER RETROFITS		3,000,000	
FEDERAL DECLARED DISASTER FUNDING		21,519,139	160,149,833
PRE-DISASTER MITIGATION PROGRAM		,2.0,.00	8,200,000
RESIDENTIAL CONSTRUCTION MITIGATION PROGRAM		6,940,725	=,=00,000
FRONT PORCH FLORIDA INITIATIVE	3,000,000	-,- :-,: =0	
	3,333,000		

Issue	GENERAL REVENUE	STATE TRUST FUND	FEDERAL TRUST FUND
GRANT FUNDING FROM THE NATIONAL OCEANIC AND		249,000	
ATMOSPHERIC ADMINISTRATION-WATERFRONTS FLORIDA			
PROGRAM SPRINGS PROTECTION INITIATIVE		190,000	
COMMUNITY DEVELOPMENT BLOCK GRANT 2004 EVENTS -		190,000	1,151,944
HOUSING AND URBAN DEVELOPMENT SUPPLEMENTAL FUNDS			1,131,944
2005-2006 SUPPLEMENTAL SB360 PLANNING AND TECHNICAL ASSISTANCE		3,000,000	
2005-2006 SUPPLEMENTAL SB360 CENTURY COMMISSION		250,000	
2005-2006 SUPPLEMENTAL SB360 LCIR IMPACT FEE TASK FORCE		50,000	
2005-2006 SUPPLEMENTAL SB360 TF TO GRANTS DONATIONS TF	3,350,000		
GRANTS AND AIDS - FIXED CAPITAL OUTLAY	3,000,000	6,000,000	45,142,131
HURRICANE HOUSING RECOVERY - LOCAL GOVERNMENT HOUSING TRUST FUND		250,000,000	
LAND ACQUISITION		66,000,000	
COMMUNITY AFFAIRS,DEPT OF Total	12,850,000	471,814,268	1,188,650,457
CORRECTIONS, DEPT OF			
REPLACEMENT OF MOTOR VEHICLES	200,000		
INCREASE IN CRIMINAL JUSTICE ESTIMATING CONFERENCE INMATE POPULATION	2,168,373		
LOWELL ANNEX COMPOUND	25,150		
SANTA ROSA ANNEX SUPPORT COSTS	578,328		
TAYLOR WORK CAMP SUPPORT COSTS	125,669		
RECEPTION AND MEDICAL CENTER WORK CAMP SUPPORT COSTS	120,639		
WASHINGTON ANNEX SUPPORT COSTS	601,210		
PANAMA CITY NON-SECURE RESIDENTIAL SUBSTANCE ABUSE TREATMENT BEDS	235,000		
BRIDGES OF AMERICA POST-RELEASE TRANSITIONAL HOUSING PROGRAM	400,000		
PROJECT RECONNECT THE HABITUAL MISDEMEANOR OFFENDER PROGRAM	150,000		
FAMILY CRISIS CENTER FOR FAMILIES	100,000		
PHOENIX HOUSE	150,000		
REINVEST IN PRISON EDUCATION AND PROGRAMS - HORIZON COMMUNITIES IN PRISON	140,000		
ENHANCED COMMUNITY SUBSTANCE ABUSE TREATMENT	600,000		
HB 1877 - JESSICA LUNSFORD ACT	134,034		
SUPPLEMENTAL APPROPRIATIONS	3,169,530		
INCREASED CAPACITY	17,358,010		2,566,990
CORRECTIONS, DEPT OF Total	26,255,943	0	2,566,990
EDUCATION, DEPT OF			
SCHOOL DISTRICT HURRICANE RELIEF ALLOCATION	3,904,188		
REIMBURSE COMMUNITY COLLEGE HURRICANE DEDUCTIBLE	5,209,774		
COMMUNITY COLLEGE HURRICANE RECOVERY ALLOCATION	2,633,074		
FUNDING CURRENT YEAR ENROLLMENT		125,000	
FLORIDA HOLOCAUST MUSEUM	200,000		
MEDICAL TRAINING SIMULATION LAB	474,999		
GIRL SCOUTS OF FLORIDA	200,000		
BIG BROTHERS BIG SISTERS	360,000		
BEST BUDDIES	200,000		
EXCELLENT TEACHING PROGRAM		8,200,000	
TAKE STOCK IN CHILDREN	500,000		

	Issue	GENERAL	STATE TRUST	FEDERAL TRUST
		REVENUE	FUND	FUND
	ESTORE PRIOR YEAR REDUCTIONS FOR MEDICAID PHYSICIAN	2,225,000		
	PPER PAYMENT LIMIT REVISIONS		200,000	
	LIENT REHABILITATION INFORMATION SYSTEM		200,000	440,000
	APTOPS FOR THE UPDATE AND REPLACEMENT OF THE CRIS YSTEM			110,000
_	INOVATIVE READING PILOT PROGRAM	1,500,000		
	LORIDA SPACE AUTHORITY STUDENT LAUNCH PROGRAM	200,000		
	RANGE COUNTY YMCA PROJECT FYT	325,000		
	OLOCAUST MEMORIAL	50,000		
	OLOCAUST TEACHER TRAINING	150,000		
	LORIDA STATE ALLIANCE OF YMCAS	1,500,000		
	LORIDA COUNCIL ON ECONOMIC EDUCATION	500,000		
	/EB-BASED INSTRUCTION PROGRAM - NORTHEAST FLORIDA	1,000,000		
	DUCATION CONSORTIUM	1,000,000		
	UNSHINE STATE SCHOLARS PROGRAM	50,000		
	EW WORLD SCHOOL OF THE ARTS	200,000		
	OOD SERVICE INDUSTRY SCHOOL-TO-CAREER TRANSITION	500,000		
	ROGRAM	333,333		
	ISTRICT COST DIFFERENTIAL (DCD) TRANSITION SUPPLEMENT	22,700,000		
	` ,			
T/	AKE STOCK IN CHILDREN	1,000,000		
G	OVERNOR'S MENTORING INITIATIVE	875,000		
PI	UBLIC STUDENT ASSISTANCE GRANT	3,027,364		
PI	RIVATE STUDENT ASSISTANCE GRANT	972,637		
Al	PPLIED TECHNOLOGY CENTER AT DAYTONA BEACH COMMUNITY	500,000		
C	OLLEGE			
C	APITALIZATION INCENTIVE PROGRAM	9,300,000	700,000	
	APITALIZATION INCENTIVE PROGRAM SUCCEED, FLORIDA -	5,000,000		
	EACHING			
	APITALIZATION INCENTIVE PROGRAM SUCCEED, FLORIDA -		5,000,000	
	URSING	050.000	450.000	
	AINT JOHNS RIVER CENTER FOR PERFORMING ARTS	350,000	150,000	
	ORTH FLORIDA OPERATIONAL SUPPORT	75.000	100,000	
	LORIDA KEYS OPERATIONAL SUPPORT	75,000	100,000	
	ANTA FE KEYSTONE PROJECT		175,000	
	IFORMATION TECHONOLOGY CAREER TRAINING PROGRAM AT ANTA FE		100,000	
	IDIAN RIVER PUBLIC SAFETY/ HOMELAND SECURITY TRAINING		500,000	
	ROGRAM		500,000	
	IAMI DADE COLLEGE FLORIDA CENTER FOR LITERARY ARTS	50,000	50,000	
	RITICAL JOBS/SUCCEED, FLORIDA- CAREER PATHS	1,293,250	4,706,750	
	LORIDA HOLOCAUST MUSEUM	160,000	1,7 00,7 00	
	/A - READING INITIATIVES	10,000,000		
	RTS FOR A COMPLETE EDUCATION	100,000		
	ROGRAM CHALLENGE GRANTS - COMMUNITY COLLEGES	37,736,481		
	ESTORE NONRECURRING FOR PANHANDLE AREA EDUCATION	1,000,000		
	ONSORTIUM	1,000,000		
	ISTRICT LOTTERY AND SCHOOL RECOGNITION PROGRAM		67,267,849	
	TERLING COUNCIL - TCC	320,000	- , - ,	
	OINFORMATICS CURRICULUM	250,000		
	PPLETON MUSEUM	260,000		
	XPANSION PLANNING - POLK CC	1,000,000		
	EARNING GATEWAY - MANATEE CC	500,000		
	RANSFER TO PECO TRUST FUND	71,650,000		
	UPPLEMENTAL APPROPRIATIONS	.,,,,,,,,	41,650,000	
	AINTENANCE AND REPAIR		228,100,000	
	DUCATION CAPITAL PROJECTS	69,348,139	726,422,927	
1	NIVERSITY HURRICANE RECOVERY ALLOCATION	900,000	0,,	

Issue	GENERAL REVENUE	STATE TRUST FUND	FEDERAL TRUST FUND
RESEARCH AND EXTENSION	610,825	1 0112	I GIND
CHALLENGE GRANTS PROGRAMS	44,504,628	4,958,754	
FUND SHIFT:NON-RECURRING CHALLENGE GRANTS	187,632	1,541,246	
FLORIDA GULF COAST UNIVERSITY ENGINEERING SCHOOL	99,239	,- , -	
FIU COLOMBIAN STUDIES INSTITUTE - COLOMBIAN DIASPORA	50,000		
FIU URBAN READING RESEARCH LITERACY CENTER	50,000		
NEW COLLEGE ACADEMIC TECHNOLOGY ENHANCEMENTS	550,000		
USF SCIENCES CENTER INSTITUTE OF SPORTS MEDICINE AND ATHLETIC TREATMENT	500,000		
UWF FORT WALTON OPERATIONS - COMBS PROJECT	500,000		
FIU LIFE SCIENCES INITIATIVE	376,554		
FAMU MINORITY TEACHER TRAINING CONSORTIUM	150,000		
ROLE MODELS - FAMU	1,000,000		
ALZHEIMER'S RESEARCH - UF	500,000		
FEASIBILITY STUDY FOR AN EDUCATION PROGRAM FOR FOREIGN			
TRAINED DENTISTS	,		
21ST CENTURY TEACHING AND LEARNING INITIATIVE - USF	500,000		
INSTITUTE FOR HUMAN AND MACHINE COGNITION - UWF	500,000		
IFAS CATTLE FEED EFFICIENCY/ NUTRIENT MANAGEMENT	250,000		
IFAS AGRICULTURAL AWARENESS PROGRAM	250,000		
ENHANCEMENT FUNDS - FLORIDA STATE UNIVERSITY	6,500,000		
PARKINSON'S RESEARCH - UF	300,000		
RESTORE PRIOR YEAR REDUCTIONS FOR MEDICAID PHYSICIAN UPPER PAYMENT LIMIT REVISIONS	571,122		
FLORIDA OFFICE FOR CIVIL RIGHTS AGREEMENT	1,500,000		
CAPITALIZATION INCENTIVE PROGRAM	5,000,000		
EDUCATION, DEPT OF Total	324,849,906	1,090,047,526	110,000
ELDER AFFAIRS, DEPT OF INFORMATION TECHNOLOGY INFRASTRUCTURE REPLACEMENT	291,000		
HURRICANES 2004			7,720,000
COMPREHENSIVE ASSESSMENT AND REVIEW OF LONG TERM CARE SERVICES	38,982		116,948
LONG-TERM CARE COMMUNITY DIVERSION PILOT PROGRAM	5,400		5,400
INFORMATION SYSTEMS SECURITY UPGRADE	35,000		,
LOCAL SERVICE PROGRAMS	3,496,249	207,500	
ALZHEIMER'S DISEASE PROJECTS/ SERVICES	0, 100,2 10	708,500	
ELDER AFFAIRS, DEPT OF Total	3,866,631	916,000	7,842,348
ELDER AFFAIRS, DEFT OF Total	3,000,031	910,000	7,042,340
ENVIR PROTECTION, DEPT OF			
TRANSFER TO DEPARTMENT OF TRANSPORTATION FOR LITTER PREVENTION GRANTS		846,000	
REPLACEMENT OF MOTOR VEHICLES		1,016,000	-
ADDITIONAL SUPPORT FOR BEACHES AND COASTAL SYSTEMS	300,000	1,010,000	
OUTSOURCING FOR EXPERT COUNSEL AND LITIGATION SUPPORT	-	2,387,500	
DEVELOP WATER CONSERVATION GUIDANCE DOCUMENT		250,000	
STATIONARY AND MOBILE HYDROGEN FUEL CELL PROJECTS	815,725	200,000	
TOTAL MAXIMUM DAILY LOAD DEVELOPMENT	010,720	5,000,000	
WATER PROJECT STAFFING			-
		28,952	1 404 700
FEMA REIMBURSEMENT FOF HURRICANE RECOVERY EXPENDITURES			1,131,783
EVERGLADES RADIO NETWORK - PROGRAMMING UPDATES			300,000
OVERSIGHT MANAGEMENT OF BOARD OF TRUSTEES' LAND		400,000	
STAFFING FOR NEW AND EXPANDED FLORIDA STATE PARKS		398,760	
·			

Adjusted for veloes and Supp			
Issue	GENERAL REVENUE	STATE TRUST FUND	FEDERAL TRUST FUND
TRANSFER TO ECOSYSTEM MANAGEMENT AND RESTORATION	80,785,583	FOND	FUND
TRUST FUND - WATER PROJECTS	00,700,000		
OCEANS INITIATIVE		1,000,000	
EFFICIENT TRANSPORTATION DECISION MAKING (ETDM) PROCESS		100,000	
IMPLEMENT 2005 SENATE BILL 360 - GROWTH	100,000,000		
MANAGEMENT/INFRASTRUCTURE FUNDING	, ,		
ENVIRONMENTAL PROJECTS	70,762,200	448,044,136	174,658,326
GRANTS AND AIDS - FIXED CAPITAL OUTLAY		43,687,396	9,278,004
SUPPLEMENTAL APPROPRIATIONS		200,000,000	
LAND ACQUISITION		278,000,000	5,000,000
MAINTENANCE AND REPAIR		16,228,400	
SPECIAL PURPOSE	7,000,000	21,001,213	6,782,810
ENVIR PROTECTION, DEPT OF Total	259,663,508	1,018,388,357	197,150,923
FINANCIAL SERVICES			
REAPPROVAL OF BUDGET AMENDMENT FOR ARTICLE V		17,000	
LEGISLATION		17,000	
REPLACEMENT OF INFORMATION TECHNOLOGY EQUIPMENT FOR		131,856	
EXAMINERS		101,000	
ADDITIONAL INFORMATION TECHNOLOGY EQUIPMENT		82,000	
REPLACEMENT OF LABORATORY INSTRUMENTATION		188,510	
UTILIZATION OF CLASS ACTION SETTLEMENTS TO EXPAND		216,000	
CONSUMER OUTREACH PROGRAM		_ : 5,555	
UTILIZATION OF CLASS ACTION SETTLEMENTS TO CONTINUE EXAMINER TRAINING		260,000	
PROFESSIONAL RESOURCES REQUIRED FOR LITIGATION		5,030	
PROFESSIONAL RESOURCES REQUIRED FOR LITIGATION -		5,030	
FUNERAL AND CEMETERY		0,000	
PROSECUTE INSURANCE FRAUD		10,060	
STAFFING/WORKLOAD - LAW ENFORCEMENT PERSONNEL -		245,266	
GENERAL INSURANCE FRAUD		_ :0,_00	
STAFFING/WORKLOAD - LAW ENFORCEMENT PERSONNEL -		100,926	
WORKERS' COMPENSATION INSURANCE FRAUD		,	
STAFFING/WORKLOAD - NOTICE OF FIRST INJURY AND CLAIM		10,060	
COST REPORTING			
STAFFING/WORKLOAD - MEDICAL BILL PAYMENTS AND REPORTING		23,650	
SMALL EMPLOYER HEALTH INSURANCE RATE DATA COLLECTION		415,000	
SYSTEM			
LICENSING ENFORCEMENT SYSTEM		800,000	
INVESTIGATOR SAFETY EQUIPMENT UPGRADE		252,167	
MAINTENANCE AND REPAIR		388,605	
FINANCIAL SERVICES Total	0	3,151,160	0
FISH/WILDLIFE CONSERV COMM	+		
REPLACEMENT EQUIPMENT - LAW ENFORCEMENT AIRCRAFT		3,000,000	
LAW ENFORCEMENT REPLACEMENT UNIFORMS AND PROTECTIVE		476,734	
OUTERWEAR		·	
EXPANDED MANAGEMENT AREA PROGRAM NEEDS ON CONSERVATION AND RECREATIONAL LANDS (CARL)		595,139	
MITIGATION PARK IMPROVEMENTS		261,560	
CO-LOCATE LAW ENFORCEMENT DISPATCH CENTERS		366,745	
STONE CRAB TRAP LIMITATIONS PROGRAM		25,000	
RESOURCE MANAGEMENT ON WATER MANAGEMENT DISTRICT		27,877	
OWNED LANDS		<u> </u>	
NATURAL RESOURCE MANAGEMENT AND PUBLIC RECREATION		157,044	
PROGRAMS			
LAW ENFORCEMENT OPERATIONS		600,000	

Issue	GENERAL REVENUE	STATE TRUST FUND	FEDERAL TRUST FUND
OFFICE OF BOATING AND WATERWAYS	REVENSE	16,725	TORB
OCEANS INITIATIVE AND MARINE RESEARCH	2,000,000	,	
FLORIDA MARINE RESEARCH INSTITUTE - HARMFUL ALGAL BLOOM	500,000		
LAW ENFORCEMENT - WATER MANAGEMENT DISTRICT CONTRACT		54,214	
ENVIRONMENTAL PROJECTS		300,000	300,000
GRANTS AND AIDS - FIXED CAPITAL OUTLAY		3,250,000	3,571,500
LAND ACQUISITION		9,500,000	, ,
MAINTENANCE AND REPAIR		307,619	
SPECIAL PURPOSE	5,000,000	404,861	
SECTIONS IN THE BACK OF THE GENERAL APPROPRIATIONS ACT (GAA)		297,280	
ISH/WILDLIFE CONSERV COMM Total	7,500,000	19,640,798	3,871,500
ACKEDIA DE EXECUTIVE OFFICE			
GOVERNOR, EXECUTIVE OFFICE	222.222		
DOCUMENT IMAGING	300,000		
CONTINGENT - DISCRETIONARY	10,000	500,000	
CRISIS COUNSELING INDUSTRIES CRITICAL TO FLORIDA'S ECONOMY	1,500,000	500,000	
ECONOMIC DEVELOPMENT TOOLS	200,000	4 976 950	 
ECONOMIC DEVELOPMENT PROGRAM ACCOUNTABILITY	21,505,000 250,000	4,876,250 250,000	
MONITORING	250,000	250,000	
GRANTS AND AIDS - ENTERPRISE FLORIDA PROGRAM	7,600,000		
GRANTS AND AIDS - FLORIDA COMMISSION ON TOURISM	4,400,000	2,000,000	
GRANTS AND AIDS - PROFESSIONAL SPORTS DEVELOPMENT	1,100,000	250,000	
GRANTS AND AIDS - BROWNFIELD REDEVELOPMENT PROJECT	825,000	206,250	
GRANTS AND AIDS - MILITARY BASE PROTECTION	4,400,000		
G/A BLACK BUSINESS INVESTMENT BOARD	1,695,000		
GRANTS AND AIDS - FLORIDA SPACE AUTHORITY	2,900,000		
RURAL COMMUNITY DEVELOPMENT	400,000	900,000	
QUICK ACTION CLOSING FUND	10,000,000	·	
INTERNATIONAL PROGRAM ADDITIONAL FUNDING	850,000		
LIFE SCIENCE INDUSTRY ENHANCEMENT AND PROMOTION	2,750,000		
FLORIDA SMALL BUSINESS DEVELOPMENT NETWORK	500,000		
ECONOMIC DEVELOPMENT INITIATIVES	2,620,000		
FILM AND ENTERTAINMENT SB 2600	10,653,296		
GRANTS AND AIDS - FIXED CAPITAL OUTLAY	5,700,000	4,000,000	
GOVERNOR, EXECUTIVE OFFICE Total	79,058,296	12,982,500	0
IEALTH, DEPT OF			
REPLACEMENT OF MOTOR VEHICLES		404,540	
ADDITIONAL EQUIPMENT - MOTOR VEHICLES		146,870	
INFORMATION TECHNOLOGY INFRASTRUCTURE		4,265,906	
NEWBORN SCREENING AND HEARING TESTING	İ		5,070,010
DEPARTMENT OF HEALTH SPECIAL PROJECTS	5,780,000	625,000	
EPILEPSY SERVICES PROGRAM	150,000	150,000	
RESTORE AHEC FUNDING	7,322,789		
RECURRING FUNDS FOR CHILDREN'S MEDICAL SERVICES PROGRAMS	3,000,000		
PROVIDE TEMPORARY ASSISTANCE TO NEEDY FAMILIES (TANF) FUNDING			8,871,588
LOCAL HEALTH COUNCILS		744,000	
MAINTENANCE AND REPAIR	2,016,337		
SPECIAL PURPOSE	12,500,000	15,403,800	
IEALTH, DEPT OF Total	30,769,126	21,740,116	13,941,598

Issue	GENERAL	STATE TRUST	FEDERAL TRUST
	REVENUE	FUND	FUND
HIWAY SAFETY/MTR VEH, DEPT			
TRANSFER THE COMPLIANCE AND ENFORCEMENT SERVICE TO		645,000	
THE VEHICLE AND VESSEL TITLE AND REGISTRATION SERVICE			
TRANSFER THE MOTOR CARRIER COMPLIANCE SERVICE TO THE		80,000	
VEHICLE AND VESSEL TITLE AND REGISTRATION SERVICE		,	
ADDITIONAL TROOPER EQUIPMENT FOR THE FLORIDA HIGHWAY		1,082,261	
PATROL			
REPLACEMENT OF MOTOR VEHICLES		3,880,800	
PROVIDE CUSTOMER SERVICE ENHANCEMENTS FOR DRIVER LICENSE FIELD OPERATIONS		1,106,908	
OCCUPANCY EXPENSES FOR CAPE CORAL, LEE COUNTY, DRIVER		29,316	
LICENSE OFFICE		205.000	
ENHANCE MOTORCYCLE SAFETY EDUCATION PROGRAM		225,000	
REMIT BACKGROUND CHECKS FEES FOR UNIFORM PORTS CREDENTIAL CARD APPLICANTS		376,000	
FLORIDA LICENSING ON WHEELS		437,700	
UPGRADE DEPARTMENT DISASTER RECOVERY SYSTEM		145,000	
ELECTRONIC TITLE STORAGE AND RETRIEVAL		219,058	
DIGITAL STORAGE AND RETRIEVAL OF DRIVER LICENSE RECORD		36,000	
DOCUMENTATION		30,000	
OFFICE SPACE		437,500	
MAINTENANCE AND REPAIR		4,993,127	
HIWAY SAFETY/MTR VEH, DEPT Total	0	13,693,670	0
		, ,	
JUSTICE ADMINISTRATION			
INFORMATION TECHNOLOGY INFRASTRUCTURE REPLACEMENT		75,200	
REPLACEMENT EQUIPMENT		199,690	30,400
REPLACEMENT OF MOTOR VEHICLES		922,178	400,640
ADDITIONAL EQUIPMENT		166,974	16,000
ADDITIONAL EQUIPMENT - MOTOR VEHICLES		482,086	22,768
EARLY CASE RESOLUTION DIVISION	35,274		
INVESTIGATIVE SUPPORT COSTS			13,797
ENHANCED OTHER PERSONAL SERVICES		479,789	
HOMICIDE INVESTIGATION TEAM		17,193	
IMPLEMENTATION OF DOMESTIC VIOLENCE UNIT	64,868		
GUARDIAN AD LITEM WORKLOAD	1,000,000		
METHAMPHETAMINE TASK FORCE ENHANCED PROSECUTION	102,246		
INCREASED CURRENT CHILD SUPPORT PROGRAM		49,436	
MAXIMIZE USE OF INDIGENT CRIMINAL DEFENSE TRUST FUNDS FOR OPERATING EXPENDITURES		2,065,297	
MAXIMIZE USE OF TRUST FUND REVENUES FOR OPERATING		173,500	
EXPENDITURES POSTCONVICTION CAPITAL COLLATERAL CASES - REGISTRY	800,000		
ATTORNEYS			
JUSTICE ADMINISTRATION Total	2,002,388	4,631,343	483,605
JUVENILE JUSTICE, DEPT OF			
JUVENILE ACCOUNTABILITY & INCENTIVE BLOCK GRANT (JAIBG) -	1,693,855		
TRANSFER TO GENERAL REVENUE  VIOLENT OFFENDER INCARCERATION/ TRUTH IN SENTENCING (VOI/TIS) SUBSTANCE ABUSE - TRANSFER TO GENERAL REVENUE	4,000,000		
HINGSHIPE HIGTIGE BELINGHENOV BREVENTION (LIBER)	600,000		
JUVENILE JUSTICE DELINQUENCY PREVENTION (JJDFP) CHALLENGE GRANT - TRANSFER FROM GRANTS & DONATIONS TRUST FUND			

Adjusted for verbes and Supp			
Issue	GENERAL REVENUE	STATE TRUST FUND	FEDERAL TRUST FUND
INCREASE POLK COUNTY BOOT CAMP PER DIEM	200,000	TOND	TOND
GUYS PROGRAM EXPANSION - THE GROVE COUNSELING CENTER	335,000		
(SEMINOLE COUNTY)	,		
VILLAGE INN FOR GIRLS	300,000		
PROJECT CRAFT	350,000		
SEMINOLE COUNTY JUVENILE DRUG COURT	280,000		
PACE PRE-TEEN PROGRAM	500,000		
GRANTS FOR FISCALLY CONSTRAINED COUNTIES - DETENTION CENTER COSTS	5,529,581		
EMPLOYMENT BACKGROUND SCREENING ENHANCEMENTS	86,407		
GRANTS AND AIDS - FIXED CAPITAL OUTLAY	258,000		
MAINTENANCE AND REPAIR	1,343,452		
JUVENILE JUSTICE, DEPT OF Total	15,576,295	0	0
JOVENILE JUSTICE, DEFT OF Total	15,576,295	<u> </u>	0
LAW ENFORCEMENT, DEPT OF			
FLORIDA CRIME INFORMATION CENTER QUALITY AUDITS		67,590	
IMPROVE MISSING CHILDREN RESPONSE	440,000	49,830	
COMBATTING PHARMACEUTICAL DRUG ABUSE AND FRAUD	118,806		
NEW FORENSIC SCIENTISTS FOR GROWING CASELOAD	100,600		
REIMBURSEMENT TO LAFAYETTE COUNTY FOR THE BACK PAY OF	64,145		
THE FORMER SHERIFF	050.000		
ALZHEIMERS SAFE RETURN PROJECT (STATEWIDE)	250,000		
JESSICA LUNSFORD ACT REGISTRATION OF HIGH RISK	692,270		
OFFENDERS - HOUSE BILL 1877	500,000		
MAINTENANCE AND REPAIR	500,000	447.400	
LAW ENFORCEMENT, DEPT OF Total	1,725,821	117,420	0
LEGAL AFFAIRO/ATTV OFNERAL			
LEGAL AFFAIRS/ATTY GENERAL			
OFFICE OF THE ATTORNEY GENERAL CYBERCRIME UNIT		72,683	
WORKLOAD-MEDICAID FRAUD CONTROL		211,323	633,968
MEDICAID FRAUD SURVEILLANCE EQUIPMENT		10,567	31,703
MULTI-AGENCY CONSUMER EDUCATION AND PUBLIC AWARENESS ADVERTISING CAMPAIGN FROM NATIONWIDE LEGAL SETTLEMENT		3,000,000	
INCREASE SERVICES FOR VICTIMS OF SEXUAL ASSAULT	400,000		
LEGAL AFFAIRS/ATTY GENERAL Total	400,000	3,294,573	665,671
	,	•	,
LEGISLATIVE BRANCH			
SB 360 - INFRASTRUCTURE PLANNING AND FUNDING		50,000	
		,	
LOTTERY, DEPARTMENT OF THE			
INFORMATION TECHNOLOGY INFRASTRUCTURE REPLACEMENT		35,161	
DEDI A CEMENT FOLUDMENT		00.000	
REPLACEMENT EQUIPMENT WINDOWS SERVER CONSOLIDATION AND TERMINAL SERVICES		26,800	
WINDOWS SERVER CONSOLIDATION AND TERMINAL SERVICES		90,000	
LOTTERY, DEPARTMENT OF THE Total	0	151,961	0
MANAGEMENT SRVCS, DEPT OF			
CONTINUE DISASTER RECOVERY SERVICES		456,468	
OPERATE AND MAINTAIN THE MYFLORIDA.COM INTERNET PORTAL	363,000		
CONTINUATION FUNDING FOR COMPLIANCE WITH THE HEALTH	87,000		
INSURANCE PORTABILITY AND ACCOUNTABILITY ACT HIPPA	·		
STATEWIDE PURCHASING SUBSYSTEM CONTINUATION		1,369,831	
SAFER SYSTEM CONTRACTUAL LIABILITY	529,214	1,508,651	_
ESTABLISH PRIVATE PRISON MONITORING			
ESTABLISH FRIVATE PRISON WONTORING	100,000		

Adjusted for veloes and Supp		OTATE TRUCT	EEDERAL TRUCT
Issue	GENERAL REVENUE	STATE TRUST FUND	FEDERAL TRUST FUND
ESTABLISH VENDOR PAYMENT CATEGORY FOR E-PROCUREMENT	REVENSE	15,457,000	TOND
SYSTEM (MFMP) CONTRACT			
ESTABLISH TENANT IMPROVEMENT ALLOWANCE CATEGORY FOR		1,629,130	
PRIVATE SECTOR LEASE SPACE			
SUNCOM THIRD PARTY MONITOR		450,000	
LEGAL FEES FOR ADMINISTERING THE SPECIAL PAY PLAN FOR		100,000	
LEAVE BALANCES			
CITY OF MIAMI BEACH - PROJECT MANAGEMENT SERVICES	139,239		
INTERIOR REFURBISHMENT OF LEASE SPACE IN THE FLORIDA		1,397,385	
FACILITIES POOL			
SCHEDULED MAINTENANCE - STATE AIRCRAFT	71,000		
PURCHASE OF AIRCRAFT	3,188,193		
STATE EMPLOYEE HEALTH INSURANCE EDUCATION AND		1,000,000	
AWARENESS CAMPAIGN		4 700 000	
OFFICE SPACE		1,700,000	
CODE CORRECTIONS	4 400 005	857,353	
MAINTENANCE AND REPAIR	1,190,305	7,349,177	
MANAGEMENT SRVCS, DEPT OF Total	5,667,951	31,766,344	0
MILITARY AFFAIRS DERT OF			
MILITARY AFFAIRS, DEPT OF  INFORMATION TECHNOLOGY INFRASTRUCTURE REPLACEMENT	192,244	71,030	28,054
INFORMATION TECHNOLOGY INFRASTRUCTURE REPLACEMENT	192,244	71,030	20,034
REPLACEMENT EQUIPMENT			93,500
ADDITIONAL EQUIPMENT			353,750
ADDITIONAL EQUIPMENT - MOTOR VEHICLE FOR CAMP BLANDING		78,000	000,700
ABBITIONAL EQUITMENT MOTOR VEHICLE FOR GAWIII BEAUBING		70,000	
ADDITIONAL EQUIPMENT - BODY ARMOR	100,000		
CONTRACT LABOR FOR CAMP BLANDING	,	64,600	
FEDERAL/STATE COOPERATIVE AGREEMENT SUPPORT		.,,,,,,,,	106,873
INTEGRATED EMERGENCY OPERATIONS MANAGEMENT	738,550		
INFORMATION SYSTEM	. 55,555		
FORWARD MARCH PROGRAM	500,000	1,550,000	
ABOUT FACE PROGRAM	750,000	2,250,000	
STATE ACTIVE DUTY WORKER COMPENSATION	100,000	, ,	
MINOR REPAIRS TO CAMP BLANDING STRUCTURES	100,000	230,000	
LIFE INSURANCE PREMIUM REIMBURSEMENT FOR NATIONAL	2,815,090		
GUARD MEMBERS	2,010,000		
FAMILY READINESS PROGRAM/MILITARY	5,000,000		
MAINTENANCE AND REPAIR	7,295,000		
MILITARY AFFAIRS, DEPT OF Total	17,490,884	4,243,630	582,177
	, ,	, ,	· · · · · · · · · · · · · · · · · · ·
PERSONS WITH DISABILITIES			
AGENCY FOR PERSONS WITH DISABILITIES SPECIAL PROJECTS			1,083,312
			, ,
SPECIAL PURPOSE			1,000,000
PERSONS WITH DISABILITIES Total	0	0	2,083,312
REVENUE, DEPARTMENT OF			
SYSTEM FOR UNIFIED TAXATION (SUNTAX)	468,189	588,670	
FEDERAL SPENDING AUTHORITY FOR SECTION 1115 GRANTS			762,955
STATE DISBURSEMENT UNIT RECONCILIATION		255,034	495,066
DADE COUNTY DEMONSTRATION STAFF FOR ADDITIONAL	16,808		32,628
COURTROOM			· 
ADDITIONAL JUDICIAL POSITIONS	25,476		49,452
MEDIATION PILOT	85,000		165,000
PURCHASE OF THIRD PARTY BUSINESS DATABASE	528,479	221,251	
REPLACE SUNTAX NON RECURRING APPROPRIATION	1,308,097		

Issue	GENERAL	STATE TRUST	FEDERAL TRUST
	REVENUE	FUND	FUND
COMMUNICATIONS SERVICES TAX TASK FORCE FUNDING	600,000		
REVENUE, DEPARTMENT OF Total	3,238,049	1,064,955	1,505,101
STATE COURT SYSTEM			
APPELLATE COURT WORKLOAD	22,272		
COURT SUPPORT STAFF AND OPERATIONS	61,248		
ADDITIONAL HEARING OFFICERS AND SUPPORT POSITIONS		33,600	
INFORMATION SYSTEMS SERVICES WORKLOAD	8,400		
DCA CASE MANAGEMENT SYSTEM	750,000		
ALTERNATIVE DISPUTE RESOLUTION		145,330	
PLANT CITY COURTHOUSE	5,000,000		
SMALL COUNTY COURTHOUSE REPAIRS AND RENOVATIONS	5,500,000		
EQUIPMENT TRANSFER PURSUANT TO S. 29.008 F.S.	500,000		
APPELLATE COURT SECURITY ENHANCEMENTS	7,500		
JUDICIAL BRANCH-SECURITY/SAFETY OF FLORIDA'S SUPREME COURT	17,136		
JESSICA LUNSFORD ACT HB1877	2,520,500		
JUDGES AND SUPPORT-SB 2048	306,659		
MAINTENANCE AND REPAIR	4,404,202		
STATE COURT SYSTEM Total	19,097,917	178,930	0
OTATE GOOK! OTOTEM TOWN	10,007,017	110,000	
STATE, DEPT OF			
ELECTIONS PROGRAM	245,000		24,000,000
CULTURAL ENDOWMENT PROGRAM	480,000		_ :,000,000
CHALLENGE GRANT PROGRAM	280,776		
CULTURAL PROGRAM GRANTS	11,579,622		
LIBRARY COOPERATIVE GRANT PROGRAM	1,800,000		
COMMUNITY LIBRARIES IN CARING PROGRAM	200,000		
HISTORIC MUSEUM GRANTS	1,750,000		
HISTORIC PRESERVATION GRANTS	2,000,000		
GRANTS AND AIDS - FIXED CAPITAL OUTLAY	34,738,950	4,000,000	
SPECIAL PURPOSE	34,730,930	2,381,100	
	E2 074 240	6,381,100	24 000 000
STATE, DEPT OF Total	53,074,348	0,361,100	24,000,000
TRANSPORTATION, DEPT OF			
CRASH ATTENUATION VEHICLES FOR TOLL SYSTEMS		400,000	
MOTOR CARRIER SAFETY ASSISTANCE PROGRAM		490,000	4 402 212
	F7F 000 000		4,492,213
TRANSFER TO STATE TRANSPORTATION TRUST FUND FROM GENERAL REVENUE FOR GROWTH MANAGEMENT	575,000,000		
ENVIRONMENTAL PROJECTS		1,830,000	
SUPPLEMENTAL APPROPRIATIONS		1,141,750,000	
MAINTENANCE AND REPAIR		7,527,905	
TRANSPORTATION WORK PROGRAM			200 720 055
REALIGN DOT WORK PROGRAM CONSTRUCTION AND MATERIAL		1,940,835,502 1,735,227,119	298,729,855
TESTING - ADD			1,352,327,500
REALIGN DOT WORK PROGRAM PUBLIC TRANSPORTATION - ADD		706,119,117	55,710,199
REALIGN DOT WORK PROGRAM PLANNING AND ENVIRONMENT - ADD		32,811,485	17,759,845
TRANSPORTATION, DEPT OF Total	575,000,000	5,566,591,128	1,729,019,612
VETERANS' AFFAIRS, DEPT OF	10-01-		
STATE NURSING HOME REPLACEMENT EQUIPMENT - OPERATING CAPITAL OUTLAY (OCO) CATEGORY	125,815		
STATE VETERANS'NURSING HOME PROGRAM PURCHASE VANS EQUIPPED TO TRANSPORT HANDICAPPED RESIDENTS	57,400		
WEB DEVELOPMENT FOR VETERANS' OUTREACH	64,700		
· · ·			

Issue	GENERAL REVENUE	STATE TRUST FUND	FEDERAL TRUST FUND
VETERANS' NURSING HOME RESIDENT CARE SUPPORT STATIONS	109,500		
FLORIDA STATE WORLD WAR II MEMORIAL	50,000		
MAINTENANCE AND REPAIR		1,010,775	650,000
INCREASED CAPACITY	700,000		
VETERANS' AFFAIRS, DEPT OF Total	1,107,415	1,010,775	650,000

Grand Total	1,654,129,410	8,344,422,543	3.484.718.752

1:#	Tiala	General	Truck Fund	Tatal
Line #	Title  Aid to Local Governments - Grants and Aids - Instructional Materials	Revenue	Trust Fund 821,249	Total 821,24
19	Chipola College - Performing Arts Building 600 Replacement	3,500,000	021,249	3,500,00
19	Pasco-Hernando Community College- Clsrms/Labs/Sup Svcs - Wesley	496,548		496,54
19	Chapel Center partial (spc)	490,540	-	490,34
20	FAU - Center for Marine Science and Biology Planning (P)	2,000,000	-	2,000,0
20	FSU - Panama City Administrative Services Center (C, E)	2,525,000	-	2,525,0
20	Visual and Performing Arts Teaching Facility (P)	1,000,000	-	1,000,0
20	USF HMS Building Remodeling (P,C,E)	1,887,143	-	1,887,1
20	Archeology Institute Facility (P)	225,000	-	225,0
58 A	Accelerated Bachelors in Nursing Program at the University of Miami	500,000	-	500,0
62	Nova Southeastern University Nursing School	800,000	-	800,0
62 A	LECOM / Florida - Health Programs	325,111	-	325,1
86	Junior Achievement	500,000	-	500,0
86	Positive Leaders	300,000	-	300,0
86	Miami Museum of Science Youth Mentoring Program	100,000	-	100,0
87 A	LEP Student Reading Pilot Program	1,000,000	-	1,000,0
98	Florida School Boards Association Training	290,400	_	290,4
99	Bay High Magnet Programs	100.000	-	100,0
99	Putnam County - Crescent City Junior-Senior High Emergency Preparation	450,000	_	450,0
33	Program	430,000		430,0
99	Florida Aquarium Teacher Program	250,000	-	250,0
99	Prekindergarten Demonstration Pilot Project	850,000	-	850,0
99	Seminole High School Reading Initiative	250,000	-	250,0
99	Mathematics and Science Commission	230,000	-	230,0
99	Science Comes to Life at Metro Zoo	547,000	-	547,0
99	Embry-Riddle Engineering/Physics Career Launch	300,000	-	300,0
99	Project Child	500,000	-	500,0
99	Rio Grande Charter School	125,000	-	125,0
99	SeaTrek Distance Learning	275,000	-	275,0
99	WPPB-TV BECON Educational Programming	250.000	-	250,0
99	FCAT Recovery Program	400,000	-	400,0
99	Miami Beach After School Programs	100,000	-	100,0
99	Pre-K Digital Academy	50,000	_	50,0
99	Creating Opportunities that Result in Excellence (CORE)	200,000	_	200,
99	School Safety/Emergency Preparedness System	500,000	_	500,0
99	Monroe District Schools Special Academic Incentive Grant	1,000,000	_	1,000,
99	Youth Build Outreach	50,000	_	50,
99	Russell Reading Room	100,000		100,
117 A	SABER Nursing Program	300,000		300,
157	Amelia Park Telemedicine Demonstration Project	150,000		150,
169	Geriatric Falls	2,412,000	2,412,000	4,824,0
169	Geriatric Falls	2,412,000	2,000,000	2,000,0
		1 121 621		
169 169	Independent Estimate of Medicaid Expenditures  Uninsured Health Care Study	1,131,621	1,131,620 200,000	2,263,2
169	Jax-Care	101,929	200,000	101,9
190	Special Medicaid Payments - Miami-Dade County Hospitals	101,929	2,500,000	2,500,0
		-		
215	Program of All Industrie Care for Elderly (PACE) - Martin County	-	973,236	973,2
215	Program of All-Inclusive Care for Elderly (PACE) - Lee County	-	973,236	973,2
326	Ruth Cooper Center - Lee, Charlotte, Collier, Glades, Hendry	-	500,000	500,0
326	Community Crisis Response Team - Statewide	-	250,000	250,0
326	Crisis Stabilization and Support Services - Franklin, Gadsden, Jefferson, Leon, Madison, Taylor, Wakulla	-	500,000	500,0
326	Fellowship House Residential Program Improvement - Miami Dade	_	200,000	200,0
332	Mental Health Services for Indigent, Uninsurable Minority Children - Miami-		100,000	100,0
JJZ	Dade	-	100,000	100,0
351	Mothers and Infants - Brevard, Indian River, St. Lucie	100,000		100,0

1:#	Tido	General	Truck Fund	Total
378	Title Florida Association of Food Banks - Broward	Revenue 50,000	Trust Fund	<b>Total</b> 50,000
378	Interfaith Council for Community Improvement - Hillsborough	30,000	100,000	100,000
378	, ,	-	· · · · · · · · · · · · · · · · · · ·	•
	Hillsborough County Community Voicemail	2 000 000	150,000	150,000
400	South Florida Evaluation and Treatment Center Leave Pay-Out	2,000,000	-	2,000,000
426	Howard C. Forman Affordable Senior Residences (Broward)	206,101	-	206,101
426	South Florida Naturally Occurring Retirement Communities (NORC)  Demonstration Project (Dade, Broward, Palm Beach)	900,000	-	900,000
426	Older Adult Planning Project (Bay, Hillsborough, Lee)	-	600,000	600,000
428 A	Lifestyle Enrichment Center (Columbia)	50,000	-	50,000
428 A	Lauderdale Lakes Alzheimer Day Care (Broward)	250,000	-	250,000
428 A	Madison County Senior Services	-	25,000	25,000
477	Cervical Cancer Elimination Task Force (Statewide)	-	30,000	30,000
477	Enhancing Education Through Alachua Southwest Social Services - Alachua	150,000	-	150,000
477	Sickle Cell Disease Screening - Volusia	12,500	-	12,500
495	Polk County AIDS Initiative	350,000	-	350,000
525	Graduate Medical Education - Sun Coast Hospital - Dade	575,000	_	575,000
525	Iset Cell Transplantation - Broward	400,000	_	400,000
526 A	Pepin Heart Insitute University Community Hospital - Hillsborough	2,000,000	_	2,000,000
527 A	Tampa Health Center - Hillsborough	1,800,000		1,800,000
	Ţ	250,000		
527 A	Zellwood Health Center - Orange	· · · · · ·		250,000
527 A	Miami Children's Hospital Pediatric Brain Tumor Institute - Dade	500,000		500,000
527 A	Madison County Memorial Health Scan Renovation	-	25,000	25,000
527 A	Madison County Memorial Health Radiographic Room	-	25,000	25,000
547	Joe Dimaggio Children's Hospital Craniofacial Program - Broward	200,000	-	200,000
552	Pediatric Cardiovascular Program of North Florida - Baker	250,000	-	250,000
552	Pediatric Hematology, Children's Hospital of SW Florida Charlotte	50,000	-	50,000
558	Florida Poison Information Center Network - Statewide	400,000	-	400,000
569	Study of Nurse Staffing Models	250,000	-	250,000
582	Good Samaritan Clinic - Pasco	350,000	-	350,000
582	Beverly Press Center - Miami-Dade	200,000	-	200,000
595	University of Miami Brain and Spinal Cord Research and Development	926,000	-	926,000
595	University of Florida Brain and Spinal Cord Research and Development (Alachua)	500,000	-	500,000
784 A	Reentry Initiative Program	150,000	_	150,000
787	Pride and Jade Program	175,000		175,000
787	Treatment Services for Chronic Misdemeanor Offenders with Mental Illness and/or Substance Abuse	150,000	-	150,000
787	Village Jail Diversion Program	100,000	_	100,000
787	Alternatives to Incarceration (ATI)	100,000		100,000
827	Criminon Offender Training Program	500,000		500,000
	, , , , , , , , , , , , , , , , , , ,			
830	Cuban American Bar Association Pro Bono Project	100,000	-	100,000
833	Manatee Citizens Review Panel	131,681	-	131,681
1072	Village Inn for Boys	200,000	-	200,000
1072	Girls Advocacy Program	1,000,000	-	1,000,000
1074	Oversight for Psychiatric Testing Proviso	500,000	-	500,000
1076 A	Contracted Services	2,200,000	500,000	2,700,000
1076 R	Pinellas Marine Institute Panama Key Island Power Line Project	250,000	-	250,000
1124 A	Twin Oaks Intensive Short-Term Pilot	100,000	-	100,000
1128 B	Facility Renovations and Repairs - Eckerd Youth Alternatives	500,000	-	500,000
1146	Youth Advocate Programs, Inc	450,000	-	450,000
1146	Youth Crime Watch Of Florida	200,000	-	200,000
1146	City Police Athletic League Programs In Brevard County	210,000	_	210,000
1146	Program Smart	100,000	_	100,000
1 1-TU				
	African American Female Delinguency Program	100 000 •	_ 1	7 (1/1 / 1/1/1
1146 1146	African American Female Delinquency Program  Intergenerational Mentoring	100,000 25,000		100,000 25,000

		General		
Line #	Title	Revenue	Trust Fund	Total
1146	Aspira	75,000		75,000
1146	The Village Inn Home Services	100,000	-	100,000
1146	Youth Intervention And Diversion Program	260,000	-	260,000
1146	Big Brothers/Big Sisters Program-Statewide	100,000	-	100,000
1146	Peggy Mitchell Peterman Empowerment Center For Advanced Learning	100,000	-	100,000
1146	Florida Christian Social Service Project	200,000	-	200,000
1146	Helping Youth Promote Excellence	50,000	-	50,000
1146	Journalism Arts & Music Program	100,000	-	100,000
1146	Tutorial Educational Recreation Program	200,000	-	200,000
1146	From Black Boy To Black Man	34,000	-	34,000
1146	Regional Juvenile Crime Prevention Initiative	175,000	-	175,000
1146	Vocational/Entrepreneurial Training Program For Juvenile Offenders	150,000	-	150,000
1146	Pack Summer Camp	50,000	-	50,000
1146	Boys And Girls Club Of Bay County	200,000	-	200,000
1146	Reconnecting Youth	62,000	-	62,000
1146	Community Youth Center	100,000	-	100,000
1146	Dixie County District Four Community Center Program	100,000	-	100,000
1146	5000 Role Models Of Excellence Project Expansion	200,000	-	200,000
1146	Club FYT	75,000	-	75,000
1146	Where You At Youth Program	90,000	-	90,000
1146	After School Tutorial Program - City of Hallandale Beach	100,000	-	100,000
1146	Child Development Community Policing (CD-CP)	100,000	-	100,000
1146	Father Flanagan's Girls and Boys Town of Central Florida	100,000	_	100,000
1146	POPS Program	245,000	-	245,000
1146	Lowry Park Zoo Juvenile Program	250,000	_	250,000
1146	Youth Build Outreach	200,000	_	200,000
1146	Community Action Agency Youth Leadership Project	60,000	_	60,000
1150 A	Clearwater Youth Crisis and Family Counseling Center	250,000	_	250,000
1201	Miami Police International Training Center / Emergency Operations Center	250,000	<u> </u>	250,000
1201	Florida DARE Officers Association (Statewide)	75,000	<u> </u>	75,000
1201	Livescan Fingerprint Capture Machine	50,000		50,000
1201	Automated External Defibrillator in Law Enforcement Vehicles Grant	1,000,000		1,000,000
			-	
1201	Focused Community Oriented Policing Program (FCOPP)	50,000	-	50,000
1201	Ft. Lauderdale Airport Security	50,000	-	50,000
1201	Communications Tower Coral Gables	250,000	-	250,000
1201	One Stop Domestic Violence and Sexual Assault Center	25,000	-	25,000
1201	Law Enforcement Live Scan	100,000	-	100,000
1201	Miami Gardens Public Safety Initiative	75,000	-	75,000
1201	Training Tower and Burn Building	50,000	-	50,000
1201	Mobile Vehicle Repeater System	60,800	-	60,800
1201	Escambia Sheriff Firing Range	125,000	-	125,000
1201	Brevard County Traffic Enforcement Initiative	50,000	-	50,000
1284	Council on the Social Status of Black Men and Boys	150,000	-	150,000
1315	Acquisition of Motor Vehicles	-	522,000	522,000
1358 A	Fixed Capital Outlay - Road Improvements - Blackwater River State Forest	-	700,000	700,000
1365 A	Acquisition of Motor Vehicles	-	806,000	806,000
1384	Acquisition of Motor Vehicles	-	83,750	83,750
1391 A	Acquisition of Motor Vehicles	445,000	923,524	1,368,524
1419 A	Florida 4-H Training Institute	90,000	-	90,000
1419 B	Statewide Distance Education Network	525,000	-	525,000
1430 A	Fixed Capital Outlay - Repairs and Renovations - State Farmers' Market - DMS Mgd	500,000	-	500,000
1435	Acquisition of Motor Vehicles	-	94,167	94,167
1445	Acquisition of Motor Vehicles	14,580	50,000	64,580
1453	Acquisition of Motor Vehicles	-	94,166	94,166

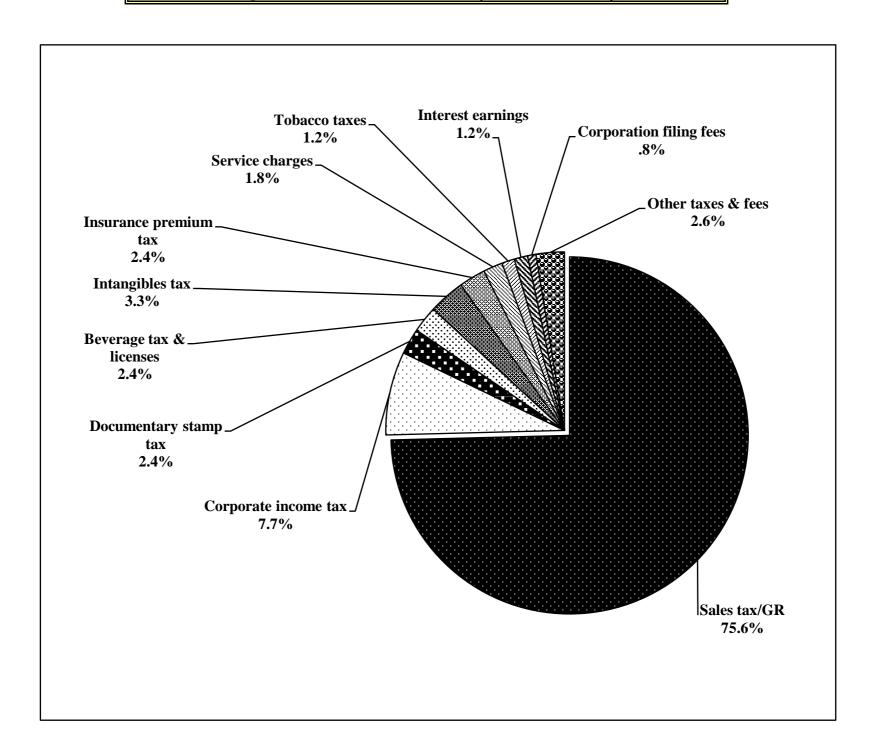
		General		
Line #	Title	Revenue	Trust Fund	Total
1453 A	Grants and Aids - Florida Pork Producers	300,000	300,000	600,000
1461	Acquisition of Motor Vehicles	-	247,167	247,167
1488	Village of Palmetto Bay Comp Master Plan	100,000	-	100,000
1488	City of Doral Transportation Master Plan	200,000	-	200,000
1508 A	Putnam County Storm Shelter Retrofit	500,000	-	500,000
1508 A	Graceville Emergency Power Supply	100,000	-	100,000
1508 A	Hurricane Disaster Plan Special Needs Shelter	179,400	-	179,400
1508 A	Johnson Family YMCA Gymnasium	500,000	-	500,000
1508 A	Escambia County Sheriff - Generators	-	210,000	210,000
1508 A	Starke Fire Dept. Garage/Storage	-	200,000	200,000
1508 A	Chamber of Commerce - ADA Facilities Upgrade - Brevard Co	-	25,000	25,000
1508 A	Emergency Operations Center in Brevard County	-	25,000	25,000
1508 A	Emergency Operations Center in Broward County	-	12,987	12,987
1508 A	Hurricane Relief for Primrose Center, Inc	-	409,692	409,692
1508 A	Windstorm Damage Mitigation Training & Demonstration Center	-	750,000	750,000
1508 A	Pasco Emergency Special Needs Shelter	-	565,000	565,000
1508 A	Hernando County Emergency Special Needs Shelter	-	543,218	543,218
1521 B	Grants and Aids - Local Emergency Management Needs	_	50.000	50,000
1526	Operating Capital Outlay	_	3,000,000	3,000,000
1544 A	Grants and Aids - Low Income Emergency Home Repair	-	500,000	500,000
1560 A	Civil Legal Assistance	5,000,000	-	5,000,000
1561 A	Center Hill Auditorium Restoration	-	60,000	60,000
1567 A	Department of Community Affairs - Intra-Agency Transfers	_	923,802	923,802
1598 A	Institute of Government at Florida State University	_	275,000	275,000
1701 A	Everglades Film/Museum of Science and Industry	_	500,000	500,000
1717 A	Beverly Beach and Wastewater System	_	500,000	500,000
1717 A	Boca Raton Intercoastal Waterway Force Main	_	500,000	500,000
1717 A	Canaveral Environmental Impacts of Desalination Effluents	_	250,000	250,000
1717 A	Clearwater - Oldsmar Reclaimed Water Interconnect	_	800,000	800,000
1717 A	Cocoa Beach Reclaimed Water Distribution Control Valves	_	100,000	100,000
1717 A	Coral Gables Stormwater System Major Restoration	_	425,000	425,000
1717 A	Heritage Hills Master Re-pump Station and Transmission Main to Spencer's Crossing and Spencer's Advanced Water Treatment Plan Expansion	-	1,000,000	1,000,000
1717 A	Homestead Pump Stations Generators		250,000	250,000
1717 A	Homestead Treatment Plant Generator		200,000	200,000
		-		500,000
1717 A	Lake Worth Reverse Osmosis Water Plant	-	500,000	
1717 A	Lantana Subaqueous Force Main Crossing	-	250,000	250,000
1717 A	Melbourne R.O. Concentrate Discharge	-	600,000	600,000
1717 A	Miramar Unidirectional Flushing Water System	-	200,000	200,000
1717 A	North Miami Emergency Generators	-	400,000	400,000
1717 A	Oldsmar Municipal Water Supply	-	500,000	500,000
1717 A	Ormond Beach Expansion of Reuse Program on South Peninsula	-	350,000	350,000
1717 A	Ponte Vedra Beach Vacuum Sewer System	-	1,035,000	1,035,000
1717 A	Riviera Beach Lift Station Improvements - Phase 1	-	400,000	400,000
1717 A	South Miami Stormwater Improvements	-	1,000,000	1,000,000
1717 A	St. Lucie South 26th Street Sanitary Collection System	-	750,000	750,000
1717 A	Tara Cay Channel Restoration	-	150,000	150,000
1717 A	Treasure Coast Regional Biosolids Management Facility	-	2,000,000	2,000,000
1717 A	United Ranches Water Supply	-	250,000	250,000
1717 A	Village of Key Biscayne Sanitary Sewer Project	-	1,000,000	1,000,000
1742	Cleanup of Viable Housing Sites	-	10,000,000	10,000,000
1751 A	Transfer to the Department of Community Affairs	-	3,000,000	3,000,000
1761	Statewide Recycling Coordinator Training	-	75,000	75,000
1761	Best Management Practices for Waste Tires	-	100,000	100,000
1761	Agricultural Film Collection Pilot Project	-	200,000	200,000

		General		
Line #	Title	Revenue	Trust Fund	Total
1778 A	Baker County Recreational Facility Expansion	-	200,000	200,000
1778 A	Boy Scout Hut Park - Delray Beach	-	200,000	200,000
1778 A	Camp Matecumbe Building Renovation	-	200,000	200,000
1778 A	Hialeah Gardens Water Park	-	175,000	175,000
1778 A	Hillsboro Canal Linear Trail - Deerfield Beach	-	50,000	50,000
1778 A	Lake Ida Park - Delray Beach	-	100,000	100,000
1778 A	Melbourne Military Memorial Park	-	200,000	200,000
1778 A	Miami Lakes Park Aquatic Center Enhancement	=	200,000	200,000
1778 A	Municipal Park Improvement - Doral	-	200,000	200,000
1778 A	Park Land Acquisition - City of Hialeah	-	200,000	200,000
1778 A	Seawall Repair, Bicentennial/Sportsman's Park - Lantana	-	50,000	50,000
1778 A	Southside School Revitalization - Broward	-	200,000	200,000
1778 A	Sweetwater Parks Department Improvements	-	25,000	25,000
1911 A	Law Enforcement Training Facility - Escambia	350,000	-	350,000
1917 A	Transfer Department of Agriculture - Alligator Marketing and Education	-	100,000	100,000
1951 A	Transfer to Institute of Food and Agricultural Sciences	500,000	-	500,000
1981 A	Fish and Wildlife Research Institute - Jacksonville	1,250,000	-	1,250,000
1990	Immokalee Regional Airport/Florida Tradeport Infrastructure Project	-	250,000	250,000
1992	SR 52 Advanced Right-of-Way Acquisition	-	10,635,000	10,635,000
1996	Florida East Coast Railway - Generators & Generator Vaults for Railroad Crossings	-	3,000,000	3,000,000
1996	Pedestrian Crossings at FEC Right-of-Way	-	500,000	500,000
2000	Preliminary Design and Environmental Study at I-95 and Oslo Road	-	1,000,000	1,000,000
2000	US 1 Interchange at CR 210	-	4,300,000	4,300,000
2000	SR 21 Widening Design - Clay County	-	1,000,000	1,000,000
2024	Modifications to SR 580 and SR 583 within the City of Temple Terrace	-	1,000,000	1,000,000
2024	US 301 from Sun City Blvd. To Gibson Dr Widen to 4 lanes	-	4,924,350	4,924,350
2024	SR 574 from Parsons Ave. to Kingsway Rd Widen to 4 lanes	-	822,000	822,000
2024	SR 574 from Queen Palm Dr. to Williams RdWiden bridge over I-75 to 6 lanes	-	807,000	807,000
2024	US 1/I-95 Interchange and Ormond Crossings Business Park	-	500,000	500,000
2025	Hoagland Boulevard Roadway Improvements - Osceola County	-	750,000	750,000
2025	Restoration of Periwinkle Corridor - Lee County	-	970,000	970,000
2025	Downtown Tarpon Springs Historic District Redevelopment - Pinellas County	-	3,788,000	3,788,000
2025	Advancement of the Tampa Riverwalk Project	-	200,000	200,000
2025	Palm Bay Parkway	-	4,100,000	4,100,000
2025	441 and West Orange Trail Overpass	-	1,500,000	1,500,000
2025	Crandon Blvd Improvement Project Phase III	-	2,800,000	2,800,000
2025	Improvements to Church St. and N. White Cedar Road	-	1,100,000	1,100,000
2025	State Road 40 Retrofit	-	425,650	425,650
2028	Traffic Safety Devices	-	10,000	10,000
2030	Lighthouse Point Bridge Replacement - Broward County	-	300,000	300,000
2030	Dunedin Causeway Bridges Repair - Pinellas County	-	818,000	818,000
2080	Suncoast Parkway and Lutz - Interchange	-	500,000	500,000
2084 A	Hospice Hurricane Relief	300,000	-	300,000
2084 A	Hurricane Damage: Grove Counseling Center, Inc	150,000	-	150,000
2084 A	Emergency Ops Center-Palm Beach County	250,000	-	250,000
2084 A	Building and road damage-Lake County	100,000	-	100,000
2084 A	City of Ocoee Lake Shore Drive Repairs	100,000	-	100,000
2121	Jobs for our Students Program	-	500,000	500,000
2121	Youth Summer Jobs Program	-	500,000	500,000
2162 F	Parental Workforce Development Childcare Services	166,400	-	166,400
2162 G	Home Instruction Program for Pre-School Youngsters (HIPPY) - Desoto County	-	150,000	150,000
2162 G	Home Instruction Program for Pre-School Youngsters (HIPPY) - Sarasota County	-	100,000	100,000

	_ine #	Title	General Revenue	Trust Fund	Total
ICF -		JCF - Center for Timeshare Excellence	Revenue -	50.000	50,000
-		Fransfer to Grants and Donations Trust Fund	_	500,000	500,000
		Paws On: The Animal Study Zone	95.000	-	95.000
		Baker County Community Youth Center	150,000	_	150,000
		Boys and Girls Club of Bay County	200.000	_	200,00
		Three Servicemen Statue	150,000	_	150,00
		Boynton Beach Boundless Playground Initiative	150,000	_	150,00
		Lauderdale Lakes Movie & Film Production Development	100,000	-	100,00
		Florida Sports Hall of Fame	500,000	<u>-</u>	500,00
		West Palm Beach City Commons	200,000	_	200,00
		Jniversity Area Community- N. 22nd Main Street- Hillsborough	-	3,500,000	3,500,00
		Platt Bridge - Hillsborough County	-	2,500,000	2,500,00
		Pinellas County Mobile Command and Communications Vehicle	500,000	-	500,00
		Workers' Compensation Judges	-	1,637,461	1,637,46
		Archaeology and Historical Facilities - DMS Mgd	300.000	-	300.00
		Cuban Club Rehabilitation Project	304,000	-	304,00
		Florida African American Heritage	250,000	-	250,00
		Myrtle Ave Landmark Jacksonville	122,000	-	122,00
•		Digitize University Museum Collections	500,000	-	500,00
-		Library Construction - Trinity, Pasco County	431,779	-	431,77
		auderdale Lakes Educational & Cultural Resource Center	150,000	-	150,00
unec	2978 A [	Dunedin Fine Arts and Cultural Center	240,000	-	240,00
ampa	2978 A 1	Fampa Bay Performing Arts Center	240,000	-	240,00
		Rhoda L. Martin Cultural Heritage Museum	200,000	-	200,00
		Bay of Pigs Museum	100,000	-	100,00
		Lauderhill Performing Arts Center	50,000	-	50,00
.egal	2989 J L	Legal Research Facility - Supreme Court - DMS Mgd	65,000	-	65,00
ade	3022 E	Dade County Courthouse Courtroom Restoration Project	75,000	-	75,00
etoe	Line Items V	/etoed in GAA	68,862,993	110,209,275	179,072,26
	Sections				
lorida	ection 8 F	Florida School for Deaf and Blind	500,000	-	500,00
lorida		Florida School for Deaf and Blind	500,0 69,362,9		

Chart 9
Projected FY 2005-2006 Recurring General Revenue Sources
(Dollars in Millions)

Revenue Source	Dollars	Percent
Sales tax/General Revenue (GR)	18,245.0	75.6%
Corporate income tax	1,846.7	7.7%
Documentary stamp tax	573.4	2.4%
Beverage tax & licenses	584.4	2.4%
Intangibles tax	802.0	3.3%
Insurance premium tax	588.5	2.4%
Service charges	428.3	1.8%
Tobacco taxes	282.0	1.2%
Interest earnings	298.5	1.2%
Corporation filing fees	186.4	0.8%
Other taxes & fees	624.2	2.6%
Less:Refunds	(329.1)	-1.4%
Total Recurring General Revenue *	24,130.3	100.0%



## GENERAL REVENUE AND WORKING CAPITAL FUNDS CONSENSUS REVENUE ESTIMATING CONFERENCE RETROSPECT

FY 2002-03 and FY 2003-04 (MILLIONS OF DOLLARS)

			01-Nov-2004
		NON-	TOTAL
	RECURRING	RECURRING	ALL
	FUNDS	FUNDS	FUNDS
FUNDS AVAILABLE 2002-03			
Balance forward from 01-02	-	984.2	984.2
Miscellaneous adjustments	-	(6.6)	(6.6)
Revenue collections	19,347.9	636.3	19,984.2
Transfers from trust funds	-	197.3	197.3
Midyear reversions	-	28.9	28.9
Cancellation of warrants	-	0.9	0.9
FCO reversions	- (4.0)	8.8	8.8
Federal funds interest earnings rebate	(1.8)	<u>-</u>	(1.8)
Total 2002-03 funds available	19,346.1	1,849.8	21,195.9
EXPENDITURES 2002-03			
Operations	11,225.0	277.1	11,502.1
Aid to Local Government	8,783.2	29.0	8,812.2
Fixed capital outlay	15.1	86.4	101.5
Fixed capital outlay/ALG	-	47.8	47.8
Emergency/disaster spending authority	-	30.0	30.0
Nonoperating disbursements	-	1.9	1.9
Transfer to Budget Stabilization Fund	-	18.0	18.0
Total 2002-03 expenditures	20,023.3	490.2	20,513.5
ENDING BALANCE	(677.2)	1,359.6	682.4
Budget Stabilization Fund	(- /	,	958.9
AVAILABLE RESERVES			1,641.3
FINIDA MANARI FIORMA			
FUNDS AVAILABLE 2003-04		200.4	000.4
Balance forward from 02-03	-	682.4	682.4
Miscellaneous adjustments	- 24 529 4	13.1 295.5	13.1
Revenue collections Transfers from trust funds	21,528.4	1,288.9	21,823.9 1,288.9
Midyear reversions	_	56.2	56.2
Cancellation of warrants	-	0.9	0.9
FCO reversions - Feb 1	_	13.9	13.9
FCO reversions - June 30	-	5.7	5.7
Federal funds interest earnings rebate	(0.9)	-	(0.9)
Total 2003-04 funds available	21,527.5	2,356.6	23,884.1
EXPENDITURES 2003-04			
Operations	10,903.9	271.3	11,175.2
Aid to Local Government	9,890.0	41.7	9,931.7
Fixed Capital Outlay	16.0	42.7	58.7
Fixed Capital Outlay/Aid to Local Government	-	23.6	23.6
Disaster/emergency disbursements	-	19.9	19.9
Nonoperating disbursements	207.5	2.8	210.3
Transfer to Budget Stabilization Fund	-	7.5	7.5
Total 2003-04 expenditures	21,017.4	409.5	21,426.9
ENDING BALANCE	510.1	1,947.1	2,457.2
Budget Stabilization Fund			966.4
AVAILABLE RESERVES			3,423.6

#### COMBINED GENERAL REVENUE AND WORKING CAPITAL FUNDS

Including results of 2005 regular Legislative session

#### FINANCIAL OUTLOOK STATEMENT

FY 2004-05 and FY 2005-06 (MILLIONS OF DOLLARS)

DATE: 29-Jun-2005 TIME: 12:53 PM

		NON	I TOTAL
	RECURRING	NON- RECURRING	TOTAL ALL
	FUNDS	FUNDS	FUNDS
FUNDS AVAILABLE 2004 OF	101100	1 01400	- 101100
FUNDS AVAILABLE 2004-05 Balance forward from 03-04		2 457 2	2 457 2
	- 24,107.3	2,457.2 564.1	2,457.2 24,671.4
Estimated revenues/April '05 Transfers from trust funds	24,107.3	465.3	465.3
Midyear reversions	_	71.5	71.5
FCO reversions	_	2.0	2.0
Citrus canker reversions (Sec. 24, 2004 GAA)	_	0.6	0.6
Cancellation of warrants	-	2.0	2.0
Repayment of bridge loans	_	45.0	45.0
Federal funds interest earnings rebate	(4.3)	-	(4.3)
Total 2004-05 funds available	24,103.0	3,607.7	27,710.7
Total 2004-03 fullus available	24,103.0	3,007.7	27,710.7
<b>EFFECTIVE APPROPRIATIONS 2004-05</b>			
Operations	10,713.2	1,014.0	11,727.2
Aid to Local Government	11,845.2	97.9	11,943.1
Fixed Capital Outlay	17.5	191.5	209.0
Fixed Capital Outlay/Aid to Local Government	-	136.9	136.9
Transfer to Budget Stabilization Fund	-	32.8	32.8
Reappropriations	-	4.6	4.6
Disaster/emergency disbursements	-	164.9	164.9 45.0
Disaster/emergency disbursements/bridge loans Disaster/emergency disbursements/loans ( C)	-	45.0 36.6	36.6
Supplemental appropriations/Special Session "/	5.4	369.9	375.3
Medicaid deficit/2005 GAA Section 26	-	132.2	132.2
Supplemental appropriations HB6001(2005)	_	0.2	0.2
Total 04-05 effective appropriations	22,581.3	2,226.5	24,807.8
* * *			
ENDING BALANCE/WORKING CAPITAL FUND	1,521.7	1,381.2	2,902.9
FUNDS AVAILABLE 2005-06		0.000.0	0.000.0
Balance forward from 04-05	- 25 000 5	2,902.9	2,902.9
Estimated revenues/April '05	25,099.5	521.6 25.5	25,621.1
Measures affecting revenue Measures affecting revenue/SB360	(219.2)	25.5	(193.7)
Repayment of loans/FEMA) ( C)	(750.0)	36.6	(750.0) 36.6
Repayment of loans (HB11A-2004A)	_	100.0	100.0
Unused appropriations	_	118.1	118.1
Unused appropriations/FEFP	_	75.7	75.7
Transfers from trust funds	_	17.2	17.2
Midyear reversions	_	28.2	28.2
FCO reversions	_	2.0	2.0
Cancellation of warrants	_	2.0	2.0
Federal funds interest earnings rebate	(4.3)	-	(4.3)
Total 2005-06 funds available	24,126.0	3,829.8	27,955.8
Total 2000-00 Iulius avallable	۷٠٠, ۱۷۵.۷	3,029.0	1 21,800.0

	RECURRING FUNDS	NON- RECURRING FUNDS	TOTAL ALL FUNDS
<b>EFFECTIVE APPROPRIATIONS 2005-06</b>			
General Appropriations Act/Sections 1-7	24,806.4	943.7	25,750.1
General Appropriations Act/vetoes	(10.8)	(58.6)	(69.4)
Failed contingency appropriations	(7.6)	(0.5)	(8.1)
Transfer to Budget Stabilization Fund	-	92.0	92.0
Special appropriations acts	35.7	17.3	53.0
Special appropriations acts.vetoed	(3.0)	-	(3.0)
Special appropriations acts/SB360	-	750.0	750.0
Total 05-06 effective appropriations (D)	24,820.7	1,743.9	26,564.6
ENDING BALANCE	(694.7)	2,085.9	1,391.2

#### **FOOTNOTES**

- (A) The FY 2004-05 balance in the Budget Stabilization Fund is \$999.2 million. The FY 2005-06 required balance is \$1091.2 million, requiring a transfer of \$92.0 million. In addition, a hurricane-related budget amendment (EOG #483) for FY 04-05 transferred \$11.0 million to the Casualty Insurance Risk Management TF.
- (B) This financial statement is based on current law as it is currently administered. It does not include the potential effect of any legal actions which might affect revenues or appropriations. The Attorney General periodically issues an update on any such litigation. In addition, it does not recognize any deficits in any spending programs unless specifically stated.
- (C) Hurricane related expenditures were made through budget amendments which anticipate repayment from FEMA funds.
- (D) The General Appropriations Act includes contingency appropriations which require further action by the Legislative Budget Commission through the budget amendment process before they can become effective. These contingent appropriations will be included as effective appropriations at the time any such budget amendments are adopted. (General Appropriations Act Sections 34, 35, 36, 41, and 42)

## FLORIDA TOBACCO SETTLEMENT TRUST FUND RETROSPECT

FY 2002-03 and FY 2003-04 (\$ MILLIONS)

25-Jan-2005

		NON-	
	RECURRING	RECURRING	TOTAL
FUNDS AVAILABLE 2002-03			
Balance forward from 2001-2002	_	55.7	55.7
Initial settlement actual payment	372.4	(56.2)	316.2
MFN amendment actual payment	-	208.3	208.3
Profit adjustment expected payment	11.0	11.0	22.0
Transfer to Lawton Chiles Endowment	-	(200.0)	(200.0)
Transfer from Lawton Chiles Endowment	39.8	11.4	51.2
Other nonoperating revenue	5.9	-	5.9
Midyear reversions		7.0	7.0
Total 2002-03 funds available	429.1	37.2	466.3
EXPENDITURES 2002-03			
Agency for Health Care Administration	138.1	-	138.1
Department of Children and Family Services	200.2	0.2	200.4
Department of Elder Affairs	24.7	-	24.7
Department of Health	44.4	37.5	81.9
Transfer to General Revenue (Sec 39, 2002 GAA)	-	10.2	10.2
Transfer to Biomedical Research TF (Sec. 215.5601, F.S.)	6.1		6.1
Total 2002-03 expenditures	413.5 =====	47.9 =====	461.4 =====
AVAILABLE RESERVES	15.6	(10.7)	4.9
FUNDS AVAILABLE 2003-04			
Balance forward from 2002-03	_	4.9	4.9
Initial settlement payment	364.0	-	364.0
Transfer from Lawton Chiles Endowment - Regular	37.5	-	37.5
Transfer from Lawton Chiles Endowment - Biomedical TF	3.6	-	3.6
Midyear reversions	-	3.7	3.7
Nonoperating revenue	-	0.1	0.1
Interest earnings	1.9	-	1.9
Total 2003-04 funds available	407.0	8.7	415.7
EXPENDITURES 2003-04			
Agency for Health Care Administration	160.1	-	160.1
Department of Children and Family Services	157.3	-	157.3
Department of Elder Affairs	24.8	-	24.8
Department of Health	52.4	-	52.4
Transfer to General Revenue (Sec 56, 2003 GAA)	-	10.2	10.2
Transfer to Biomedical Research TF (Sec. 215.5601, F.S.)	3.6		3.6
Total 2003-04 expenditures	398.2 =====	10.2 =====	408.4 =====
AVAILABLE RESERVES	8.8	(1.5)	7.3

#### **TOBACCO SETTLEMENT TRUST FUND**

Including results of the 2005 Legislative session

#### FINANCIAL OUTLOOK STATEMENT

FY2004-05 and FY 2005-06 (\$ MILLIONS)

DATE: 27-Jun-05 TIME: 03:57 PM

	RECURRING	NON- RECURRING	TOTAL
FUNDS AVAILABLE 2004-05			
Balance forward from 2003-04	-	7.3	7.3
Initial settlement payment	378.3	-	378.3
Profit adjustment estimate Transfer from Lawton Chiles Endowment	- 36.0	-	- 36.0
Reversion of unused funds from DACS (HB1879)	30.0	- 1.1	1.1
Midyear reversions	-	3.2	3.2
Interest earnings	1.0	-	1.0
Total 2004-05 funds available	415.3	11.6	426.9
EFFECTIVE APPROPRIATIONS 2004-05			
Agency for Health Care Administration	170.1	-	170.1
Department of Children and Family Services	164.1	-	164.1
Department of Elder Affairs	24.8	-	24.8
Department of Health	52.5 		52.5 
Total 2004-05 effective appropriations	411.5 =====	<u>-</u> =====	411.5 =====
AVAILABLE RESERVES	3.8	11.6	15.4
FUNDS AVAILABLE 2005-06			
Balance forward from 2004-05	-	15.4	15.4
Initial settlement estimate	377.1	-	377.1
Profit adjustment estimate	-	-	-
Transfer from Lawton Chiles Endowment	35.0	-	35.0
Interest earnings	1.0		1.0
Total 2005-06 funds available	413.1	15.4	428.5
EFFECTIVE APPROPRIATIONS 2005-06			
Agency for Health Care Administration	170.1	2.0	172.1
Agency for Health Care Administration/vetoes	<b>-</b>	(2.0)	(2.0)
Department of Children and Family Services	141.5	9.4	150.9
Department of Children and Family Services/vetoes Department of Elder Affairs	- 24.8	(1.8) 1.5	(1.8) 26.3
Department of Elder Affairs/vetoes	24.0	(0.6)	(0.6)
Department of Health	53.3	2.5	55.8
Department of Health/vetoes	-	(0.1)	(0.1)
Agency for Persons with Disabilities	22.6	- -	22.6
Total 2005-06 effective appropriations	412.3 =====	10.9	423.2 =====
AVAILABLE RESERVES	0.8	4.5	5.3

This financial outlook statement does not include the transfer from the Lawton Chiles Endowment Fund to the Biomedical Trust Fund under section 215.5601, Florida Statutes. The amount of this transfer for FY 2004-05 is estimated to be \$3.4 million, and for FY 2005-06 the projected amount of the transfer is \$3.3 million.

#### **EDUCATIONAL ENHANCEMENT (LOTTERY) TRUST FUND**

## CONSENSUS REVENUE ESTIMATING CONFERENCE RETROSPECT

FY 2002-03 and FY 2003-04 (\$ MILLIONS)

02-Nov-2004

PUNDS AVAILABLE 2002-03   72.1   72		RECURRING	NON- RECURRING	TOTAL
Balance forward from 2001-02   - 72.1   72.1   Miscellaneous adjustments   - (0.8)   (0.8)	FUNDS AVAILABLE 2002-03			
Miscellaneous adjustments		_	72 1	72.1
Revenues from ticket sales		_		
Transfer from Lottery Admin TF (#1981, 1999 GAA)         -         15.0         15.0           Unencumbered DOL balance from FY 2000-01         -         14.8         14.8           Other nonoperating receipts         -         0.4         0.4           Interest earnings         1.8         -         1.8           Total 02-03 funds available         968.1         101.5         1,069.6           EXPENDITURES FOR 2002-03         -         202.9         -         202.9           Bright Futures         202.9         -         202.9           Aid to Local Government         377.1         35.0         412.1           Classrooms First         180.0         -         180.0           Total 02-03 expenditures         852.9         94.8         947.7           ENDING BALANCE         115.2         6.7         121.9         121.9           Balance forward from 2002-03         -         12.9         121.9           Miscellaneous adjustments         -         0.2         0.2           Revenues from ticket sales         970.7         -         970.7           Midyear reversions         -         0.1         0.1           Transfer for Lottery Admin TF (#2560A, 2003 GAA)         -         2	•	066.3	(0.6)	
Unencumbered DOL balance from FY 2000-01         -         14.8         14.8           Other nonoperating receipts         -         0.4         0.4           Interest earnings         1.8         -         1.8           Total 02-03 funds available         968.1         101.5         1,069.6           EXPENDITURES FOR 2002-03         -         202.9         -         202.9           Aid to Local Government         377.1         35.0         412.1           Classrooms First         180.0         -         180.0           Total 02-03 expenditures         852.9         94.8         947.7           ENDING BALANCE         115.2         6.7         121.9           FUNDS AVAILABLE 2003-04         -         121.9         121.9           Miscellancous adjustments         -         2.3         2.3           Refunds         -         0.2         0.2           Revenues from ticket sales         970.7         -         970.7           Midyear reversions         -         0.1         0.1           Transfer for unclaimed prize (H43E)         -         30.1         30.1           Transfer form Lottery Admin TF (#2560A, 2003 GAA)         -         20.0         20.0		900.3	- 15 O	
Other nonoperating receipts         -         0.4 Interest earnings         1.8         -         1.8           Total 02-03 funds available         968.1         101.5         1,069.6           EXPENDITURES FOR 2002-03         Sexpenditions         92.9         59.8         152.7           Deparations         202.9         -         202.9           Aid to Local Government         377.1         35.0         412.1           Classrooms First         180.0         -         180.0           Total 02-03 expenditures         852.9         94.8         947.7           ENDING BALANCE         115.2         6.7         121.9           FUNDS AVAILABLE 2003-04         Sexpenditures         -         121.9         121.9           Balance forward from 2002-03         -         121.9         121.9           Miscellaneous adjustments         -         2.3         2.3           Refunds         -         0.2         0.2           Revenues from ticket sales         970.7         -         970.7           Midyear reversions         -         0.1         0.1           Transfer of unclaimed prize (H43E)         -         30.1         30.1           Transfer from Lottery Admin TF (#2560A, 2003 GAA		-		
Interest earnings		-		
Total 02-03 funds available   968.1   101.5   1,069.6	· · · · · · · · · · · · · · · · · · ·	-	0.4	• • •
EXPENDITURES FOR 2002-03   92.9   59.8   152.7   Bright Futures   202.9   - 202.9   Aid to Local Government   377.1   35.0   412.1   Classrooms First   180.0   5.0   412.1   Classrooms First   7.0   7	Interest earnings	1.8	<u>-</u>	1.8
Operations         92.9         59.8         152.7           Bright Futures         202.9         -         202.9           Aid to Local Government         377.1         35.0         412.1           Classrooms First         180.0         -         180.0           Total 02-03 expenditures         852.9         94.8         947.7           ENDING BALANCE         115.2         6.7         121.9           FUNDS AVAILABLE 2003-04           Balance forward from 2002-03         -         121.9         121.9           Miscellaneous adjustments         -         2.3         2.3           Refunds         -         0.2         0.2           Revenues from ticket sales         970.7         -         970.7           Midyear reversions         -         0.1         0.1           Transfer from Lottery Admin TF (#2560A, 2003 GAA)         -         30.1         30.1           Transfer from Lottery Admin TF (#2560A, 2003 GAA)         -         20.0         20.0           Unencumbered DOL balance from 02-03         -         33.9         33.9           Transfer from Lottery Capital Outlay & Debt Service TF         -         60.0         60.0           Interest earnings         - <td>Total 02-03 funds available</td> <td>968.1</td> <td>101.5</td> <td>1,069.6</td>	Total 02-03 funds available	968.1	101.5	1,069.6
Bright Futures         202.9         -         202.9           Aid to Local Government         377.1         35.0         412.1           Classrooms First         180.0         -         180.0           Total 02-03 expenditures         852.9         94.8         947.7           ENDING BALANCE         115.2         6.7         121.9           FUNDS AVAILABLE 2003-04           Balance forward from 2002-03         -         121.9         121.9           Miscellaneous adjustments         -         2.3         2.3           Refunds         -         0.2         0.2           Revenues from ticket sales         970.7         -         970.7           Midyear reversions         -         0.1         0.1           Transfer for unclaimed prize (H43E)         -         30.1         30.1           Transfer of unclaimed prize (H43E)         -         30.1         30.1           Transfer form Lottery Admin TF (#2560A, 2003 GAA)         -         20.0         20.0           Unencumbered DOL balance from 02-03         -         33.9         33.9           Transfer from Lottery Capital Outlay & Debt Service TF         -         60.0         60.0           Interest earnings <t< td=""><td>EXPENDITURES FOR 2002-03</td><td></td><td></td><td></td></t<>	EXPENDITURES FOR 2002-03			
Aid to Local Government       377.1       35.0       412.1         Classrooms First       180.0       -       180.0         Total 02-03 expenditures       852.9       94.8       947.7         ENDING BALANCE       115.2       6.7       121.9         FUNDS AVAILABLE 2003-04         Balance forward from 2002-03       -       121.9       121.9         Miscellaneous adjustments       -       0.2       0.2         Refunds       -       0.2       0.2         Revenues from ticket sales       970.7       -       970.7         Midyear reversions       -       0.1       0.1         Transfer of unclaimed prize (H43E)       -       30.1       30.1         Transfer from Lottery Admin TF (#2560A, 2003 GAA)       -       20.0       20.0         Unencumbered DOL balance from 02-03       -       33.9       33.9         Transfer from Lottery Capital Outlay & Debt Service TF       -       60.0       60.0         Interest earnings       -       1.8       1.8         BOR TF cash balance transfer to EETF       -       2.1       2.1         Total 2003-04 funds available       970.7       272.4       1,243.1         EXPENDITURES 2003-04	Operations	92.9	59.8	152.7
Classrooms First         180.0         -         180.0           Total 02-03 expenditures         852.9         94.8         947.7           ENDING BALANCE         115.2         6.7         121.9           FUNDS AVAILABLE 2003-04           Balance forward from 2002-03         -         121.9         121.9           Miscellaneous adjustments         -         2.3         2.3           Refunds         -         0.2         0.2           Revenues from ticket sales         970.7         -         970.7           Midyear reversions         -         0.1         0.1           Transfer of unclaimed prize (H43E)         -         30.1         30.1           Transfer from Lottery Admin TF (#2560A, 2003 GAA)         -         20.0         20.0           Unencumbered DOL balance from 02-03         -         33.9         33.9           Transfer from Lottery Capital Outlay & Debt Service TF         -         60.0         60.0           Interest earnings         -         1.8         1.8           BOR TF cash balance transfer to EETF         -         2.1         2.1           Total 2003-04 funds available         970.7         272.4         1,243.1           EXPENDITURES 2	Bright Futures	202.9	-	202.9
Total 02-03 expenditures		377.1	35.0	412.1
FUNDS AVAILABLE 2003-04         Balance forward from 2002-03         -         121.9         121.9           Miscellaneous adjustments         -         2.3         2.3           Refunds         -         0.2         0.2           Revenues from ticket sales         970.7         -         970.7           Midyear reversions         -         0.1         0.1           Transfer of unclaimed prize (H43E)         -         30.1         30.1           Transfer from Lottery Admin TF (#2560A, 2003 GAA)         -         20.0         20.0           Unencumbered DOL balance from 02-03         -         33.9         33.9           Transfer from Lottery Capital Outlay & Debt Service TF         -         60.0         60.0           Interest earnings         -         1.8         1.8           BOR TF cash balance transfer to EETF         -         2.1         2.1           Total 2003-04 funds available         970.7         272.4         1,243.1           EXPENDITURES 2003-04         EXPENDITURES 2003-04         266.2         122.2         388.4           State University System         92.0         72.0         164.0           Community Colleges         99.1         25.0         124.1           Bright Fu	Classrooms First	180.0	-	180.0
FUNDS AVAILABLE 2003-04           Balance forward from 2002-03         -         121.9         121.9           Miscellaneous adjustments         -         2.3         2.3           Refunds         -         0.2         0.2           Revenues from ticket sales         970.7         -         970.7           Midyear reversions         -         0.1         0.1           Transfer for uclaimed prize (H43E)         -         30.1         30.1           Transfer from Lottery Admin TF (#2560A, 2003 GAA)         -         20.0         20.0           Unencumbered DOL balance from 02-03         -         33.9         33.9           Transfer from Lottery Capital Outlay & Debt Service TF         -         60.0         60.0           Interest earnings         -         1.8         1.8           BOR TF cash balance transfer to EETF         -         2.1         2.1           Total 2003-04 funds available         970.7         272.4         1,243.1           EXPENDITURES 2003-04           Public Schools         266.2         122.2         388.4           State University System         92.0         72.0         164.0           Community Colleges         99.1         25.0	Total 02-03 expenditures	852.9	94.8	947.7
Balance forward from 2002-03       -       121.9       121.9         Miscellaneous adjustments       -       2.3       2.3         Refunds       -       0.2       0.2         Revenues from ticket sales       970.7       -       970.7         Midyear reversions       -       0.1       0.1         Transfer of unclaimed prize (H43E)       -       30.1       30.1         Transfer from Lottery Admin TF (#2560A, 2003 GAA)       -       20.0       20.0         Unencumbered DOL balance from 02-03       -       33.9       33.9         Transfer from Lottery Capital Outlay & Debt Service TF       -       60.0       60.0         Interest earnings       -       1.8       1.8         BOR TF cash balance transfer to EETF       -       2.1       2.1         Total 2003-04 funds available       970.7       272.4       1,243.1         EXPENDITURES 2003-04         Public Schools       266.2       122.2       388.4         State University System       92.0       72.0       164.0         Community Colleges       99.1       25.0       124.1         Bright Futures       233.2       2.0       235.2         Transfer to Lottery Capital O	ENDING BALANCE	115.2	6.7	121.9
Balance forward from 2002-03       -       121.9       121.9         Miscellaneous adjustments       -       2.3       2.3         Refunds       -       0.2       0.2         Revenues from ticket sales       970.7       -       970.7         Midyear reversions       -       0.1       0.1         Transfer of unclaimed prize (H43E)       -       30.1       30.1         Transfer from Lottery Admin TF (#2560A, 2003 GAA)       -       20.0       20.0         Unencumbered DOL balance from 02-03       -       33.9       33.9         Transfer from Lottery Capital Outlay & Debt Service TF       -       60.0       60.0         Interest earnings       -       1.8       1.8         BOR TF cash balance transfer to EETF       -       2.1       2.1         Total 2003-04 funds available       970.7       272.4       1,243.1         EXPENDITURES 2003-04         Public Schools       266.2       122.2       388.4         State University System       92.0       72.0       164.0         Community Colleges       99.1       25.0       124.1         Bright Futures       233.2       2.0       235.2         Transfer to Lottery Capital O				
Miscellaneous adjustments       -       2.3       2.3         Refunds       -       0.2       0.2         Revenues from ticket sales       970.7       -       970.7         Midyear reversions       -       0.1       0.1         Transfer of unclaimed prize (H43E)       -       30.1       30.1         Transfer from Lottery Admin TF (#2560A, 2003 GAA)       -       20.0       20.0         Unencumbered DOL balance from 02-03       -       33.9       33.9         Transfer from Lottery Capital Outlay & Debt Service TF       -       60.0       60.0         Interest earnings       -       1.8       1.8         BOR TF cash balance transfer to EETF       -       2.1       2.1         Total 2003-04 funds available       970.7       272.4       1,243.1         EXPENDITURES 2003-04         Public Schools       266.2       122.2       388.4         State University System       92.0       72.0       164.0         Community Colleges       99.1       25.0       124.1         Bright Futures       233.2       2.0       235.2         Transfer to Lottery Capital Outlay TF       187.5       -       187.5         Student Financial As			404.0	
Refunds       -       0.2       0.2         Revenues from ticket sales       970.7       -       970.7         Midyear reversions       -       0.1       0.1         Transfer of unclaimed prize (H43E)       -       30.1       30.1         Transfer from Lottery Admin TF (#2560A, 2003 GAA)       -       20.0       20.0         Unencumbered DOL balance from 02-03       -       33.9       33.9         Transfer from Lottery Capital Outlay & Debt Service TF       -       60.0       60.0         Interest earnings       -       1.8       1.8         BOR TF cash balance transfer to EETF       -       2.1       2.1         Total 2003-04 funds available       970.7       272.4       1,243.1         EXPENDITURES 2003-04         Public Schools       266.2       122.2       388.4         State University System       92.0       72.0       164.0         Community Colleges       99.1       25.0       124.1         Bright Futures       233.2       2.0       235.2         Transfer to Lottery Capital Outlay TF       187.5       -       187.5         Student Financial Assistance       2.4       18.0       20.4         School for th		-		
Revenues from ticket sales       970.7       -       970.7         Midyear reversions       -       0.1       0.1         Transfer of unclaimed prize (H43E)       -       30.1       30.1         Transfer from Lottery Admin TF (#2560A, 2003 GAA)       -       20.0       20.0         Unencumbered DOL balance from 02-03       -       33.9       33.9         Transfer from Lottery Capital Outlay & Debt Service TF       -       60.0       60.0         Interest earnings       -       1.8       1.8         BOR TF cash balance transfer to EETF       -       2.1       2.1         Total 2003-04 funds available       970.7       272.4       1,243.1         EXPENDITURES 2003-04       -       266.2       122.2       388.4         State University System       92.0       72.0       164.0         Community Colleges       99.1       25.0       124.1         Bright Futures       233.2       2.0       235.2         Transfer to Lottery Capital Outlay TF       187.5       -       187.5         Student Financial Assistance       2.4       18.0       20.4         School for the Deaf & Blind       0.1       -       0.1         Total 03-04 expenditures       <	•	-		
Midyear reversions       -       0.1       0.1         Transfer of unclaimed prize (H43E)       -       30.1       30.1         Transfer from Lottery Admin TF (#2560A, 2003 GAA)       -       20.0       20.0         Unencumbered DOL balance from 02-03       -       33.9       33.9         Transfer from Lottery Capital Outlay & Debt Service TF       -       60.0       60.0         Interest earnings       -       1.8       1.8         BOR TF cash balance transfer to EETF       -       2.1       2.1         Total 2003-04 funds available       970.7       272.4       1,243.1         EXPENDITURES 2003-04       Public Schools       266.2       122.2       388.4         State University System       92.0       72.0       164.0         Community Colleges       99.1       25.0       124.1         Bright Futures       233.2       2.0       235.2         Transfer to Lottery Capital Outlay TF       187.5       -       187.5         Student Financial Assistance       2.4       18.0       20.4         School for the Deaf & Blind       0.1       -       0.1         Total 03-04 expenditures       880.5       239.2       1,119.7		-	0.2	
Transfer of unclaimed prize (H43E)       -       30.1       30.1         Transfer from Lottery Admin TF (#2560A, 2003 GAA)       -       20.0       20.0         Unencumbered DOL balance from 02-03       -       33.9       33.9         Transfer from Lottery Capital Outlay & Debt Service TF       -       60.0       60.0         Interest earnings       -       1.8       1.8         BOR TF cash balance transfer to EETF       -       2.1       2.1         Total 2003-04 funds available       970.7       272.4       1,243.1         EXPENDITURES 2003-04       Value of the University System       92.0       72.0       164.0         Community Colleges       99.1       25.0       124.1         Bright Futures       233.2       2.0       235.2         Transfer to Lottery Capital Outlay TF       187.5       -       187.5         Student Financial Assistance       2.4       18.0       20.4         School for the Deaf & Blind       0.1       -       0.1         Total 03-04 expenditures       880.5       239.2       1,119.7		970.7	-	
Transfer from Lottery Admin TF (#2560A, 2003 GAA)       -       20.0       20.0         Unencumbered DOL balance from 02-03       -       33.9       33.9         Transfer from Lottery Capital Outlay & Debt Service TF       -       60.0       60.0         Interest earnings       -       1.8       1.8         BOR TF cash balance transfer to EETF       -       2.1       2.1         Total 2003-04 funds available       970.7       272.4       1,243.1         EXPENDITURES 2003-04       Value of the University System       266.2       122.2       388.4         State University System       92.0       72.0       164.0         Community Colleges       99.1       25.0       124.1         Bright Futures       233.2       2.0       235.2         Transfer to Lottery Capital Outlay TF       187.5       -       187.5         Student Financial Assistance       2.4       18.0       20.4         School for the Deaf & Blind       0.1       -       0.1         Total 03-04 expenditures       880.5       239.2       1,119.7	•	-		***
Unencumbered DOL balance from 02-03       -       33.9       33.9         Transfer from Lottery Capital Outlay & Debt Service TF       -       60.0       60.0         Interest earnings       -       1.8       1.8         BOR TF cash balance transfer to EETF       -       2.1       2.1         Total 2003-04 funds available       970.7       272.4       1,243.1         EXPENDITURES 2003-04       266.2       122.2       388.4         State University System       92.0       72.0       164.0         Community Colleges       99.1       25.0       124.1         Bright Futures       233.2       2.0       235.2         Transfer to Lottery Capital Outlay TF       187.5       -       187.5         Student Financial Assistance       2.4       18.0       20.4         School for the Deaf & Blind       0.1       -       0.1         Total 03-04 expenditures       880.5       239.2       1,119.7	· · · · · · · · · · · · · · · · · · · ·	-		
Transfer from Lottery Capital Outlay & Debt Service TF       -       60.0       60.0         Interest earnings       -       1.8       1.8         BOR TF cash balance transfer to EETF       -       2.1       2.1         Total 2003-04 funds available       970.7       272.4       1,243.1         EXPENDITURES 2003-04       Value of the University System       266.2       122.2       388.4         State University System       92.0       72.0       164.0         Community Colleges       99.1       25.0       124.1         Bright Futures       233.2       2.0       235.2         Transfer to Lottery Capital Outlay TF       187.5       -       187.5         Student Financial Assistance       2.4       18.0       20.4         School for the Deaf & Blind       0.1       -       0.1         Total 03-04 expenditures       880.5       239.2       1,119.7	· · · · · · · · · · · · · · · · · · ·	-		
Interest earnings		-		
BOR TF cash balance transfer to EETF       -       2.1       2.1         Total 2003-04 funds available       970.7       272.4       1,243.1         EXPENDITURES 2003-04       Value of the Deaf & Blind       266.2       122.2       388.4         Public Schools       266.2       122.2       388.4         State University System       92.0       72.0       164.0         Community Colleges       99.1       25.0       124.1         Bright Futures       233.2       2.0       235.2         Transfer to Lottery Capital Outlay TF       187.5       -       187.5         Student Financial Assistance       2.4       18.0       20.4         School for the Deaf & Blind       0.1       -       0.1         Total 03-04 expenditures       880.5       239.2       1,119.7		-	60.0	60.0
Total 2003-04 funds available       970.7       272.4       1,243.1         EXPENDITURES 2003-04         Public Schools       266.2       122.2       388.4         State University System       92.0       72.0       164.0         Community Colleges       99.1       25.0       124.1         Bright Futures       233.2       2.0       235.2         Transfer to Lottery Capital Outlay TF       187.5       -       187.5         Student Financial Assistance       2.4       18.0       20.4         School for the Deaf & Blind       0.1       -       0.1         Total 03-04 expenditures       880.5       239.2       1,119.7		-	1.8	1.8
EXPENDITURES 2003-04         Public Schools       266.2       122.2       388.4         State University System       92.0       72.0       164.0         Community Colleges       99.1       25.0       124.1         Bright Futures       233.2       2.0       235.2         Transfer to Lottery Capital Outlay TF       187.5       -       187.5         Student Financial Assistance       2.4       18.0       20.4         School for the Deaf & Blind       0.1       -       0.1         Total 03-04 expenditures       880.5       239.2       1,119.7	BOR TF cash balance transfer to EETF	-	2.1	2.1
Public Schools       266.2       122.2       388.4         State University System       92.0       72.0       164.0         Community Colleges       99.1       25.0       124.1         Bright Futures       233.2       2.0       235.2         Transfer to Lottery Capital Outlay TF       187.5       -       187.5         Student Financial Assistance       2.4       18.0       20.4         School for the Deaf & Blind       0.1       -       0.1         Total 03-04 expenditures       880.5       239.2       1,119.7	Total 2003-04 funds available	970.7	272.4	1,243.1
State University System       92.0       72.0       164.0         Community Colleges       99.1       25.0       124.1         Bright Futures       233.2       2.0       235.2         Transfer to Lottery Capital Outlay TF       187.5       -       187.5         Student Financial Assistance       2.4       18.0       20.4         School for the Deaf & Blind       0.1       -       0.1         Total 03-04 expenditures       880.5       239.2       1,119.7	EXPENDITURES 2003-04			
Community Colleges       99.1       25.0       124.1         Bright Futures       233.2       2.0       235.2         Transfer to Lottery Capital Outlay TF       187.5       -       187.5         Student Financial Assistance       2.4       18.0       20.4         School for the Deaf & Blind       0.1       -       0.1         Total 03-04 expenditures       880.5       239.2       1,119.7	Public Schools	266.2	122.2	388.4
Bright Futures       233.2       2.0       235.2         Transfer to Lottery Capital Outlay TF       187.5       -       187.5         Student Financial Assistance       2.4       18.0       20.4         School for the Deaf & Blind       0.1       -       0.1         Total 03-04 expenditures       880.5       239.2       1,119.7	State University System	92.0	72.0	164.0
Transfer to Lottery Capital Outlay TF       187.5       -       187.5         Student Financial Assistance       2.4       18.0       20.4         School for the Deaf & Blind       0.1       -       0.1         Total 03-04 expenditures       880.5       239.2       1,119.7	Community Colleges	99.1	25.0	124.1
Transfer to Lottery Capital Outlay TF       187.5       -       187.5         Student Financial Assistance       2.4       18.0       20.4         School for the Deaf & Blind       0.1       -       0.1         Total 03-04 expenditures       880.5       239.2       1,119.7	Bright Futures	233.2	2.0	235.2
Student Financial Assistance         2.4         18.0         20.4           School for the Deaf & Blind         0.1         -         0.1           Total 03-04 expenditures         880.5         239.2         1,119.7	•		-	
School for the Deaf & Blind       0.1       -       0.1         Total 03-04 expenditures       880.5       239.2       1,119.7		2.4	18.0	20.4
· — — — — — — — — — — — — — — — — — — —			-	
AVAILABLE RESERVES 90.2 33.2 123.4	Total 03-04 expenditures	880.5	239.2	1,119.7
	AVAILABLE RESERVES	90.2	33.2	123.4

#### **EDUCATIONAL ENHANCEMENT (LOTTERY) TRUST FUND**

Including results of the 2005 Legislative session

#### FINANCIAL OUTLOOK STATEMENT

FY 2004-05 and FY 2005-06 (\$ MILLIONS)

DATE: 27-Jun-05 TIME: 1:08 PM

	RECURRING	NON- RECURRING	TOTAL
FUNDS AVAILABLE 2004-05			
Balance forward from 2003-04	_	123.4	123.4
Revenues from ticket sales	1,031.2	-	1,031.2
Transfer from DOL Administrative TF (GAA #2602A)	-	38.3	38.3
Unencumbered DOL balance from 03-04	-	12.5	12.5
Interest earnings	1.5	-	1.5
Total 2004-05 funds available	1,032.7	174.2	1,206.9
EFFECTIVE APPROPRIATIONS 2004-05			
Public Schools	294.0	143.1	437.1
State University System	128.5	1.3	129.8
Community Colleges	95.2	3.7	98.9
State Board of Education	-	5.0	5.0
Bright Futures	268.1	-	268.1
Student Financial Assistance	2.5	18.0	20.5
Budget Amendment (EOG #330)	-	7.9	7.9
SMART Schools/Classrooms First	169.0	-	169.0
Class Size Reduction/Debt Service	43.9		43.9
Total 04-05 effective appropriations	1,001.2	179.0	1,180.2
AVAILABLE RESERVES	31.5	(4.8)	26.7
FUNDS AVAILABLE 2005 OC			
FUNDS AVAILABLE 2005-06 Balance forward from 2004-05		26.7	26.7
Revenues from ticket sales	1,098.9	20.7	1,098.9
Transfer from DOL Administrative TF (GAA #2622A)	1,090.9	60.0	60.0
Measures affecting revenue (H841)	41.3	(20.7)	20.6
Unused appropriations/debt service	-	25.3	25.3
Interest earnings	1.5	-	1.5
Total 2005-06 funds available	1,141.7	91.3	1,233.0
EFFECTIVE APPROPRIATIONS 2005-06			
Public Schools	271.9	68.1	340.0
Public Schools/vetoes (GAA #6A)	-	(0.8)	(0.8)
State University System	138.2	6.5	144.7
Community Colleges	99.8	7.0	106.8
Critical Jobs Initiative	-	4.7	4.7
Bright Futures	311.8	-	311.8
Student Financial Assistance	18.1	-	18.1
SMART Schools/Classrooms First	169.0	-	169.0
Class Size Reduction/Debt Service	43.9	-	43.9
Total 05-06 effective appropriations	1,052.7	85.5	1,138.2
AVAILABLE RESERVES	89.0	5.8	94.8

This financial outlook statement does not include the proceeds from the sale of "Classrooms First" and "Class Size Reduction" bonds, nor does it include the appropriations of the proceeds of the bond sales.

#### PRINCIPAL STATE SCHOOL TRUST FUND

## CONSENSUS REVENUE ESTIMATING CONFERENCE RETROSPECT

FY 2002-03 and 2003-04 (\$ MILLIONS)

4-Nov-04

		NON-	
	RECURRING	RECURRING	TOTAL
FUNDS AVAILABLE FOR 2002-03			
Cash & short term investments balance forward	_	31.0	31.0
Abandoned property receipts	80.2	-	80.2
Parimutuel escheated tickets	1.3	_	1.3
Other non-operating receipts	0.4	-	0.4
Interest earnings	1.6	-	1.6
Refunds	0.1	-	0.1
Total 02-03 funds available	83.6	31.0	114.6
EXPENDITURES FOR 2002-03			
Grants & Aids/FEFP	67.0	-	67.0
Grants & Aids/aid to local government	-	2.0	2.0
Grants & Aids/assistance to low performing schools	-	5.5	5.5
Grants & Aids/reading programs	-	12.7	12.7
Grants & Aids/Sharpen the Pencil	-	1.9	1.9
Special Categories	-	2.6	2.6
Assessment and Evaluation		5.0	5.0
Total 02-03 expenditures	67.0	29.7	96.7
	=====	=====	=====
AVAILABLE RESERVES	16.6	1.3	17.9
FUNDS AVAILABLE FOR 2003-04			
Cash & short term investments balance forward	-	17.9	17.9
Abandoned property receipts	76.2	75.9	152.1
Parimutuel escheated tickets	1.8	-	1.8
Other non-operating receipts	1.1	-	1.1
Interest earnings	0.6	-	0.6
Refunds	0.5	-	0.5
Total 03-04 funds available	80.2	93.8	174.0
EXPENDITURES FOR 2003-04			
Grants & Aids/FEFP	67.0	-	67.0
Grants & Aids/class size reduction	1.9	-	1.9
Grants & Aids/best teacher	-	25.0	25.0
Reading programs	-	25.0	25.0
Low performing schools	-	4.2	4.2
Education partnerships	-	5.5	5.5
Excellent Teaching Trust Fund	-	1.7	1.7
Instruction Enhancement	<del>-</del>	1.0	1.0
Total 03-04 expenditures	68.9	62.4	131.3
AVAILABLE DECEDVES	=====	=====	======
AVAILABLE RESERVES	11.3	31.4	42.7

#### PRINCIPAL STATE SCHOOL TRUST FUND

Including results of the 2005 Legislative session

#### FINANCIAL OUTLOOK STATEMENT

FY 2004-05 and FY 2005-06 (\$ MILLIONS)

27-Jun-05

	RECURRING	NON- RECURRING	TOTAL
FUNDS AVAILABLE 2004-05			
Cash & short term investments balance forward	-	42.7	42.7
Estimated transfers from Unclaimed Property TF	76.0	(23.1)	52.9
Parimutuel escheated tickets	1.5	-	1.5
Interest earnings	1.2	-	1.2
Total 04-05 funds available	78.7	19.6	98.3
EFFECTIVE APPROPRIATIONS 2004-05			
Grants & Aids/FEFP	72.2	-	72.2
Grants & Aids/class size reduction	18.7	-	18.7
Total 04-05 effective appropriations	90.9	- =====	90.9 =====
AVAILABLE RESERVES	(12.2)	19.6	7.4
FUNDS AVAILABLE 2005-06			
Cash & short term investments balance forward	-	7.4	7.4
Estimated transfers from Unclaimed Property TF	73.8	-	73.8
Reduced dormancy period (HB 1527)	-	15.0	15.0
Long-term investments	-	0.8	0.8
Parimutuel escheated tickets	1.5	-	1.5
Interest earnings	1.2	-	1.2
Total 05-06 funds available	76.5	23.2	99.7
EFFECTIVE APPROPRIATIONS 2005-06			
Grants & Aids/FEFP	72.2	-	72.2
Grants & Aids/class size reduction	4.3	-	4.3
Grants & Aids/excellent teaching	-	8.2	8.2
Total 05-06 effective appropriations	76.5 =====	8.2 =====	84.7 =====
AVAILABLE RESERVES	0.0	15.0	15.0

## IMPACT OF LEGISLATION AFFECTING REVENUES FOR THE 2005 LEGISLATIVE SESSION GENERAL REVENUE FUND (\$ MILLIONS)

#### 2005-06

		TOTAL -			RECURRING	G	NONRECURRING									
	Current	Session	Revised	Current	Session	Revised	Current	Session	Revised							
	Forecast	Legislation	Forecast	Forecast	Legislation	Forecast	Forecast	Legislation	Forecast							
Sales tax/GR	18,701.3	(59.3)	18,642.0	18,269.6	(24.6)	18,245.0	431.7	(34.7)	397.0							
Beverage tax & licenses	584.4	-	584.4	584.4	-	584.4	-	-	-							
Corporate income tax	1,846.7	(6.0)	1,840.7	1,856.1	(9.4)	1,846.7	(9.4)	3.4	(6.0)							
Documentary stamp tax	1,374.8	(759.4)	615.4	1,359.7	(786.3)	573.4	15.1	26.9	42.0							
Tobacco taxes	282.0	-	282.0	282.0	-	282.0	-	-	-							
Insurance premium tax	589.0	(0.5)	588.5	589.0	(0.5)	588.5	-	-	-							
Parimutuels tax Intangibles tax Estate tax	14.5 956.0 63.1	- (123.8) -	14.5 832.2 63.1	14.5 956.0 -	- (154.0) -	14.5 802.0 -	- - 63.1	- 30.2 -	30.2 63.1							
Interest earnings	298.5	-	298.5	298.5	-	298.5	-	-	-							
Driver's License Fees	70.6	-	70.6	70.6	-	70.6	-	-	-							
Medical-hospital fees	188.4	-	188.4	188.4	-	188.4	-	-	-							
Auto title & lien fees	33.1	-	33.1	33.1	-	33.1	-	-	-							
Severance tax	20.4	-	20.4	20.4	-	20.4	-	-	-							
Corporation Filing Fees	186.4	-	186.4	186.4	-	186.4	-	-	-							
Service charges Other taxes & fees	447.7 293.3	1.4 3.9	449.1 297.2	426.6 293.3	1.7 3.9	428.3 297.2	21.1 	(0.3)	20.8							
Total Revenue Less:Refunds	25,950.2 (329.1)	(943.7)	25,006.5 (329.1)	25,428.6 (329.1)	(969.2)	24,459.4 (329.1)	521.6 -	25.5 -	547.1 							
Net General Revenue	25,621.1	(943.7)	24,677.4	25,099.5	(969.2)	24,130.3	521.6	25.5	547.1							

#### Measures Affecting Revenue and Tax Administration - 2005 Regular Session Increase/(Decrease) in \$ Millions

28-Jun-2010

FINAL						FY05-06									FY	06-07			
					GR		Trust		Local		Total		GR		Trust		Local		Total
Chapter Law	BILL#	Issue	Tax	Cash	Recur.	Cash	Recur.	Cash	Recur.	Cash	Recur.	Cash	Recur.	Cash	Recur.	Cash	Recur.	Cash	Recur.
2005-72	H19	Service Fees / DUI	Motor Vehicle Licenses			*	0.1	*	0.4	*	0.5			0.1	0.1	0.2	0.4	0.3	0.5
2005-117	HB69	Redirect contraband seized from GR to Ins. Reg TF	Other taxes & fees			**	**			**	**			**	**			**	**
2005-271	H101	Sales tax holiday/clothing, books, school supplies	Sales and Use Tax	-31.2	0	-0.1	0	-6.6	0	-37.9	0								
2005-94	H105	Insurance sold to foreigners	Insurance Premium Tax	(*)	(*)					(*)	(*)	(*)	(*)					(*)	(*)
2005-288	H181	Jai Alai schedule; Quarter Horse Racing; Card room Transfer	Pari-mutuel Tax	0	0					0	0	0	0					0	0
2005-228	H205	Transportation of contraband and counterfeit cigarettes	Cigarette Taxes	**	**	**	**	**	**	**	**	**	**	**	**	**	**	**	**
2005-45	H395	Recreational Licenses & Permits/Military Personnel	Other taxes & fees					**	**	**	**					**	**	**	**
2005-194	H497	Red Lights / Trauma Centers	Other taxes & fees			7.5	15.1			7.5	15.1			15.1	15.1			15.1	15.1
			GR Service Charge	0.6	1.2					0.6	1.2	1.2	1.2					1.2	1.2
		Golf course amendment	Ad valorem					(**)	(**)	(**)	(**)					(**)	(**)	(**)	(**)
2005-195	H501	Communications equipment warranty insurance	Other Taxes and Fees			-0.1	-0.1			-0.1	-0.1			-0.1	-0.1			-0.1	-0.1
2005-155	H529	Cemetery regulation/fees, licenses, penalties ,etc.	Other taxes & fees			**	**			**	**			**	**			**	**
2005-197	H643	Agricultural Equipment, fully exempt	Sales & use tax	-6.9	-7.5	(*)	(*)	-1.4	-1.6	-8.3	-9.1	-7.9	-7.9	(*)	(*)	-1.7	-1.7	-9.6	-9.6
		Agricultural Equipment, generators	Sales & use tax	-1.6	-1.7	(*)	(*)	-0.3	-0.3	-1.9	-2	-1.8	-1.8	(*)	(*)	-0.3	-0.3	-2.1	-2.1
		Agricultural Equipment, diesel engines for irrigation	Sales & use tax	-0.8	-0.9	(*)	(*)	-0.2	-0.2	-1	-1.1	-0.9	-0.9	(*)	(*)	-0.2	-0.2	-1.1	-1.1
2005-83	H805	Solar Energy systems, exemption reenactment	Sales & use tax	-1	-1.1	(*)	(*)	-0.2	-0.2	-1.2	-1.3	-1.1	-1.1	(*)	(*)	-0.2	-0.2	-1.3	-1.3
2005-84	H841	Unclaimed prizes; variable prize payouts	Lottery			20.6	41.3			20.6	41.3			52.2	52.2			52.2	52.2
2005-200	_	Florida Litter Law	Other taxes & fees			*	*			*	*			*	*			*	*
2005-157		Working Waterfronts	Ad valorem					(**)	(**)	(**)	(**)					(**)	(**)	(**)	(**)
	12,00	Vessel Registration Fees	Other taxes & fees			(**)	(**)	**	**	0	0			(**)	(**)	**	**	0	
2005-158	H989	Saltwater products license fee	Other taxes & fees			( )	( )	-0.1	-0.1	-0.1	-0.1			,	( )	-0.1	-0.1	-0.1	-0.1
2005-205		Interlocal agreements for firefighters	Insurance premium tax	-0.3	-0.3			0.3	0.3	0	0	-0.3	-0.3			0.3	0.3	0.1	0
2005-206		Agricultural Fees (increases and new filing fee)	Other taxes & fees			0.2	0.3	5.0		0.2	0.3			0.3	0.3			0.3	0.3
2005-39		Child Support Fees	Other taxes & fees			-0.1	-0.1			-0.1	-0.1			-0.1	-0.1			-0.1	-0.1
2005-163		Disposition of Unclaimed Property	Other taxes & fees			15	0			15	0			7.5	0			7.5	0
2005-164	H1697	Trauma Funding \$1000/\$500 for Death or Serious Bodily	Other taxes & fees			2.9	0.9	1.2	1.2	4.1	2.1			0.5	0.9	1.2	1.2	1.7	2.1
			GR Service Charge	0.2	(*)					0.2	(*)	(*)	(*)						
2005-210	H1717	Valuation of leased citrus equipment at salvage value	Ad valorem	0.2	( )			(*)	(*)	(*)	(*)	( )	( )			(*)	(*)	(*)	(*)
2005-287		Extends EZ's & Municipal Public Service Tax to 12/31/2015	Sales & use tax	-2.1	-5.2	(*)	(*)	-0.5	-1.2	-2.6	-6.4	-5.2	-5.2	(*)	(*)	-1.2	-1.2	-6.4	-6.4
2002 207	111720		Municipal Public Service Tax	2.1	3.2	( )	( )	-0.8	-0.8	-0.3	-0.8	3.2	3.2	( )	( )	-0.8	-0.8	-0.8	-0.8
			Corporate income tax	-0.5	-1.4			0.0	0.0	-0.5	-1.4	-1.4	-1.4			0.0	0.0	-1.4	-1.4
2005-280	H1813	Salary credit retaliatory tax	Insurance premium tax	-0.2	-0.2					-0.2	-0.2	-0.2	-0.2					-0.2	-0.2
2002 200	111015	Space lab exemption	Ad valorem	0.2	0.2			-0.1	-0.1	-0.1	-0.1	0.2	0.2			-0.1	-0.1	-0.1	-0.1
		Affiliated groups, salary credit	Insurance premium tax	0	0			0.1	0.1	0.1	0.1	0	0			0.1	0.1	0.1	0.1
		Exemption for filings made in error	Documentary Stamp Tax	0	0	0	0			0	0	0	0	0	0			0	0
FAILED		Mutual Holding Companies, salary creditCONTINGENCY	Insurance premium tax	-2.4	0	U	Ü			-2.4	0	0	0	Ŭ	0			0	0
2005-92	H1889	Affects various trust funds (2)	Documentary stamp tax	0	0	0	0			0	0	0	0	0	0			0	0
2005-236		Article V/fees, distributions, etc.(1)	Other taxes & fees	3.9	3.9	0.4	0.4	-3.7	-3.7	0.6	0.6	3.9	3.9	0.5	0.5	-3.7	-3.7	0.7	0.7
2005-40		Hurricane preparedness Sales Tax Holiday	Sales & use tax	-7.9	0.0	(*)	0.4	-1.7	0	-9.6	0.0	3.7	3.7	0.5	0.5	3.7	3.7	0.7	0.7
2005-5		Update hazardous materials reporting date; increase fees	Other taxes & fees	1.7		*	*	1.7	0	*	*			*	*			*	*
2005-282		\$12 million cap Community Contribution Tax Credit	Sales & use tax	-7.5	-8.5	(*)	(*)	-0.9	-1.1	-8.4	-9.6	-8.5	-8.5	(*)	(*)	-1.1	-1.1	-9.6	-9.6
2003 202	5202	\$12 million cap Community Contribution Tax Credit	Corporate income tax	-2.1	-2.4	( )		0.7	1.1	-2.1	-2.4	-2.4		( )	( )	1.1	1.1	-2.4	-2.4
		Capital Investment Tax Credit	Corporate income tax	-2.1	-2.4					-2.1	-2.4	-2.4	-2.4					-2.4	-2.4
VETOED	S276	Wrecker company registration & wrecker operator	Other taxes & fees	0	-2.2	0.7	0.7			0.7	0.7	-2.2	-2.2	0.7	0.7			0.7	0.7
ALIOED	5270	Wiceker company registration & wiceker operator	GR Service Charge	0.1	0.1	0.7	0.7			0.7	0.7	0.1	Λ 1	0.7	0.7			0.7	0.7
2005-96	S300	Repeal s. 11 of Ch 2000-312	Various Taxes	**	**	**	**	**	**	**	**	**	**	**	**	**	**	**	**
2005-90		Documentary Stamp Tax distribution	Documentary Stamp Tax	-750	-750	750	750		90.00			-750	-750		750		• · · • ·		
2003-290	19300	Documentary Stamp Tax distribution	Documentary Stamp Tax	-730	-/30	750	/50			U	U	-730	-750	730	/50			U	U

Fiscal Analysis in Brief 1 FY 2005-2006

		<u>FINAL</u>					FY0	5-06								06-07			
	Tavaa		I.a.		GR		Trust		Local		Total		GR		Trust		Local	<del></del>	Total
2005-59	S400	Requires on-line procurement system fees be deposited to	Other taxes & fees			5.3	5.3			5.3	5.3			5.4	5.4			5.4	5.4
			GR Service Charge	0.4	0.4					0.4	0.4	0.4	0.4					0.4	0.4
2005-62	S410	Health care practitioners and certified nursing assistants -	Other taxes & fees			1.7	0.8	0	0	1.7	0.8			0.2	0.8			0.2	0.8
			GR Service Charge	0.1	0.1					0.1	0.1	*	0.1					*	0.1
2005-147		Building Safety - new fees and a TF approp	Other taxes & fees			0.1	(*)			0.1	(*)			(*)	(*)			(*)	(*)
2005-242	S470	Repeal the repealer - counties currently levying/indigent care	Sales & use tax					**	**	**	**					**	**	**	**
2005-243	S484	Home Health Agencies and Nurse RegistriesBiennial	Other taxes & fees			1.2	0			1.3	0			-1.2	0			-1.2	0
			GR Service Charge	0.1	0					0.1	0	-0.1	0					-0.1	0
2005-244	S486	Enterprise Zonesauthorizing Indian River, Lakeland, Sumter,	Sales and Use Tax	-0.1	-0.2	(*)	(*)	(*)	(*)	-0.1	-0.2	-0.2	-0.2	(*)	(*)	(*)	(*)	-0.2	-0.2
2005-42	S550	Disabled Vetsexemption to surviving spouses	Ad valorem					0	-1.1	0	-1.1					-1.1	-1.1	-1.1	-1.1
VETOED	S626	Portable Restroom Contracting	Other taxes & fees			*	*			*	*			*	*			*	*
2005-247	S670	Community College fee increase (3)	Other taxes & fees					**	**	**	**					**	**	**	**
2005-172	S720	Tax Collection Enforcement Diversion Program	Sales & use tax	(*)	0.7	0.6	1.5	0	0	0.6	2.2	0.4	0.7	1.2	1.5	0	0	1.6	2.2
2005-249	S1012	Reinstatement of voided license	Other taxes & fees			(*)	(*)			(*)	(*)			(*)	(*)			(*)	(*)
VETOED	S1180	Externship fees, Board of Medicine	Other taxes & fees			*	*			*	*			*	*			*	*
2005-268	S1194	Exception for hurricane repair (110% or less)	Ad valorem					-13.1	-13.1	-13.1	-13.1					-13.1	-13.1	-13.1	-13.1
2005-148	S1244	Natural and manufactured gas	Gross receipts tax			0.6	2.9			0.6	2.9			1.1	2.8			1.1	2.8
2005-178	S1300	Estimated tax; limitation on refunds	Corporate income tax	-3.4	-3.4					-3.4	-3.4	-3.4	-3.4					-3.4	-3.4
2005-132	S1322	Regulation of Communication	Other taxes & fees			**	**			**	**			**	**			**	**
2005-107	S1366	Securitization of storm-recovery rate adjustments / reserve	Other taxes & fees			-4.1	4.2			-4.1	4.2			-4.2	4.2			-4.2	4.2
2005-112	S1798	Piggyback	Corporate income tax	(**)	(**)					(**)	(**)	(**)	(**)					(**)	(**)
2005-257	S1912	Fingerprint fees for insurance agents, fees for licensure of	Other taxes & fees			0.4	0.6			0.4	0.6			0.6	0.6			0.6	0.6
2005-187	S2070	Tax on Substitute Communication Systems	Communication services tax	-0.2	-0.2	-0.1	-0.1	-0.1	-0.1	-0.4	-0.4	-0.2	-0.2	-0.1	-0.1	-0.1	-0.1	-0.4	-0.4
VETOED	S2236	Tuition Rates/State Universities	Other taxes & fees					**	**	**	**					**	**	**	**
VETOED	S2264	Students/Instructional Costs, Enhanced residency requirement	Other taxes & fees					0	**	0	**					0	**	0	**
2005-270	S2348	0.5 mill effective 1/1/06	Intangibles tax	-124	-154			0	-0.6	-124	-154.6	-156	-156			-0.6	-0.6	-157	-156.6
2005-70	S2600	GAA/Florida Forever new bond series	Documentary stamp tax	-3.5	-27.2	3.5	27.2			0	0	-27.2	-27.2	27.2	27.2			0	0
		GAA/Everglades Restoration new bond series	Documentary stamp tax	-5.9	-9.1	5.9	9.1			0	0	-9.1	-9.1	9.1	9.1			0	0
		GAA/Tuition	Other taxes & fees					57.3	57.3	57.3	57.3					57.3	57.3	57.3	57.3

<sup>(1)</sup> The totals shown are for changes which have a determinable impact. There are other indeterminable impacts associated with the bill. See the back up materials for details.

#### TOTAL SESSION TAX LAW CHANGES

	-184	-181.0														
TOTAL ALL MEASURES AFFECTING REVENUE	-946	-969.1	812.1	860.1	29.1	35	-104	-74	-972	-971.6	866	871.1	34.7	34.9 -	71.4	-65.6
LESS: VETOES AND FAILED CONTINGENCIES	-2.3	0.1	0.7	0.7	0	0	-1.6	0.8	0.1	0.1	0.7	0.7	0	0	0.8	0.8
NET MEASURES AFFECTING REVENUE	-944	-969 2	8114	859 4	29 1	35	-103	-74 8	-972	-971 7	865 3	870.4	34 7	34.9 -	72.2	-66 4

<sup>(2)</sup> Cash and recurring figures for 2007-08 are \$404.2 GR, -\$404.2 Trust, and for 2008-09 are \$455.0 GR, -\$455.0 Trust.

<sup>(3)</sup> If all community colleges were to charge the maximum fee allowed, the local impact would be \$22.6 million in 2005-06, and \$44.0 million in 2006-07.

## TRUTH IN BONDING STATEMENT IN SUPPORT OF THE 2005-06 GENERAL APPROPRIATIONS ACT

#### **Public Education Capital Outlay Bonds**

The State of Florida is proposing to issue \$616.3 million of debt or obligation for the purpose of educational facilities construction under the Public Education Capital Outlay program. The debt or obligation is expected to be repaid over a period of 30 years. At a forecasted interest rate of 5.375%, the total interest paid over the life of the bonds will be \$638.3 million.

#### Florida Forever Revenue Bonds

The State of Florida is proposing to issue \$300 million of debt or obligation for the purpose of preserving environmentally sensitive land and water areas through purchase and improvement. The debt or obligation is expected to be repaid over a period of 20 years. At a forecasted interest rate of 6.5%, the total interest paid over the life of the bonds will be \$244.5 million.

#### **Everglades Restoration Revenue Bonds**

The State of Florida is proposing to issue \$100 million of debt or obligation for the purpose of acquiring and restoring environmentally sensitive Everglades lands. The debt or obligation is expected to be repaid over a period of 20 years. At a forecasted interest rate of 6.5%, the total interest paid over the life of the bonds will be \$81.5 million.

#### **Turnpike Revenue Bonds**

The State of Florida is proposing to issue \$459.8 million of debt or obligation for Florida Turnpike construction projects. The debt or obligation is expected to be repaid over a period of 30 years. At a forecasted interest rate of 4.8%, the total interest paid over the life of the bonds will be \$417.2 million.

#### **Sunshine Skyway Bonds**

The State of Florida is proposing to issue \$103.3 million of debt or obligation for the purpose of funding transportation projects related to the Sunshine Skyway. The debt or obligation is expected to be repaid over a period of 30 years. At a forecasted interest rate of 5.2%, the total interest paid over the life of the bonds will be \$102.9 million.

#### **State Infrastructure Bank Transportation Bonds**

The State of Florida is proposing to issue \$129.1 million of debt or obligation for the purpose of funding transportation projects through the State Infrastructure Bank. The debt or obligation is expected to be repaid over a period of 30 years. At a forecasted interest rate of 5.2%, the total interest paid over the life of the bonds will be \$128.6 million.

#### **State University System Revenue Bonds**

The State of Florida is proposing to issue an amount of debt or obligation yet to be determined for the purpose of constructing university fixed capital outlay projects. These projects, authorized in Sections 21 and 22 of the General Appropriations Act for 2005-06, may be funded in whole or in part by the sale of bonds or other debt or obligation.

#### **Corrections Facilities**

The State of Florida is proposing to issue \$55.0 million of debt or obligation on behalf of the Correctional Privatization Commission for the purpose of constructing a corrections facility. The debt or obligation is expected to be repaid over a period of 20 years. At a forecasted interest rate of 5%, the total interest paid over the life of the bonds will be \$33.3 million.

#### SUMMARY OF OUTSTANDING STATE DEBT

As reported by the State Board of Administration in "Annual Debt Service Report (for the Fiscal Year Ended June 30, 2004)" state full faith and credit bonded indebtedness was \$18,644,895,000. For specific detail see page 8 of the report.

Fiscal Analysis in Brief 1 FY 2005-2006