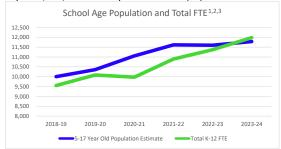
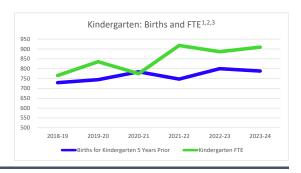
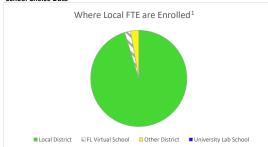
### Walton County Education Profile

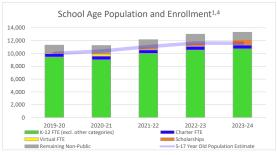
#### Population, Birth, and Full-Time Equivalent Enrollment (FTE) Data

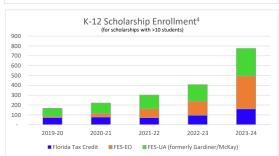


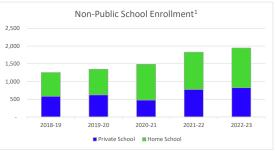


#### School Choice Data



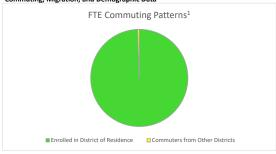


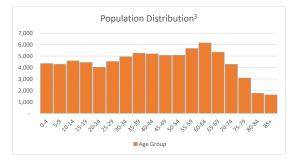




### Commuting, Migration, and Demographic Data

15 Year Low: 231 Units





## 

15 Year High: 2,648 Units

### Sources:

<sup>1</sup>Historical Enrollment Data: Department of Education

<sup>2</sup>Forecasted Enrollment Data: PreK-12 Education Estimating Conference

<sup>3</sup>Demographic Data: EDR (Population) and Department of Health (Births) <sup>4</sup>Scholarship Participation Data: Step Up for Students & AAA

SBuilding Permit Data: US Census Bureau

 ${\it Note: Florida\ Education\ Finance\ Program\ (FTE)\ is\ influenced\ by\ programmatic\ changes}$ 

Prepared by: Florida Legislature

Office of Economic and Demographic Research 111 W. Madison Street, Suite 574

Tallahassee, FL 32399-6588

(850) 487-1402 http://edr.state.fl.us



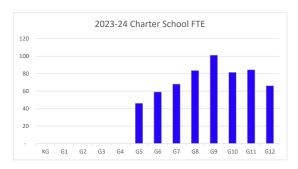
January 2024

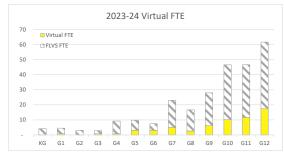
Page 1 of 2

### Walton County Education Profile

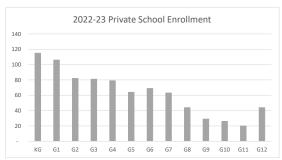








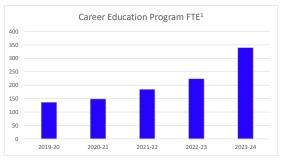


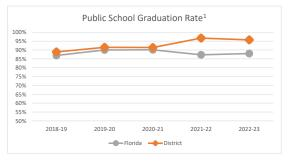


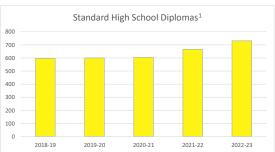
2023-24	Schools
Traditional	16
Elementary	7
Middle	3
High	4
Combo	2
Charter	2
Virtual	3
Private	15
Scholarship Participant	69%

# Public High School Data









Page 2 of 2