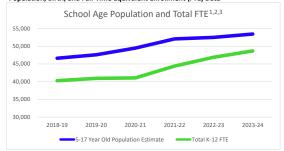
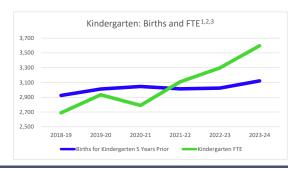
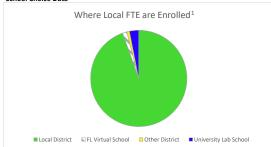
St. Lucie County **Education Profile**

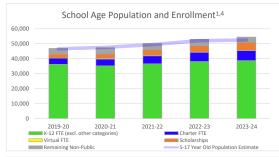
Population, Birth, and Full-Time Equivalent Enrollment (FTE) Data

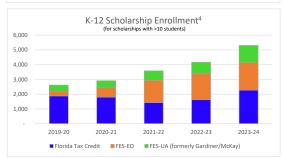


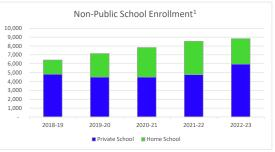


School Choice Data

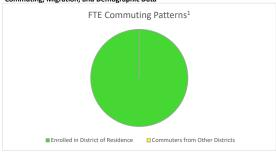


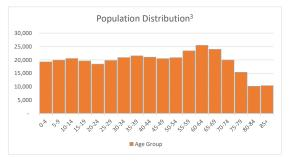




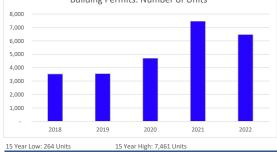


Commuting, Migration, and Demographic Data





Building Permits: Number of Units⁵



¹Historical Enrollment Data: Department of Education

²Forecasted Enrollment Data: PreK-12 Education Estimating Conference

³Demographic Data: EDR (Population) and Department of Health (Births) ⁴Scholarship Participation Data: Step Up for Students & AAA

⁵Building Permit Data: US Census Bureau

 ${\it Note: Florida\ Education\ Finance\ Program\ (FTE)\ is\ influenced\ by\ programmatic\ changes}$

Prepared by: Florida Legislature

Office of Economic and Demographic Research 111 W. Madison Street, Suite 574

Tallahassee, FL 32399-6588

(850) 487-1402 http://edr.state.fl.us

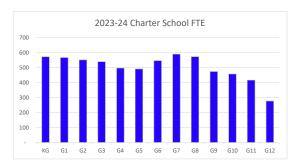


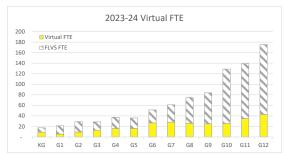
January 2024

St. Lucie County Education Profile

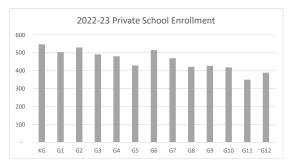












2023-24	Schools
Traditional	39
Elementary	17
Middle	4
High	9
Combo	9
Charter	7
Virtual	4
Private	52
Scholarship Participant	75%

Dual Enrollment FTE¹ 700 600 400 300

Public High School Data

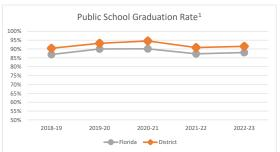
2019-20

2020-21

200

100

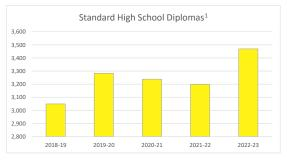




2021-22

2022-23

2023-24



Page 2 of 2