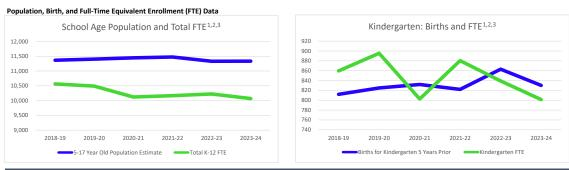
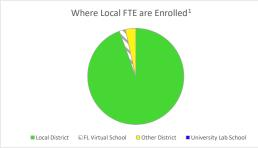
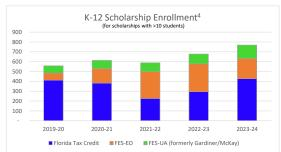
Putnam County Education Profile

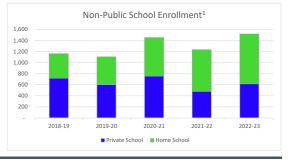




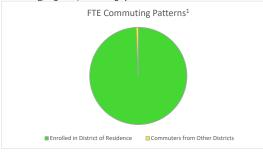


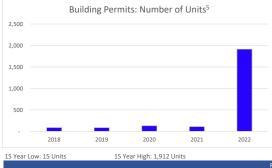


School Age Population and Enrollment^{1,4} 14.000 12,000 10,000 8.000 6,000 4,000 2,000 0 2019-20 2020-21 K-12 FTE (excl. other categories) Virtual FTE Remaining Non-Public 2021-22 2022-23 Charter FTE 2023-24 Scholarships 5-17 Year Old Population Estimate



Commuting, Migration, and Demographic Data





Population Distribution³ 7,000 6,000 5,000 4,000 3.000 2,000 1,000 15:19 0.A 2522 30.34 S 10.70 20.24 Age Group

Sources:

¹Historical Enrollment Data: Department of Education

²Forecasted Enrollment Data: PreK-12 Education Estimating Conference

³Demographic Data: EDR (Population) and Department of Health (Births)

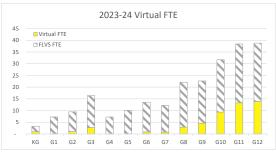
⁴Scholarship Participation Data: Step Up for Students & AAA ⁵Building Permit Data: US Census Bureau

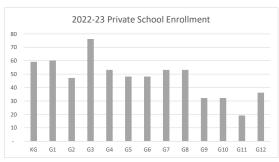
Note: Florida Education Finance Program (FTE) is influenced by programmatic changes

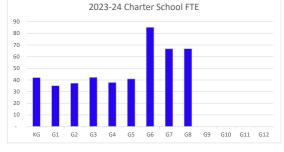
040 Prepared by: Florida Legislature Office of Economic and Demographic Research 111 W. Madison Street, Suite 574 Tallahassee, FL 32399-6588 (850) 487-1402 http://edr.state.fl.us January 2024

Putnam County Education Profile



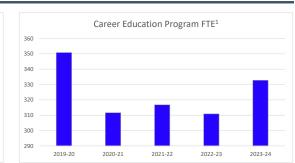


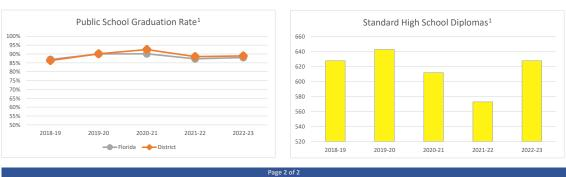






2023-24	Schools
Traditional	13
Elementary	8
Middle	0
High	4
Combo	1
Charter	2
Virtual	2
Private	8
Scholarship Participant	63%





Public High School Data

