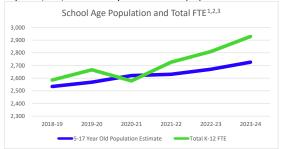
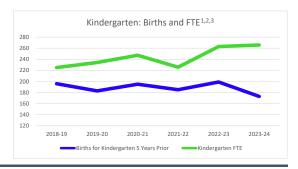
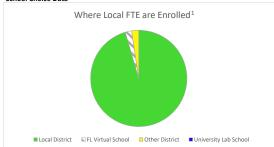
## **Gilchrist County Education Profile**

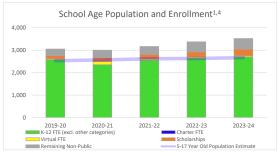
## Population, Birth, and Full-Time Equivalent Enrollment (FTE) Data

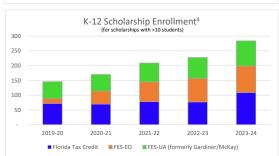


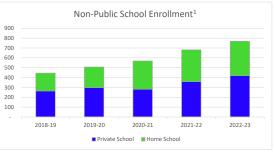


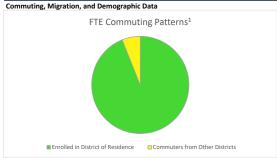
## School Choice Data

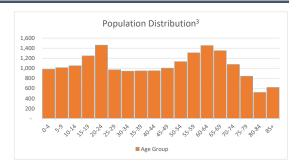












# Building Permits: Number of Units<sup>5</sup> 350 300 250 200 150 100 50 15 Year Low: 10 Units 15 Year High: 313 Units

<sup>1</sup>Historical Enrollment Data: Department of Education

<sup>2</sup>Forecasted Enrollment Data: PreK-12 Education Estimating Conference

<sup>3</sup>Demographic Data: EDR (Population) and Department of Health (Births)

<sup>4</sup>Scholarship Participation Data: Step Up for Students & AAA

<sup>5</sup>Building Permit Data: US Census Bureau

 ${\it Note: Florida\ Education\ Finance\ Program\ (FTE)\ is\ influenced\ by\ programmatic\ changes}$ 

Prepared by: Florida Legislature

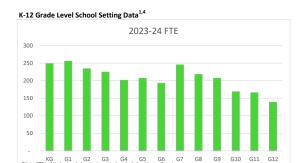
Office of Economic and Demographic Research 111 W. Madison Street, Suite 574 Tallahassee, FL 32399-6588

(850) 487-1402 http://edr.state.fl.us

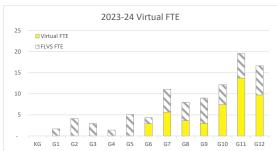


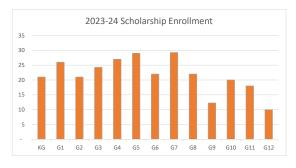
January 2024

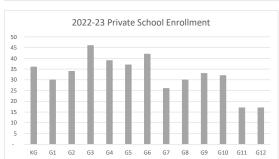
# Gilchrist County Education Profile











2023-24	Schools
Traditional	4
Elementary	2
Middle	0
High	2
Combo	0
Charter	0
Virtual	2
Private	4
Scholarship Participant	100%



