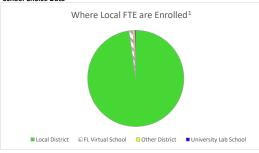
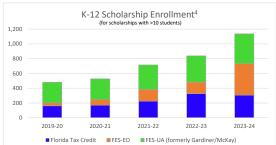
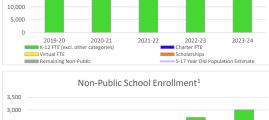
## **Bay County Education Profile**



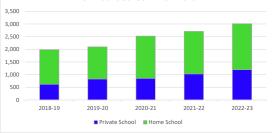
35.000 30,000 25,000 20.000 15,000



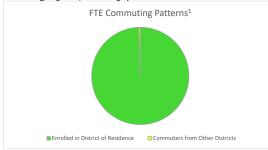


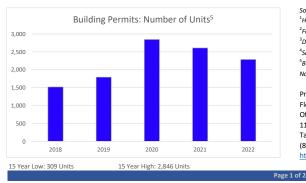


School Age Population and Enrollment<sup>1,4</sup>



Commuting, Migration, and Demographic Data





Population Distribution<sup>3</sup> 14,000 12,000 10,000 8,000 6.000 4,000 2,000 0-4 5 orthest with the and the set with the set of the set Age Group

Sources:

<sup>1</sup>Historical Enrollment Data: Department of Education

<sup>2</sup>Forecasted Enrollment Data: PreK-12 Education Estimating Conference

<sup>3</sup>Demographic Data: EDR (Population) and Department of Health (Births)

<sup>4</sup>Scholarship Participation Data: Step Up for Students & AAA <sup>5</sup>Building Permit Data: US Census Bureau

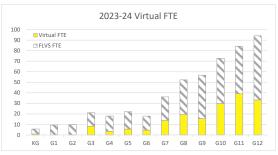
Note: Florida Education Finance Program (FTE) is influenced by programmatic changes

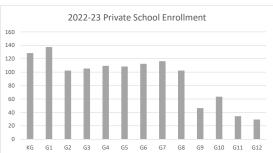
040 Prepared by: Florida Legislature Office of Economic and Demographic Research 111 W. Madison Street, Suite 574 Tallahassee, FL 32399-6588 (850) 487-1402 http://edr.state.fl.us January 2024

## **Bay County Education Profile**

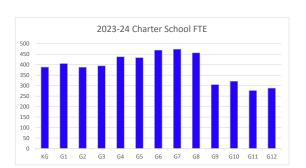














2023-24	Schools
Traditional	32
Elementary	18
Middle	3
High	5
Combo	6
Charter	12
Virtual	3
Private	17
Scholarship Participant	87%

