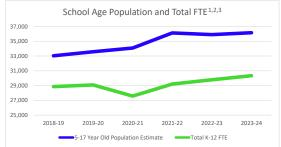
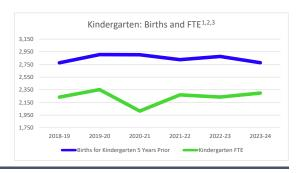
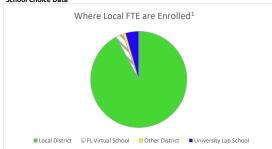
Alachua County Education Profile

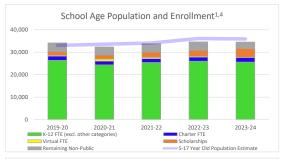
Population, Birth, and Full-Time Equivalent Enrollment (FTE) Data

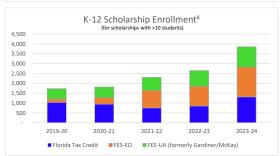


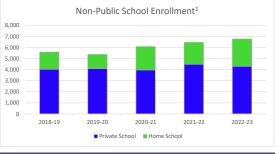


School Choice Data

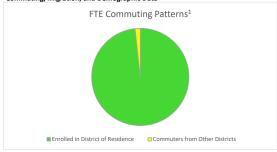


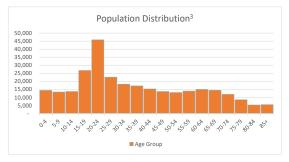






Commuting, Migration, and Demographic Data





Building Permits: Number of Units⁵



¹Historical Enrollment Data: Department of Education

²Forecasted Enrollment Data: PreK-12 Education Estimating Conference

³Demographic Data: EDR (Population) and Department of Health (Births)

⁴Scholarship Participation Data: Step Up for Students & AAA

⁵Building Permit Data: US Census Bureau

 ${\it Note: Florida\ Education\ Finance\ Program\ (FTE)\ is\ influenced\ by\ programmatic\ changes}$

Prepared by: Florida Legislature

Office of Economic and Demographic Research 111 W. Madison Street, Suite 574 Tallahassee, FL 32399-6588

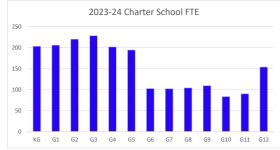
(850) 487-1402 http://edr.state.fl.us

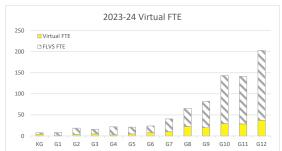


January 2024

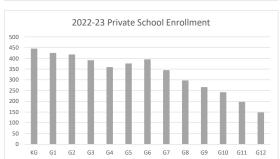
Alachua County Education Profile











2023-24	Schools
Traditional	39
Elementary	21
Middle	7
High	9
Combo	2
Charter	14
Virtual	2
Private	31
Scholarship Participant	87%

